

University Hospital: Specialty Pharmacy

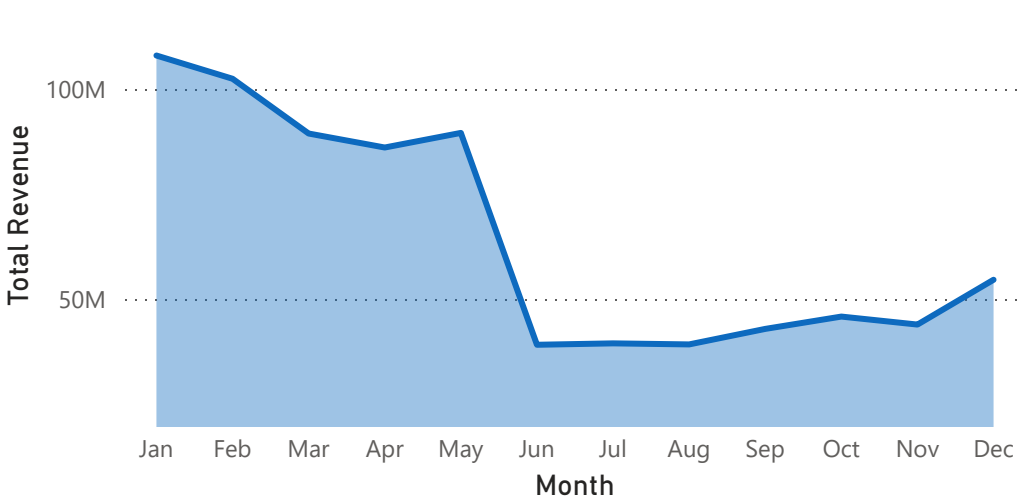
Total Revenue
780.33M

Total Cost
418.25M

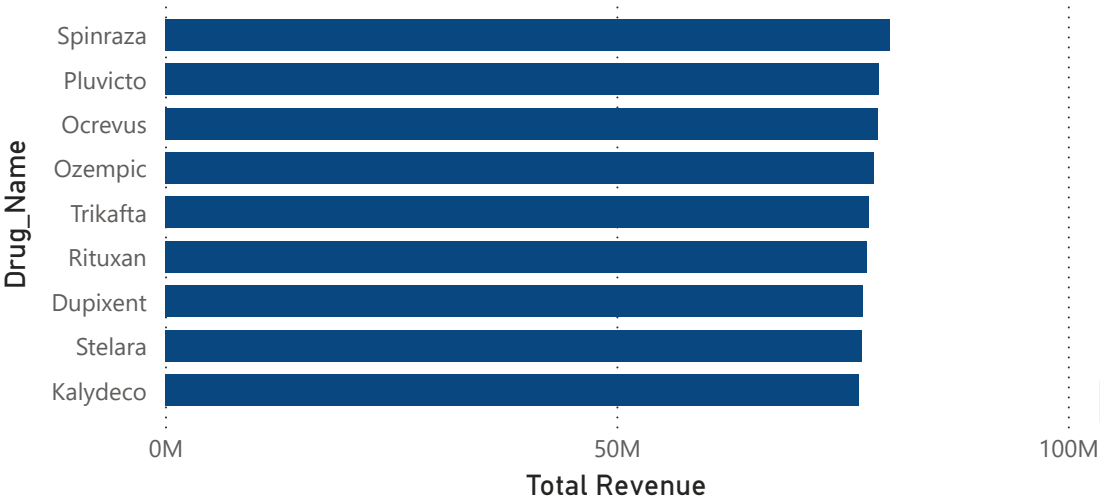
Profit Margin %
0.46

Total Patients
2M

Revenue over Time



Top 10 Drugs by Revenue




Date

All

Service Line

All

Revenue Share by Service Line



Prescriber Analysis

Prescriber_Name	Total Patients	Total Revenue	Profit Margin %
Dr. Parker Evans	11361	5,948,411.65	0.47
Dr. Taylor Chang	11135	5,862,358.38	0.48
Dr. Casey Iverson	10884	5,814,921.14	0.49
Dr. Jordan Garcia	10884	5,793,946.94	0.49
Dr. Jordan Lopez	11186	5,780,546.49	0.46
Dr. Avery Lopez	11120	5,763,419.15	0.46
Dr. Casey Hughes	11471	5,716,324.34	0.45
Dr. Taylor Diaz	10925	5,711,741.40	0.49
Dr. Morgan Garcia	10698	5,682,795.23	0.47
Dr. Morgan Lopez	11082	5,656,556.47	0.47
Dr. Taylor Foster	10448	5,626,140.05	0.49
Dr. Alex Nauven	9783	5,597,928.99	0.48
Total	1503907	780,331,277.16	0.46

Drug Name

All