

CITY-WISE SALES PERFORMANCE DASHBOARD

Total Sales

₹ 503.4

Total Profit

₹ 59.8556

Best Performing City

Arvada

Worst Performing City

Arvada


Filter by city

city

- ☐ Albuquerque
- ☐ Anaheim
- ☐ Antioch
- ☐ Apple Valley
- ☒ Arvada
- ☐ Auburn
- ☐ Aurora
- ☐ Avondale
- ☐ Bakersfield
- ☐ Bellevue
- ☐ Bellingham
- ☐ Billings
- ☐ Boise

Profit by city

city Arvada



Sales by city

city Arvada



Map and filled map visuals are disabled. To enable them, go to File > Options and settings > Options > Global > Security. [See details](#)


STATE-WISE SALES & PROFIT ANALYSIS DASHBOARD

Filter by State

- ☐ Arizona
- ☐ California
- ☐ Colorado
- ☐ Idaho
- ☐ Montana
- ☐ Nevada
- ☐ New Mexico
- ☐ Oregon
- ☐ Utah
- ☐ Washington

Sales, Profit & Quantity by State

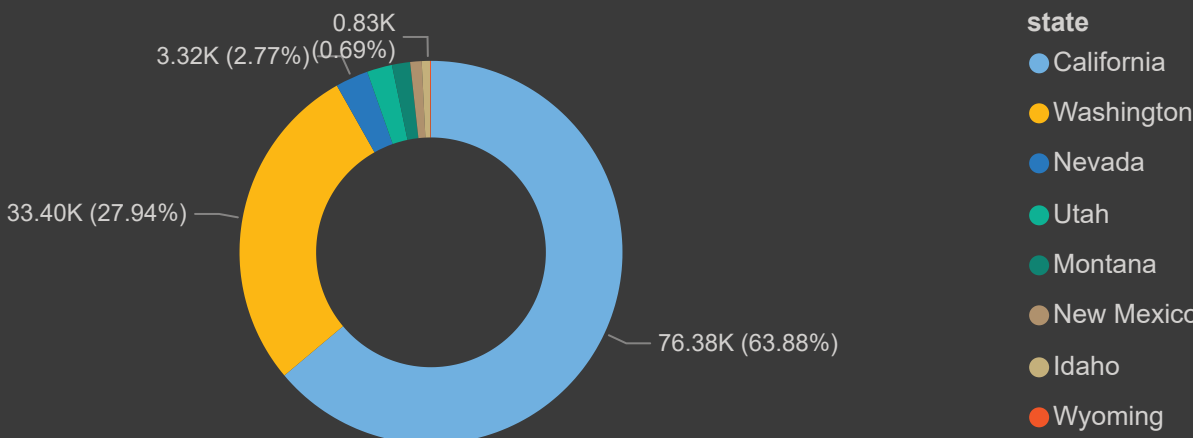
Sum of Profit Sum of Quantity Sum of Sales



Detailed State-wise Metrics

state	Sum of Profit	Sum of Quantity	Sum of Sales
Arizona	-3,427.92	862	35,282.00
California	76,381.39	7665	4,57,687.63
Colorado	-6,527.86	693	32,108.12
Idaho	826.72	64	4,382.49
Montana	1,833.33	56	5,589.35
Nevada	3,316.77	168	16,729.10
New Mexico	1,157.12	151	4,783.52
Oregon	-1,190.47	499	17,431.15
Utah	2,546.53	219	11,220.06
Washington	33,402.65	1883	1,38,641.27
Wyoming	100.20	4	1,603.14
Total	1,08,418.45	12264	7,25,457.82

Profit Share by state



ANNUAL SALES AND PROFIT ANALYSIS DASHBOARD

Total Sales

₹ 725.46K

Total Profit

₹ 108.42K

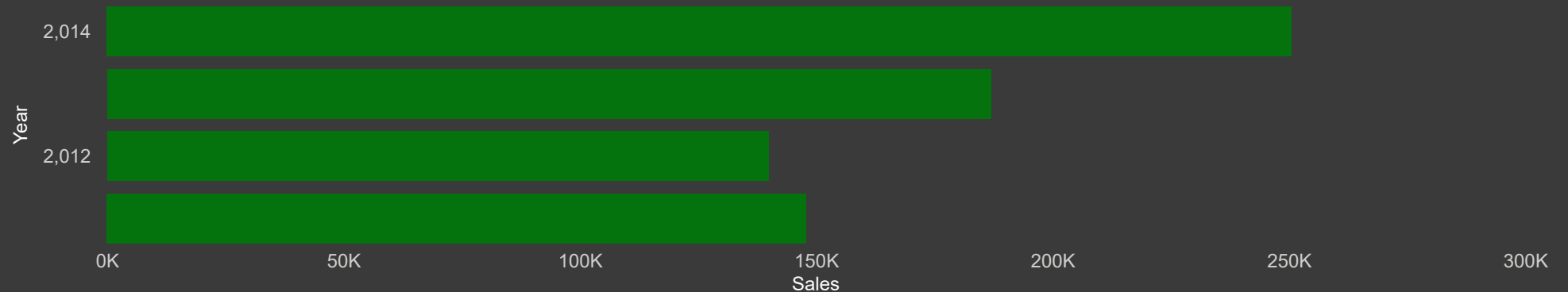
Total Quantity

12.26K

Year

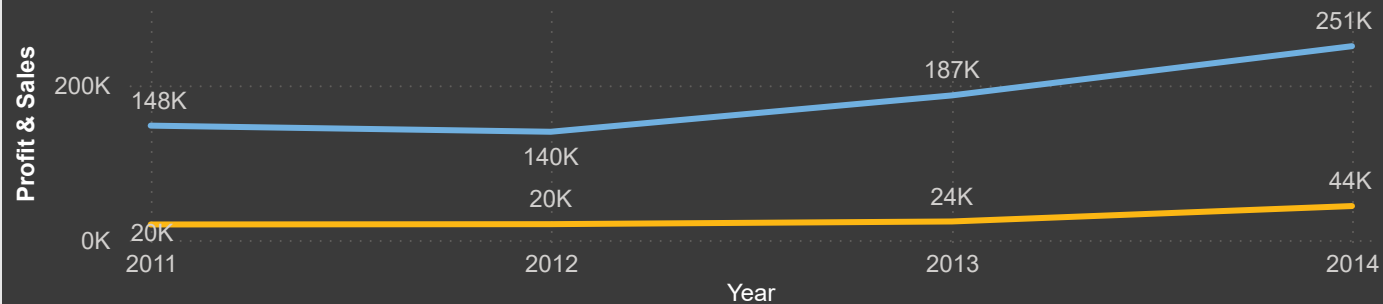
- ☐ 2011
- ☐ 2012
- ☐ 2013
- ☐ 2014

Sales by Year

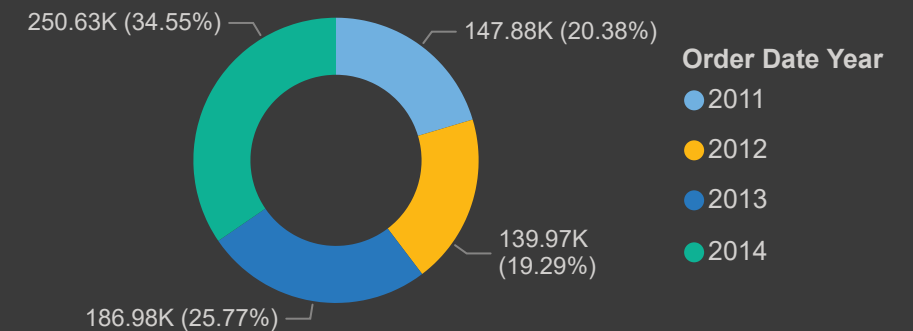


Sales and Profit by Year

● Sum of Sales ● Sum of Profit



Sales by Year



MONTHLY SALES OVERVIEW DASHBOARD



Total Sales

₹ 725.46K

Highest Monthly Sales

₹ 115.93K

Lowest Monthly Sales

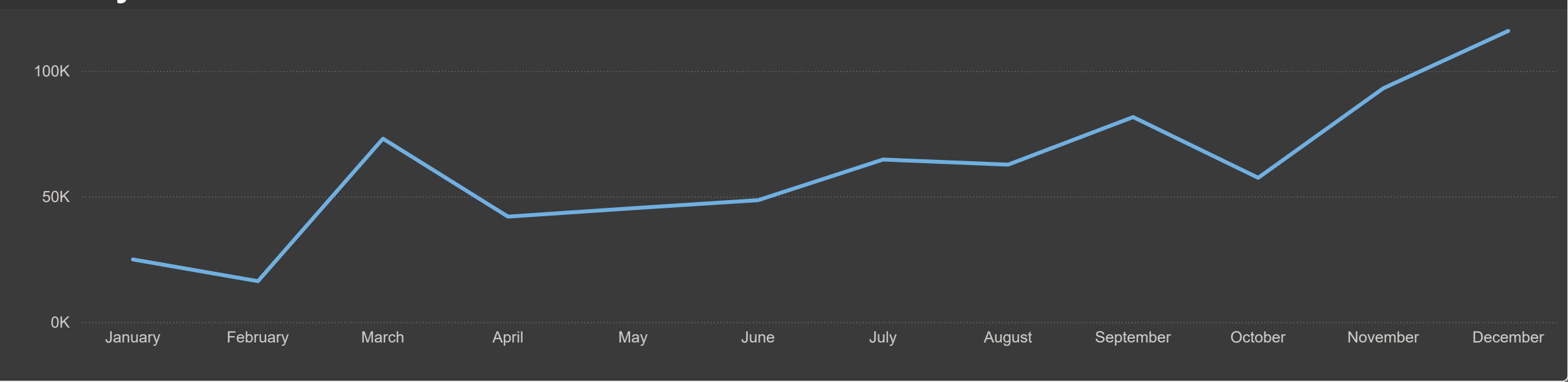
₹ 16.27K

Filter by Month



- ☐ April
- ☐ August
- ☐ December
- ☐ February
- ☐ January

Monthly Sales Trend



Customer Sales Performance dashboards

Total profit

108.42K

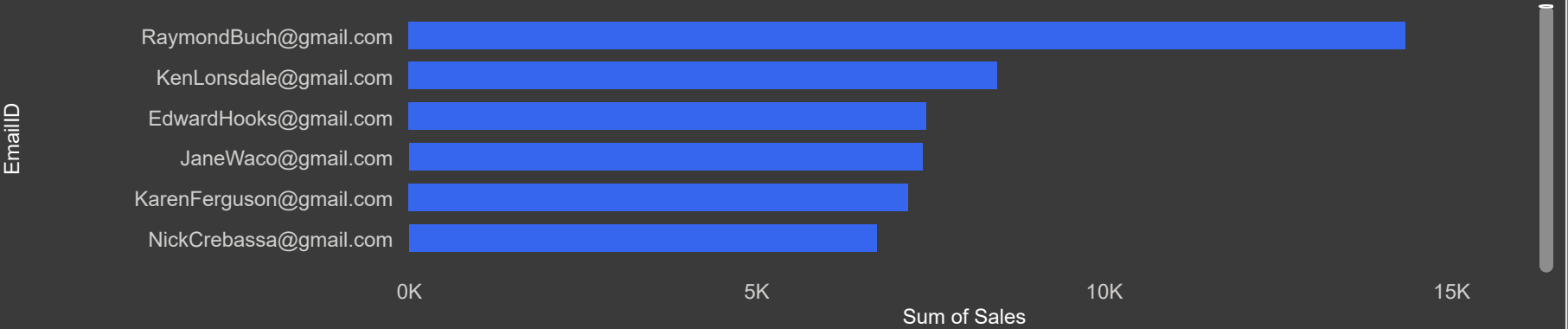
Total sales

725.46K

RaymondBuch@gmail.com
Top Customer

ThaisSissman@gmail.com
Lowest Customer

Sales by Email ID



EmailID

- ☐ AaronBergman@gmail.com
- ☐ AaronHawkins@gmail.com
- ☐ AaronSmayling@gmail.com
- ☐ AdamBellavance@gmail.com
- ☐ AdamHart@gmail.com
- ☐ AdamShillingsburg@gmail.com
- ☐ AdvicePorter@gmail.com

EmailID	Sum of Sales	Sum of Profit
RaymondBuch@gmail.com	14,345.28	6,807.09
KenLonsdale@gmail.com	8,472.39	426.61
EdwardHooks@gmail.com	7,447.77	589.75
JaneWaco@gmail.com	7,391.53	2,073.28
KarenFerguson@gmail.com	7,182.77	878.44
NickCrebassa@gmail.com	6,734.23	706.57
ClayLudtke@gmail.com	6,069.64	890.34
YanaSorensen@gmail.com	5,754.17	1,551.59
NoraPreis@gmail.com	5,564.60	367.71
Total	7,25,457.82	1,08,418.45

Sales and Profit by EmailID



SALES & OPERATIONS KPI DASHBOARD

TOTAL PROFIT



₹ 108.42K

TOTAL QUANTITY SOLD



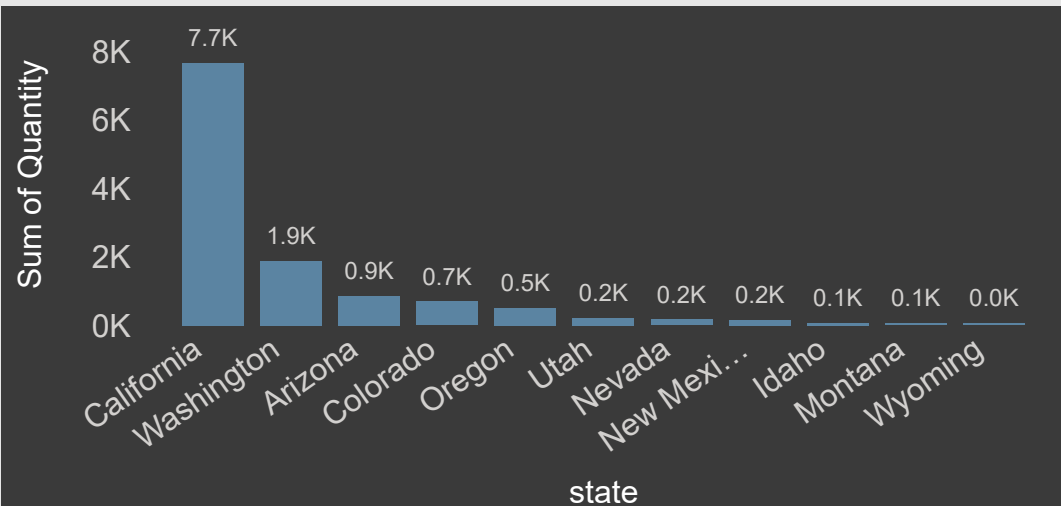
12.26K

TOTAL SALES



₹ 725.46K

QUANTITY BY STATE



AVG SHIP TIME (DAYS)



3.93