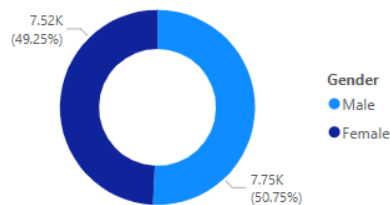
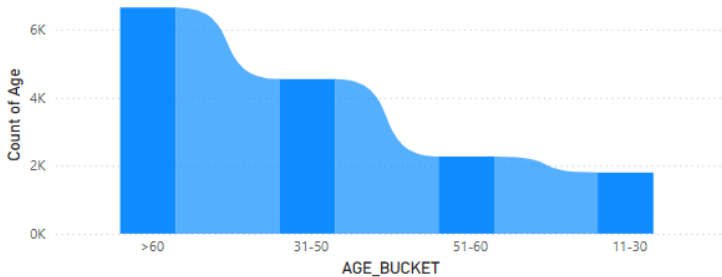


CUSTOMER ANALYSIS

Count of Gender by Gender



Count of Age by AGE_BUCKET



Country and Country

Country Australia Canada France Germany Italy Netherlands United Kingdom United States



SALES ANALYSIS

Total Quantity

198K

Customer Count

12K

Order Date

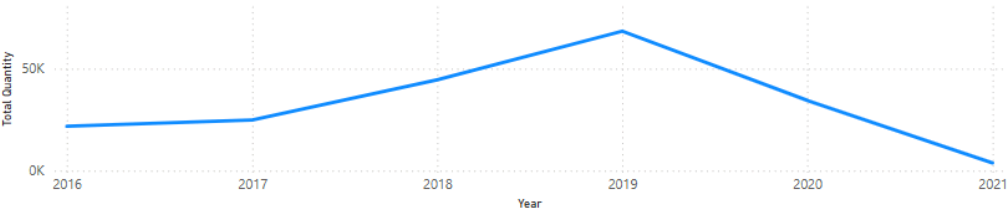
1641

Avg Quantity per Order

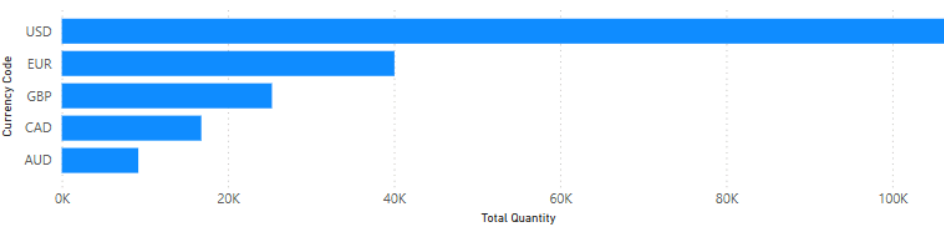
8

ProductKey	Total Quantity	Order Count
1	65	23
2	77	22
3	80	27
4	74	26
5	49	17
6	58	21
7	101	27
8	55	23
9	59	20
10	108	34
11	67	26
12	46	18
13	71	21
14	60	24
15	101	25
16	43	21
17	68	19
18	108	32
19	52	19
Total	197757	1641

Total Quantity by Year

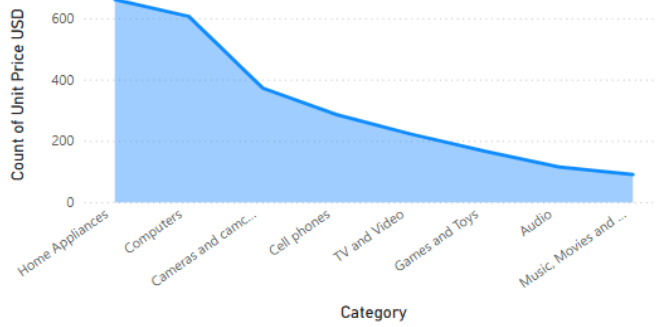


Total Quantity by Currency Code

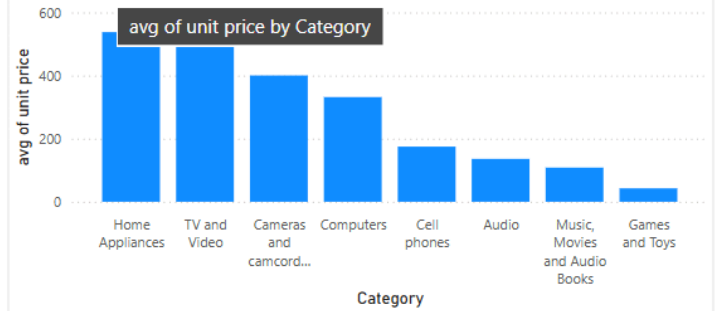


PRODUCT ANALYSIS

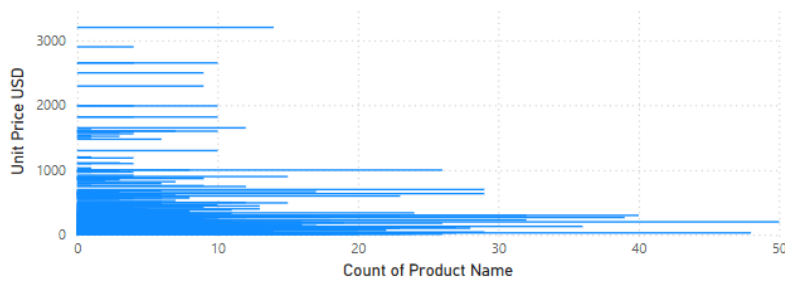
Count of Unit Price USD by Category



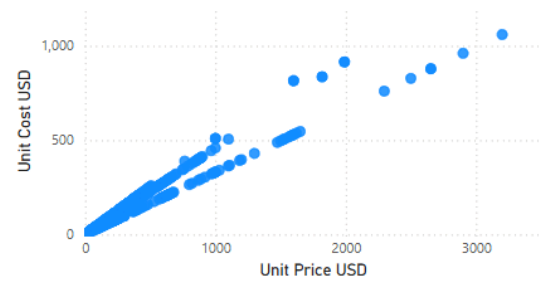
avg of unit price by Category



Count of Product Name by Unit Price USD

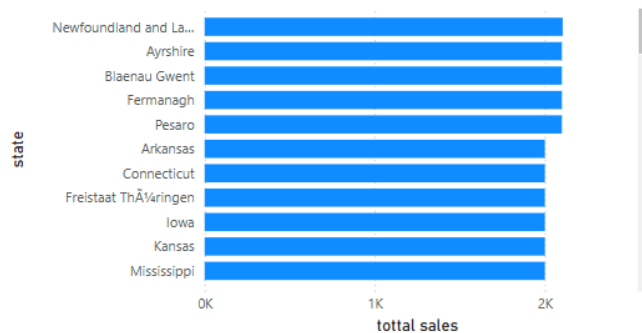


Unit Price USD and Unit Cost USD

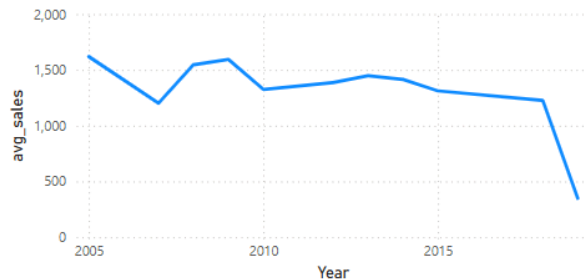


STORE ANALYSIS

total sales by state



avg_sales by Year



Continent	country	state	Sum of storekey
North America	United States	Wyoming	66
Australia	Australia	Western Australia	6
North America	United States	West Virginia	65
North America	United States	Washington DC	64
Australia	Australia	Victoria	5
North America	United States	Utah	63
Australia	Australia	Tasmania	4
North America	United States	South Dakota	62
North America	United States	South Carolina	61
Europe	Germany	Sachsen-Anhalt	27
Europe	Germany	Saarland	26
Europe	Italy	Pesaro	30
North America	United States	Oregon	59
Australia	Online	Online	0
Europe	Online	Online	0
North America	Online	Online	0
North America	Canada	Nunavut	10
North America	Canada	Northwest Territories	9
Australia	Australia	Northern Territory	2
Europe	United Kingdom	North Down	42
North America	Canada	Newfoundland and Labrador	8
North America	United States	New Mexico	57
Total			2211