

blinki
India's Last Minute App

\$1.20M
Total Sales

\$141
Avg Sales

8523
No of Items

3.9
Avg Rating

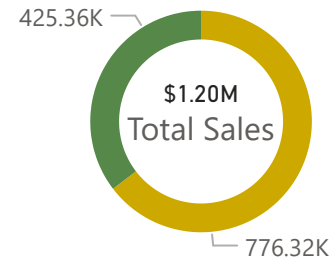
Outlet Location Ty...
All

Outlet Size
All

Item Type
All

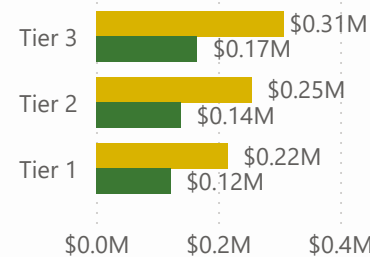
Fat Content

Low Fat Regular

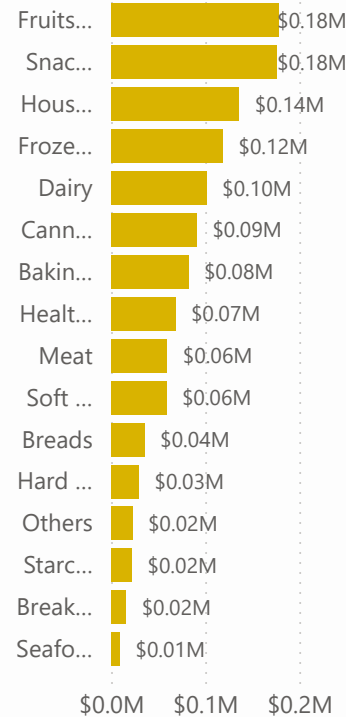


Fat by Outlet

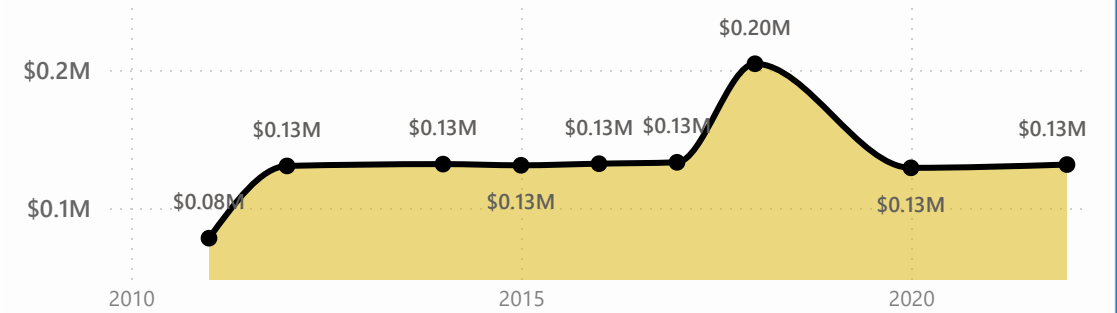
Low Fat Regular



Item Type

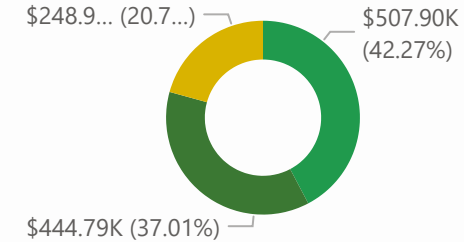


Outlet Establishment

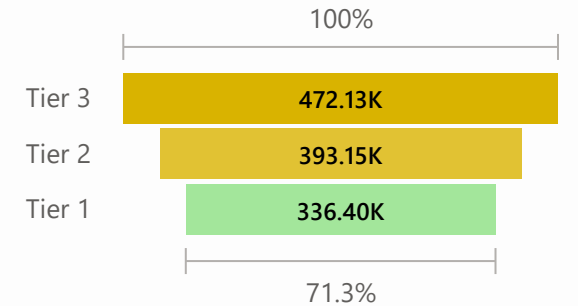


Outlet Size

Medium Small High



Outlet Location



Outlet Type

Outlet Type	Total Sales	No of Items	Avg Sales	Avg Rating	Item Visibility
Supermarket Type1	\$787.55K	5577	\$141.2138950690335	3.92	338.65
Grocery Store	\$151.94K	1083	\$140.2946897506925	3.93	113.57
Supermarket Type2	\$131.48K	928	\$141.678638362069	3.93	56.62
Supermarket Type3	\$130.71K	935	\$139.8017910160428	3.91	54.80