

HR ANALYTICS DASHBOARD

Department

Human
Resources

Research &
Development

Sales

Count of Emp

961

Count of EmpID

Attrition

133

Sum of AttritionCount

Attrition Rate

13.8%

ARate

Avg Age

37

Average of Age

Avg Years

7

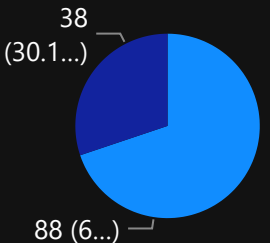
Average of YearsAtCo...

Avg Income

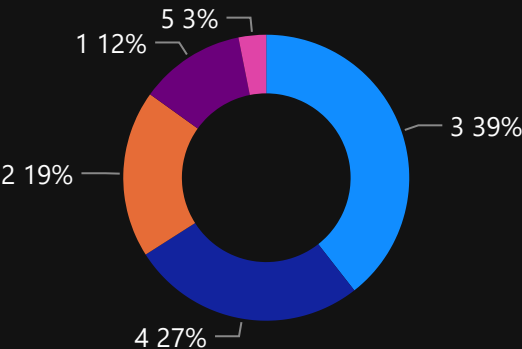
6.3K

Average of MonthlyInc...

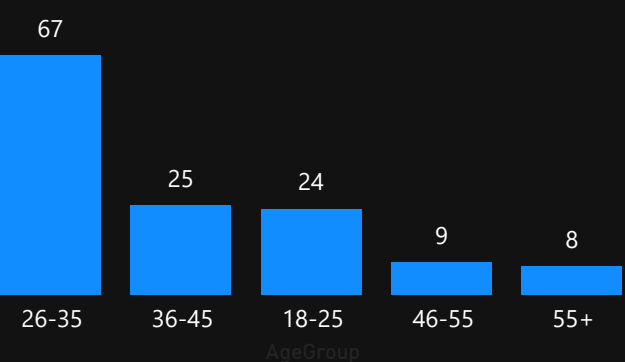
Attrition by Age



Attrition by Education



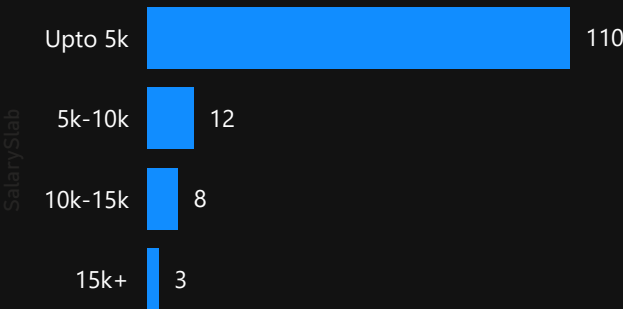
Attrition by Age



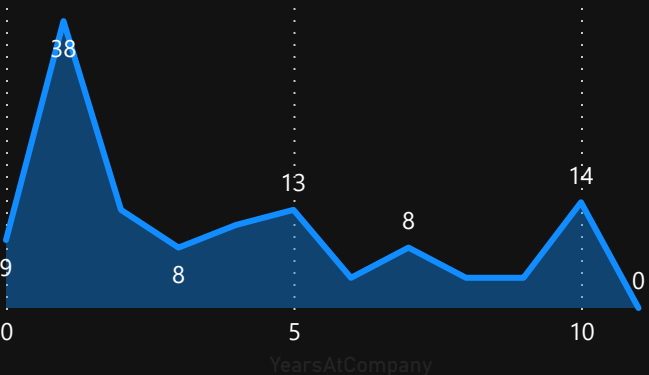
JobRole

	1	2	3	4	Total
Healthcare Representative	2	2	1	4	9
Laboratory Technician	20	8	21	13	62
Manager	1	1	1	0	3
Manufacturing Director	2	2	4	2	10
Research Director	0	1	1	0	2
Research Scientist	13	10	15	9	47
Total	38	24	43	28	133

Attrition by Salary Slab



Attrition by Years At Company



Attrition by Job Role

