

# Sales Dashboard

Team ▼

- ☐ Delish
- ☐ Jucies
- ☐ Yummies

\$8.02M

Total Revenue

\$3.77M

Total Cost

\$4.24M

Total Profit

52.9%

% Profit

323K

Total Customers

\$24.8

Sales per customer

Total Revenue



Total Cost



Total Profit



% Profit



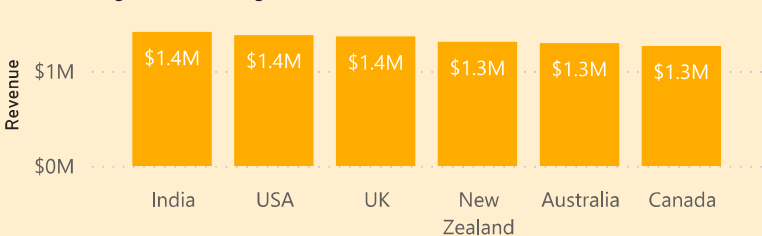
Customers





















Sales per custo...














## Sales by Country



## Sales employees

Picture	Sales person	Total Profit	% Profit	Target
	Kaine Padly	\$2,63,377	61.8%	
	Andria Kimpton	\$2,47,723	53.9%	
	Husein Augar	\$2,43,231	54.4%	
	Brien Boise	\$2,31,335	57.3%	
	Curtice Advani	\$2,30,662	62.4%	
	Gigi Bohling	\$2,29,884	55.1%	
	Kelci Walkden	\$2,26,276	50.8%	
	Ches Bonnell	\$2,21,846	51.4%	
	Jon Morfett	\$2,21,540	55.1%	

## Products

Product	Total Revenue	Target
Manuka Honey Choco	\$4,04,544	
Caramel Stuffed Bars	\$4,00,253	
Fruit & Nut Bars	\$3,99,343	
99% Dark & Pure	\$3,92,735	
Drinking Coco	\$3,92,175	
Organic Choco Syrup	\$3,91,111	
Smooth Sliky Salty	\$3,86,610	
After Nines	\$3,86,281	
Choco Coated Almonds	\$3,78,742	
Peanut Butter Cubes	\$3,77,972	
Orange Choco	\$3,72,295	
Spicy Special Slims	\$3,70,545	
70% Dark Bites	\$3,69,810	
85% Dark Bars	\$3,69,705	
Milk Bars	\$3,52,009	
White Choc	\$3,47,221	
50% Dark Bites	\$3,39,073	
Mint Chip Choco	\$3,35,041	
Almond Choco	\$3,22,462	
Baker's Choco Chips	\$3,16,715	
Eclairs	\$3,11,206	
Raspberry Choco	\$3,00,594	