

15M

Total Sales

125.50K

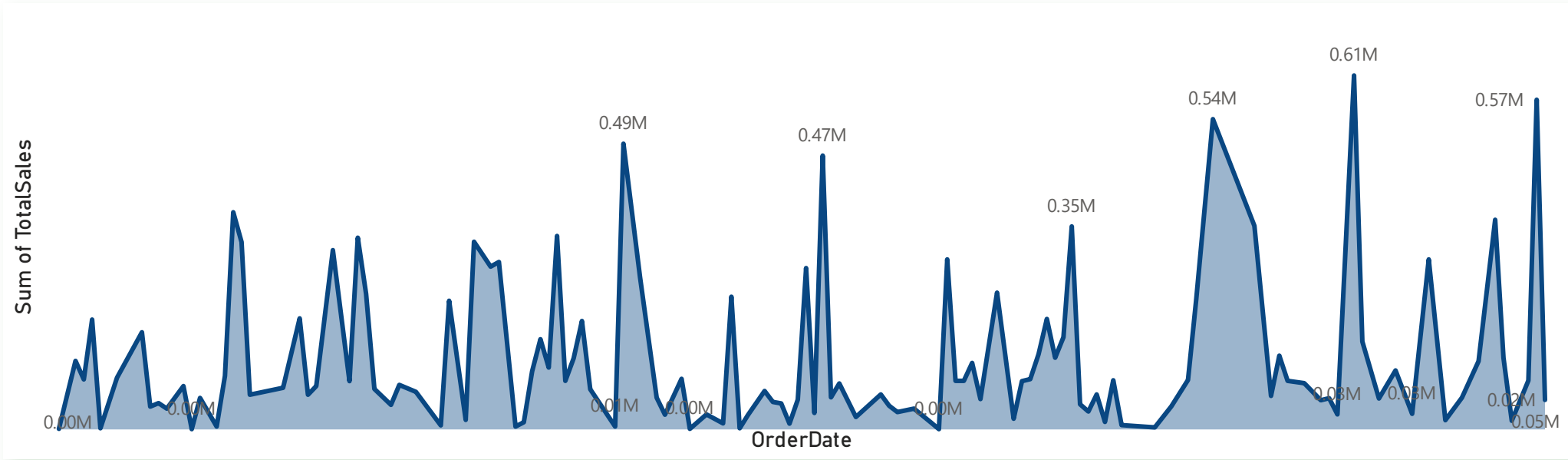
AOV

50

Total Customers

119

Completed Orders



Month

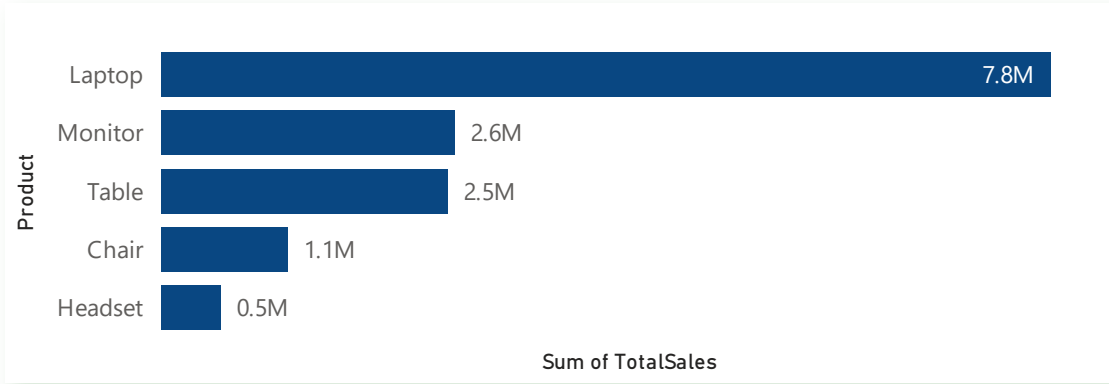
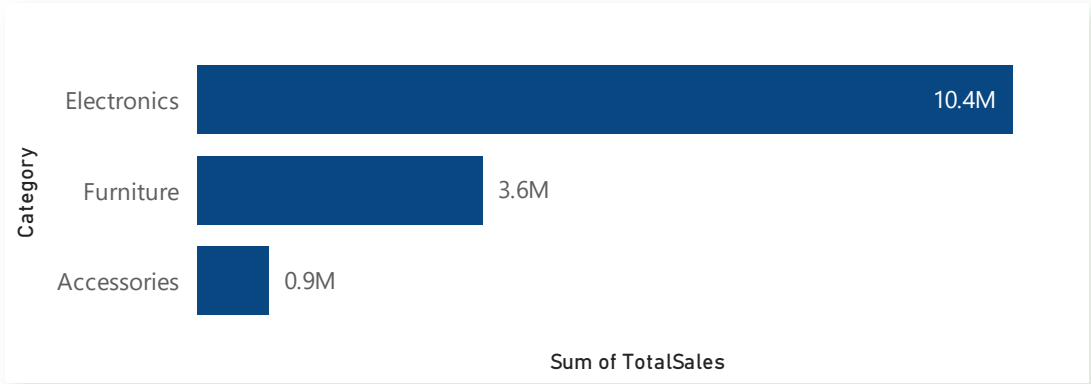
All

Segment

All

City

All



- ✓ Electronics generate majority of revenue
- ✓ Metro cities show higher AOV
- ✓ Cancelled orders reduce realized revenue
- ✓ Small % of customers contribute most revenue

CustomerID	Accessorie	Electronics	Furniture	Total
C104	49500	670000	95000	<b>814500</b>
C108	9500	603000	75000	<b>687500</b>
C113	9500	431000	266000	<b>706500</b>
C120	3500	629000	240000	<b>872500</b>
C146	15500	780000	89000	<b>884500</b>
<b>Total</b>	<b>87500</b>	<b>3113000</b>	<b>765000</b>	<b>3965500</b>

