



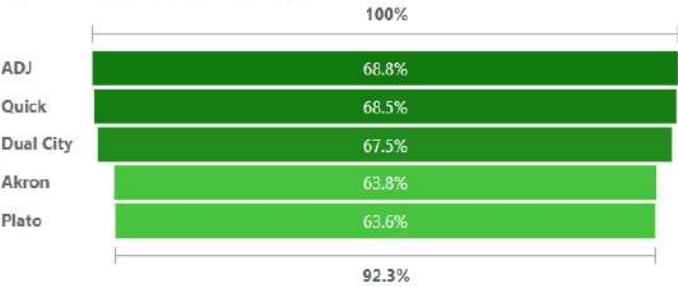
Total Revenue
\$1.8M

Total Profit
\$1.1M

Total Returns
7K

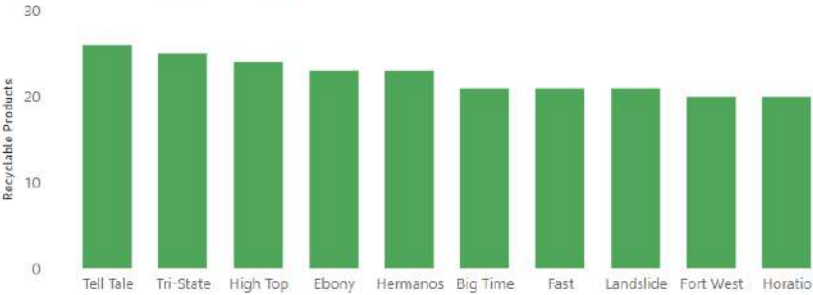


Top 5 Product Brands by Profit Margin

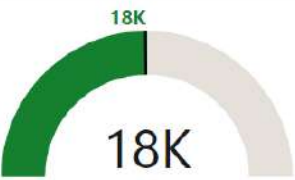


\$193,112	\$76,608
Weekday Transactions	Weekend Transactions
\$753,153	\$299,666
Weekday Profit	Weekend Profit
5084	2003
Weekday returns	Weekend returns

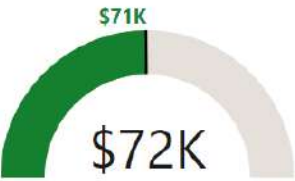
Top 10 Product_brand by Recyclable Products



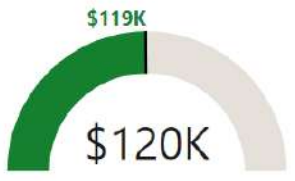
Transactions vs Target



Profit vs Target



Revenue vs Target



Select all

Canada

Mexico

USA

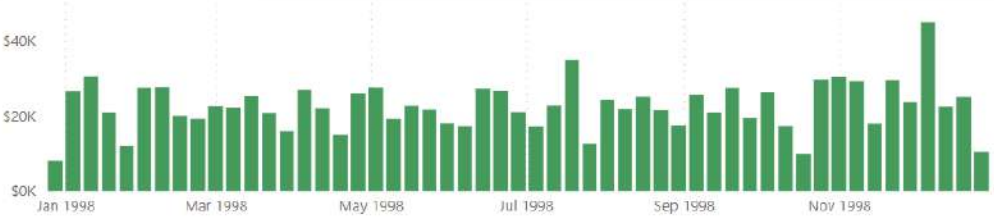


USA

Mexico

Canada

Weekly Revenue Trending



- 
- ① 40%  in profits is seen in one of the Mexican region i.e. DF.
- ① Overall Revenue increased by more than 70% from Dec '97 - Jan '98. As this is a festive Season, We reckon this might be the reason for a massive jump in revenue.
- ① Weekly Revenue doubled in 3rd week of July as compared to 2nd Week in Mexico.