

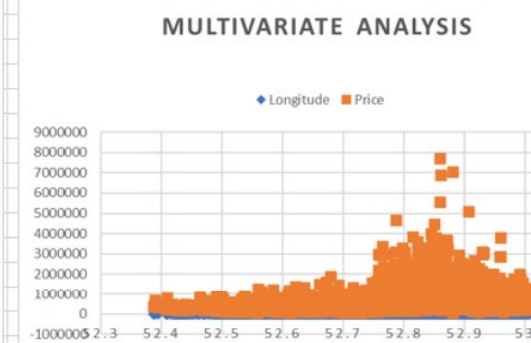
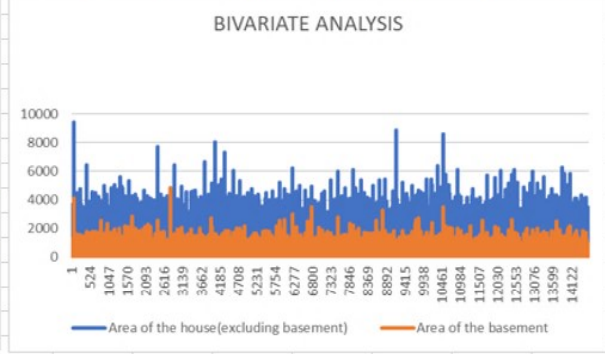
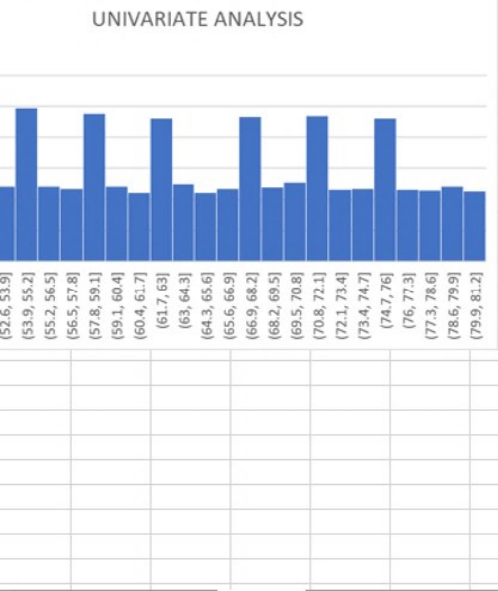
0

Condition of the house	grade of the house	Area of the house(excluding basement)	Area of the basement	Built Year	Renovation Year	Postal Code	Latitude	Longitude	Distance from the airport	Price
3	9	3310	0	2001	0	122005	52.9532	-114.321	76	838000
4	8	1880	830	1929	0	122006	52.9047	-114.485	51	805000
4	9	1700	900	1951	0	122007	52.9133	-114.59	67	790000
3	10	3660	0	2006	0	122008	52.7637	-114.05	72	785000
5	8	1550	690	1923	0	122006	52.9254	-114.482	71	750000
4	8	1440	950	1955	0	122009	52.8014	-114.598	73	750000
5	7	1300	900	1920	0	122010	52.9145	-114.391	53	698000
3	8	2820	0	1979	0	122011	52.8094	-114.215	51	675000
3	7	1640	180	1945	0	122006	52.9115	-114.459	69	650000
3	7	1520	0	1945	0	122006	52.908	-114.459	80	640000
3	9	2710	0	2000	0	122012	52.6934	-114.177	74	630000
3	9	1470	280	2005	0	122013	52.8798	-114.511	51	626000
3	9	2820	0	2014	0	122014	52.9838	-114.515	55	625000
3	9	1560	1170	2007	0	122015	52.7433	-114.3	70	625000
4	8	1360	1000	1948	0	122016	52.7574	-114.574	75	615000
3	9	2730	0	1991	0	122017	52.9719	-114.395	70	612500
3	10	3240	0	1995	0	122018	52.5556	-114.568	71	604000
3	8	1970	360	1980	0	122019	52.8567	-114.236	60	588500
3	8	3310	0	2012	0	122008	52.745	-114.06	80	555000
4	7	1140	800	1976	0	122005	52.913	-114.304	58	550000
3	8	2910	0	1979	0	122020	52.8047	-114.225	50	550000
3	8	2190	670	2004	0	122021	53.0035	-114.348	73	499950
3	8	1130	470	1959	0	122022	52.931	-114.496	50	495000
3	9	2190	0	1968	0	122023	52.5003	-114.259	64	491500
3	7	880	0	1938	1994	122006	52.9224	-114.512	66	490000
3	9	2710	0	1989	0	122024	52.605	-114.212	71	482000
3	8	1460	750	1976	0	122017	52.9998	-114.412	79	470000
3	7	1710	0	1948	0	122014	52.9812	-114.471	72	463000
3	8	2680	0	2013	0	122025	52.7061	-113.924	74	459990
4	7	1570	860	1985	0	122025	52.7128	-113.908	78	452500
3	8	1270	0	2001	0	122026	52.8997	-114.582	61	445700
3	8	1080	1080	1966	0	122027	52.7743	-114.367	52	440000
4	7	800	0	1944	0	122026	52.8939	-114.554	60	440000
3	8	1770	0	1990	0	122009	52.7931	-114.587	68	439950
4	9	1970	0	1977	0	122012	52.6935	-114.181	70	437500

File Insert Page Layout Formulas Data Review View Help Tell me what you want to do

Calibri 11 A⁺ A⁻ B I U Font Merge & Center Alignment General Number Conditional Formatting Styles Insert Delete Format Cells AutoSum Fill Clear Sort & Filter Editing

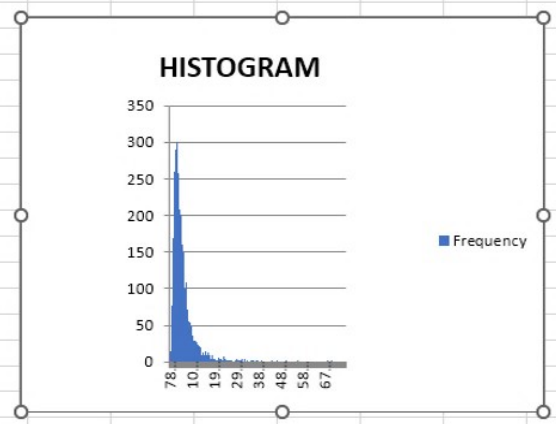
D E F G H I J K L M N O P Q R S T U V W X



Year	Price																
1921	2380000																
1909	1400000																
1939	1200000																
2001	838000																
1929	805000																
1951	790000																
2006	785000																
1923	750000																
1955	750000																
1920	698000																
1979	675000																
1945	650000																
1945	640000																
2000	630000																
2005	626000																
2014	625000																
2007	625000																
1948	615000																
1991	612500																
1995	604000																
1980	588500																
2012	555000																
1976	550000																
1979	550000																
2004	499950																
1959	495000																
1968	491500																
1938	490000																

Column1	Column2
Mean	538932.218
Standard Error	3039.63839
Median	450000
Mode	450000
Standard Deviation	367532.381
Sample Variance	1.3508E+11
Kurtosis	40.3219182
Skewness	4.26929772
Range	7622000
Minimum	78000
Maximum	7700000
Sum	7879189032
Count	14620
Confidence Level(95.0%)	5958.07507

Bin	Frequency
78000	1
85450.64	5
92901.27	6
100351.9	9
107802.5	7
115253.2	14
122703.8	8
130154.4	21
137605.1	14
145055.7	15
152506.4	42
159957	27
167407.6	56
174858.3	48
182308.9	77
189759.5	57
197210.2	89
204660.8	104
212111.4	157
219562.1	117
227012.7	169
234463.3	145
241914	198
249364.6	170
256815.2	260
264265.9	181
271716.5	245



File Home Insert Page Layout Formulas Data Review View Help

Comments

Font: Calibri, 11, Bold, Italic, Underline, Paragraph, Font Color, Background Color

Alignment: Left, Center, Right, Indent, Decrease Indent, Increase Indent, Merge & Center, Wrap Text

Number: General, Text, Percentage, Fraction, Decimals, Thousands Separator, Comma Separator

Styles: Conditional Formatting, Format as Table, Cell Styles

Cells: Insert, Delete, Format

Editing: Sort & Filter, Find & Select

	B	C	D	E	F	G	H	I	J	K	L	M	N	O	P	Q	R	S
					HANDLING MISSING VALUES													
total price			7879189032															
total missing values			0															
average price			538932.218															
average missing val			0															