



Tata Opening Price

932.30K

Tata Closing Price

932.86K

Tata Hight Price

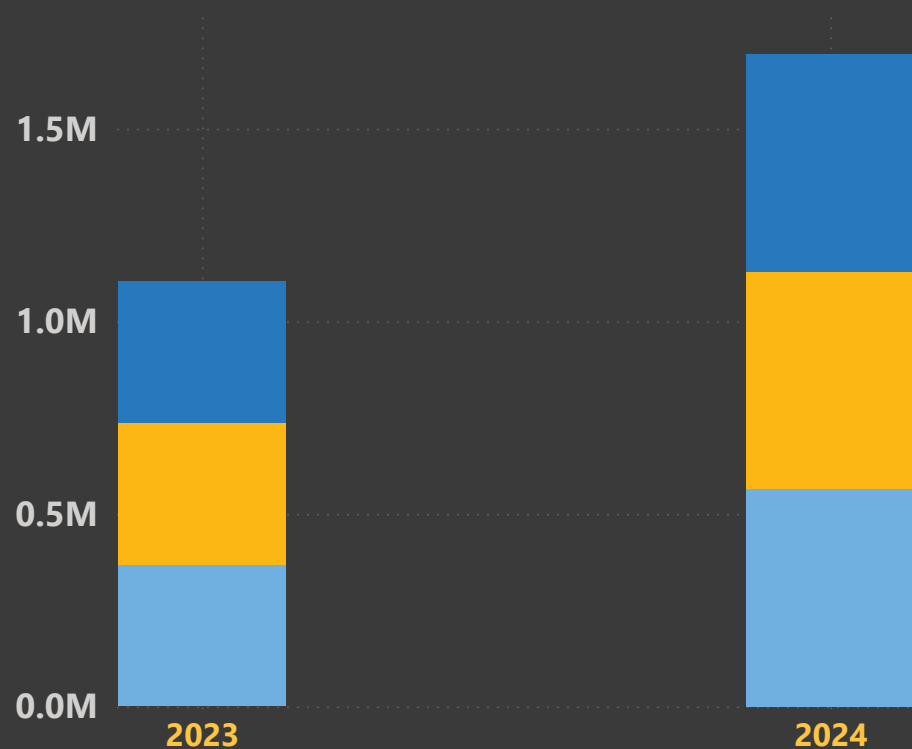
940.77K

Tata Low Price

924.81K

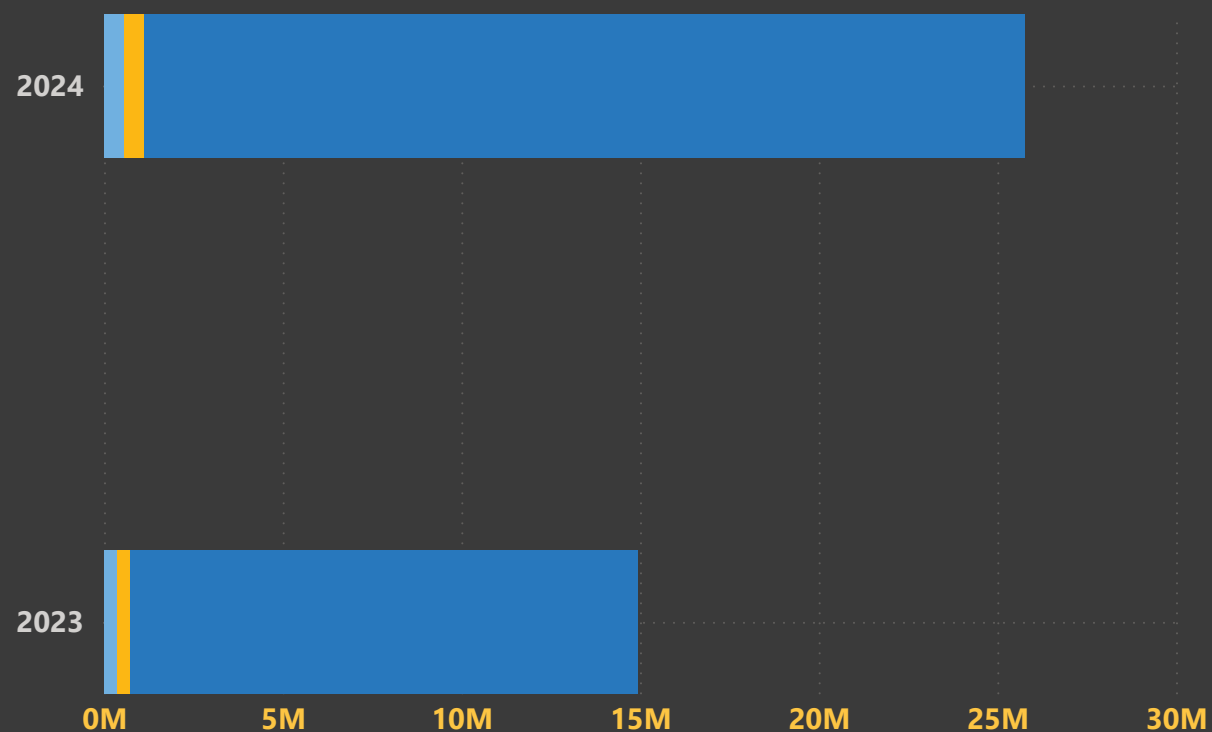
Tata Consultancy Market Summary

Sum of OPEN Sum of close Sum of PREV. CLOSE

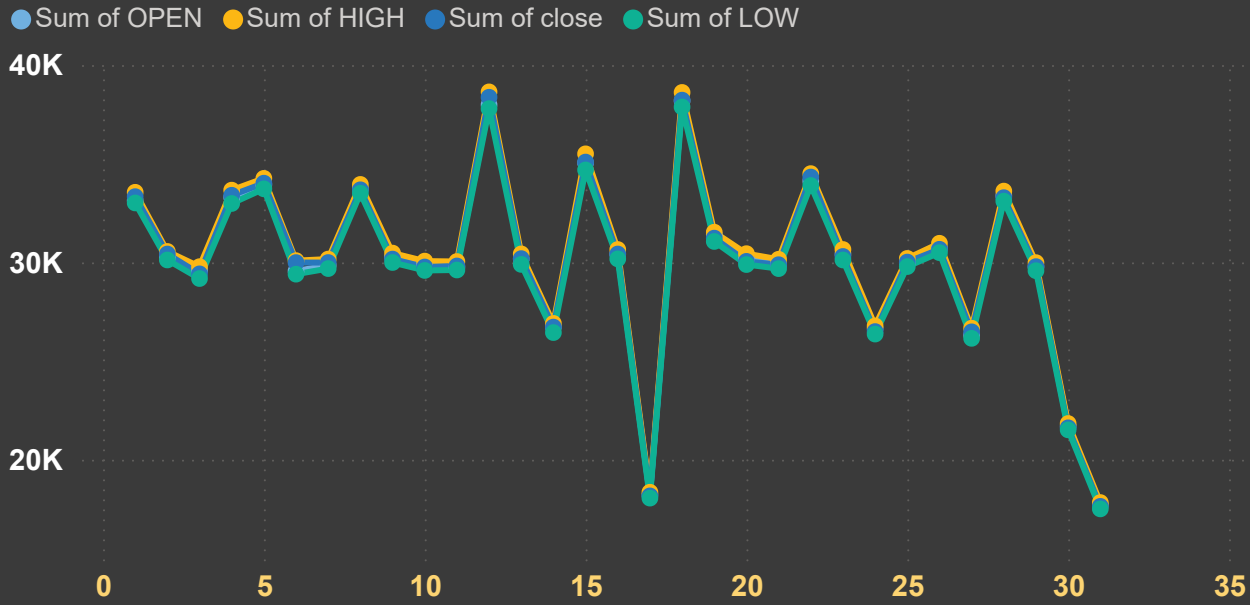


Tata Consultancy Market Summary

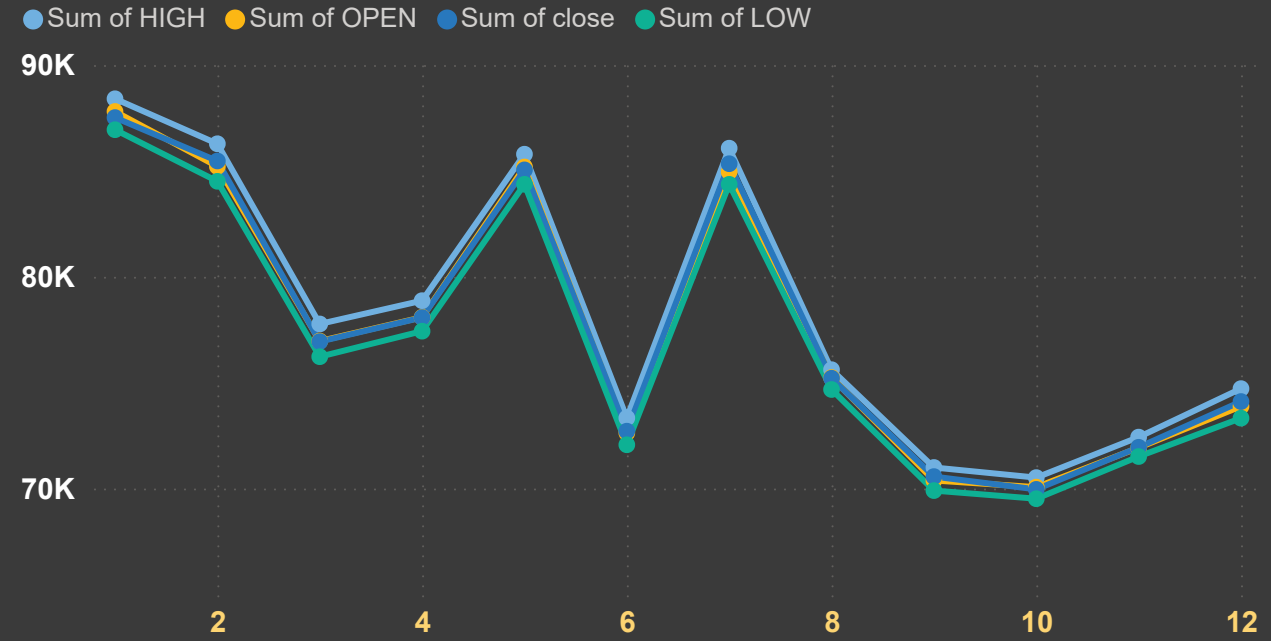
Sum of LOW Sum of HIGH Sum of No of trades



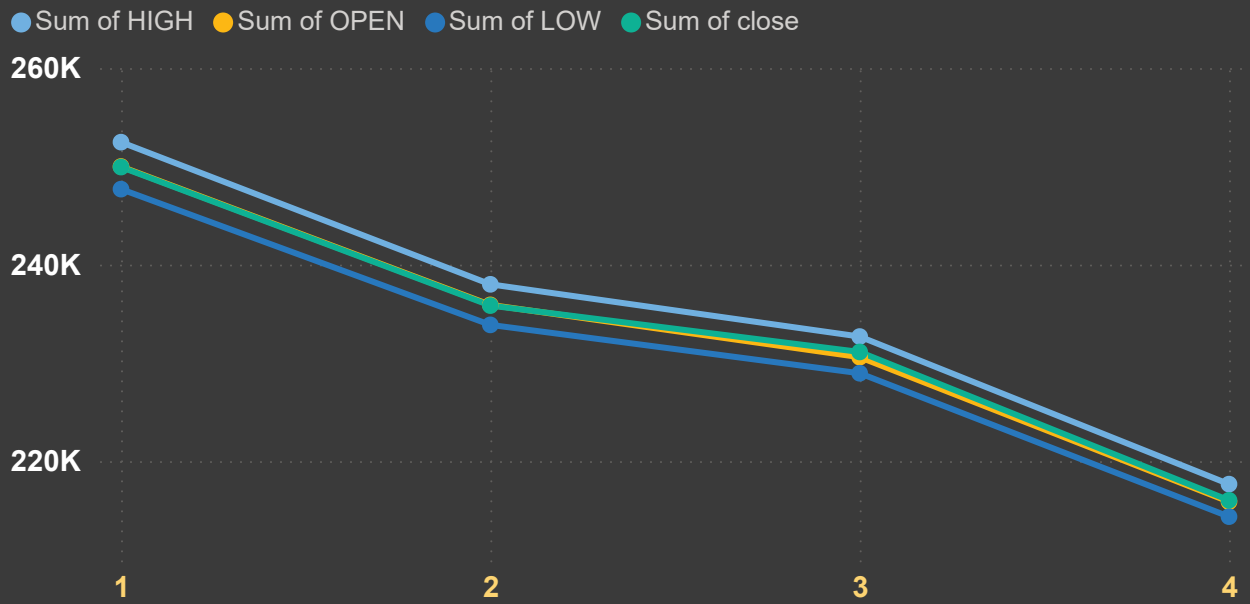
TCS Stock Day Wise



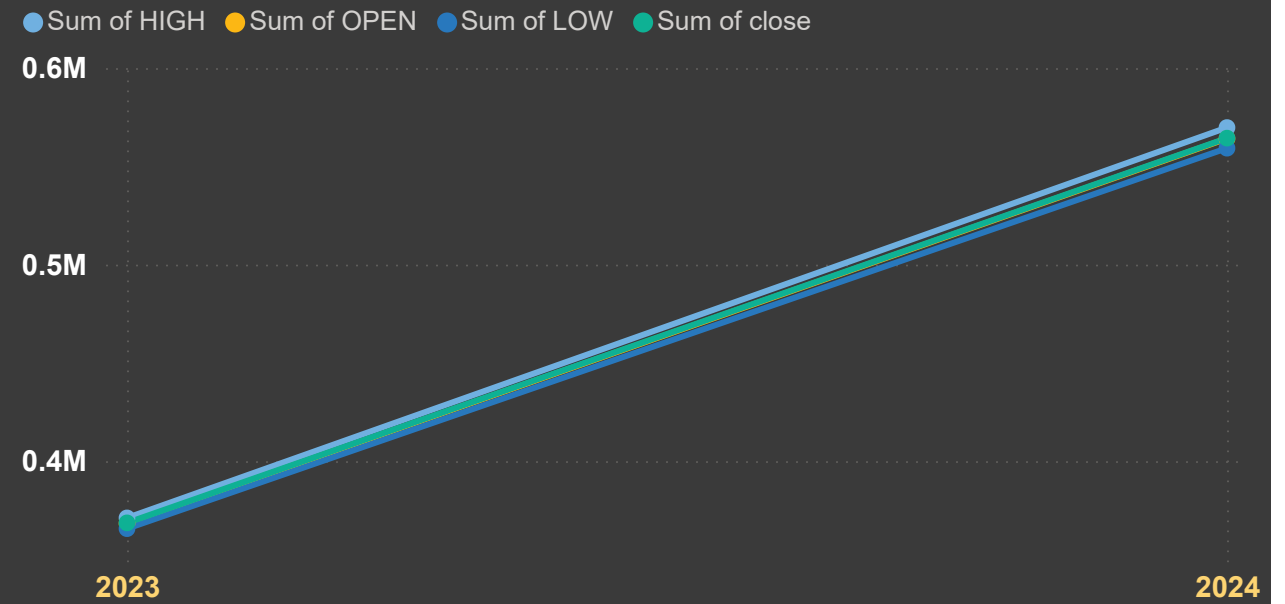
Tcs Stock Month Wise



TCS Stock Quarter Wise



TCS Stock Year Wise



Year	Quarter	Month	Day	Sum of OPEN	Sum of HIGH	Sum of LOW	Sum of close
2023	Qtr 3	July	28	3,385.00	3,393.70	3,331.00	3,355.40
2023	Qtr 3	July	31	3,364.40	3,426.65	3,360.90	3,421.45
2023	Qtr 3	August	1	3,415.00	3,460.00	3,415.00	3,452.05
2023	Qtr 3	August	2	3,434.95	3,446.40	3,413.60	3,440.65
2023	Qtr 3	August	3	3,420.00	3,433.25	3,368.00	3,399.95
2023	Qtr 3	August	4	3,401.25	3,471.00	3,401.25	3,443.55
2023	Qtr 3	August	7	3,453.95	3,488.00	3,441.25	3,484.05
2023	Qtr 3	August	8	3,484.05	3,489.95	3,456.60	3,470.60
2023	Qtr 3	August	9	3,464.90	3,467.00	3,425.05	3,462.50
2023	Qtr 3	August	10	3,450.00	3,464.90	3,430.05	3,442.10
2023	Qtr 3	August	11	3,438.10	3,466.65	3,414.00	3,448.80
2023	Qtr 3	August	14	3,440.70	3,455.00	3,411.00	3,449.85
2023	Qtr 3	August	16	3,450.00	3,466.00	3,435.20	3,458.40
2023	Qtr 3	August	17	3,455.00	3,460.80	3,413.20	3,435.75
2023	Qtr 3	August	18	3,410.00	3,410.00	3,356.50	3,367.10
2023	Qtr 3	August	21	3,375.00	3,409.75	3,372.00	3,401.65
2023	Qtr 3	August	22	3,400.00	3,411.00	3,365.05	3,382.15
2023	Qtr 3	August	23	3,388.00	3,402.00	3,376.00	3,398.25
2023	Qtr 3	August	24	3,408.00	3,413.05	3,378.10	3,387.75