

Credit Card Customer Report

Total Revenue

55.3M

Total Interest

7.8M

Total Income

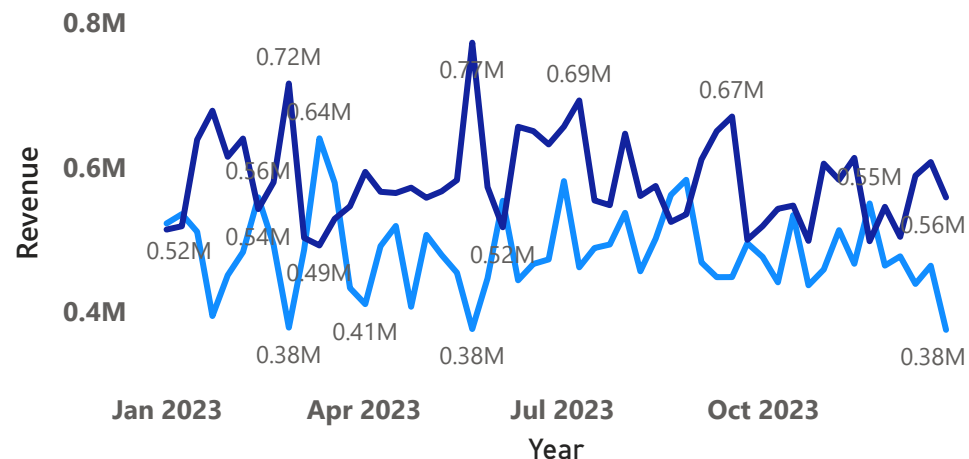
575.9M

AVG Of CSS

3.2

Revenue Vs Gender

Gender ● F ● M



Q4

Q3

Q2

Q1

Week_Start_Date

All

Mid

Low

High

Silver

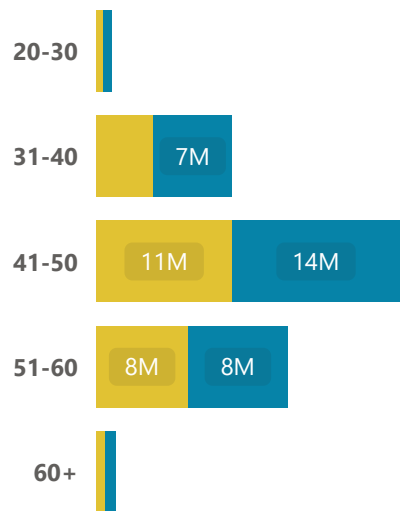
Blue

Gold

Platinum

Age Group

Gender ● F ● M



M

30.22M

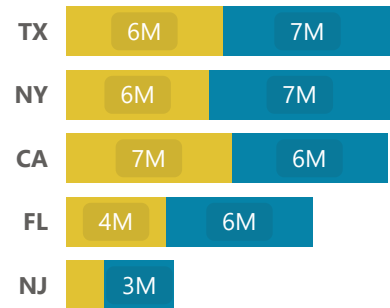
F

25.09M

Customer_Job	Sum of Total_Revenue	Sum of Total_Trans_Amt	Average of Income
Businessman	1,73,87,832.31	14285412	98348
White-collar	1,01,14,655.93	8221742	67400
Govt	81,11,701.37	6507875	58212
Selfemployeed	82,61,757.81	6395026	29248
Blue-collar	69,04,278.57	5488838	45765
Retirees	45,35,184.24	3623120	49366
Total	5,53,15,410.23	44522013	56976

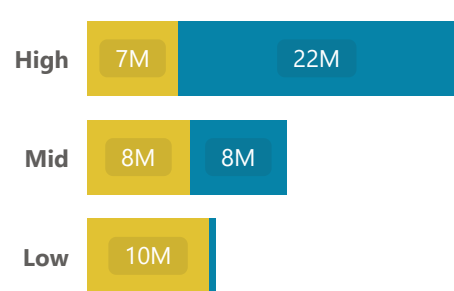
Top 5 States

Gender ● F ● M



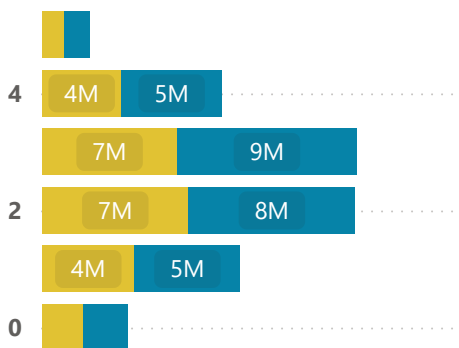
Salary Group

Gender ● F ● M



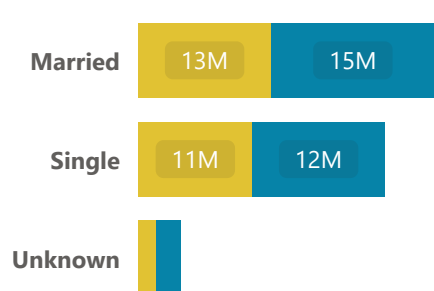
Dependent Count

Gender ● F ● M



Marital Status

Gender ● F ● M



Education Level

Gender ● F ● M

