

PIZZA SALES REPORT

JAN15-DEC15

pizza_category

All

order_date

01-01-2015

31-12-2015

Home

Best/Worst Sellers

BUSSIEST DAYS & TIMES

DAYS

ORDERS ARE HIGHEST ON WEEKENDS,FRIDAY/SATURDAY EVENINGS

MONTHS

MAXIMUM ORDERS ARE FROM THE MONTH OF JULY AND JANUARY

SALES PERFORMANCE

CATEGORY

CLASSIC CATEGORY CONTRIBUTES TO MAXIMUM SALES AND ORDERS

LARGE

LARGE SIZE PIZZA CONTRIBUTE TO MAXIMUM SALES



817.86K

total revenue



38.31

Average Order Value



49574

Total pizza sold



21350

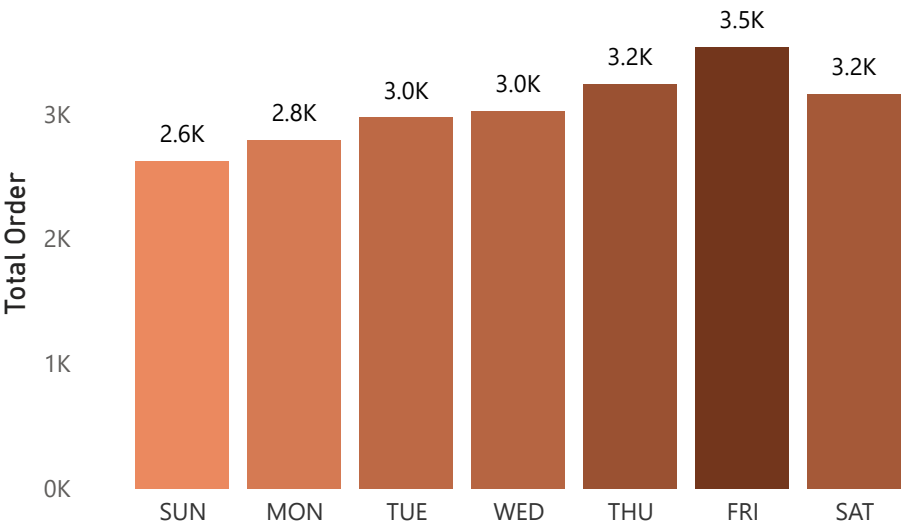
Total Order



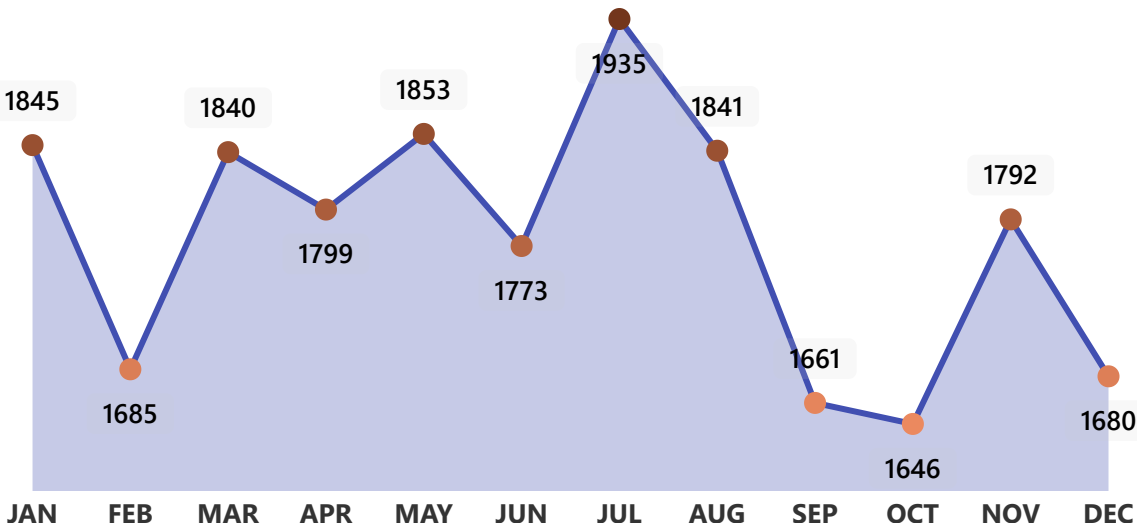
2.32

Avg pizza per order

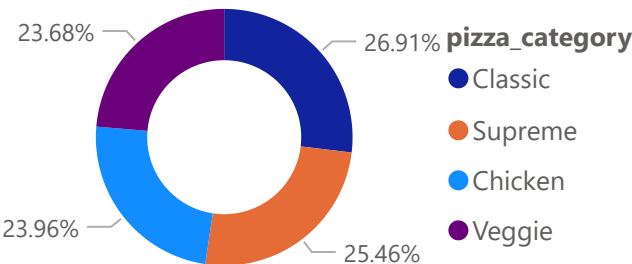
Total Order by Order Day



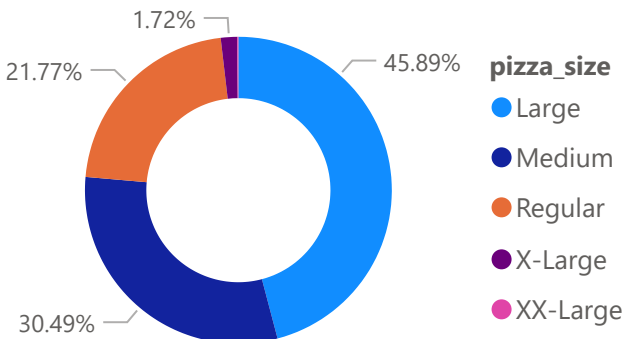
Total Order by Order Month



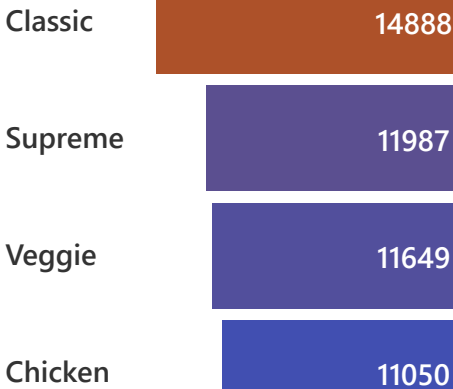
% of sales by pizza_category



% of sales by pizza_size



Total pizza sold by pizza_category



PIZZA SALES REPORT

JAN15-DEC15

pizza_category

All

order_date

01-01-2015

31-12-2015

Home

Best/Worst Sellers

BEST SELLERS

REVENUE

THAI CHICKEN PIZZA CONTRIBUTES TO THE MAXIMUM REVENUE

QUANTITY

THE CLASSIC CHICKEN PIZZA CONTRIBUTES TO THE MAXIMUM QUANTITY

TOTAL ORDERS

THE CLASSIC DELUZE PIZZA CONTRIBUTES TO THE MAXIMUM ORDERS

WORST SELLERS

REVENUE

THE BRIE CARE PIZZA CONTRIBUTES TO THE MINIMUM REVENUE

QUANTITY

THE BRIE CARE PIZZA CONTRIBUTES TO THE MINIMUM QUANTITY

TOTAL ORDERS

THE BRIE CARE PIZZA



817.86K

total revenue



38.31

Average Order Value



49574

Total pizza sold



21350

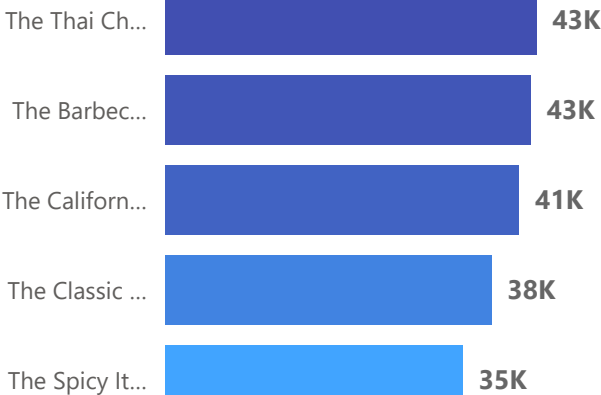
Total Order



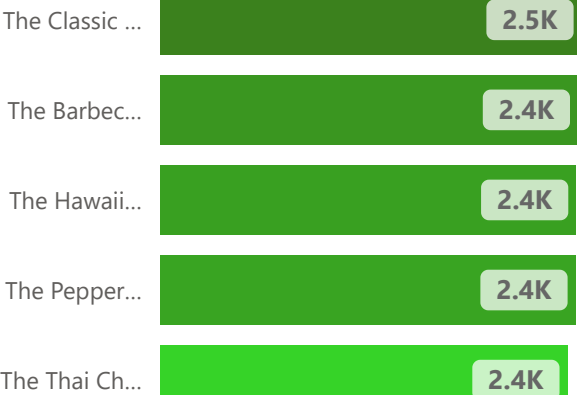
2.32

Avg pizza per order

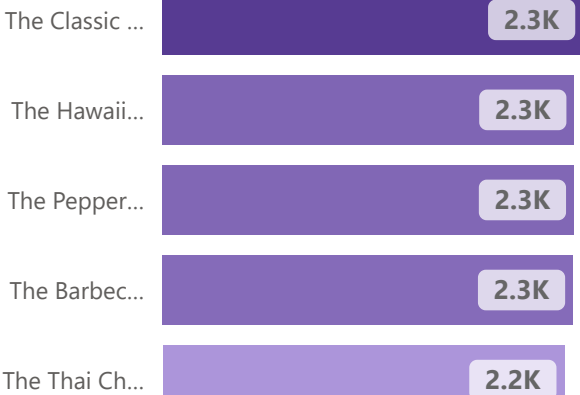
Top 5 pizzas by Revenue



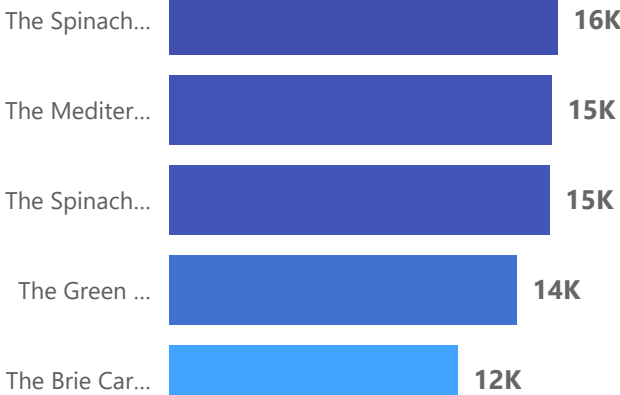
Top 5 pizzas by Quantity



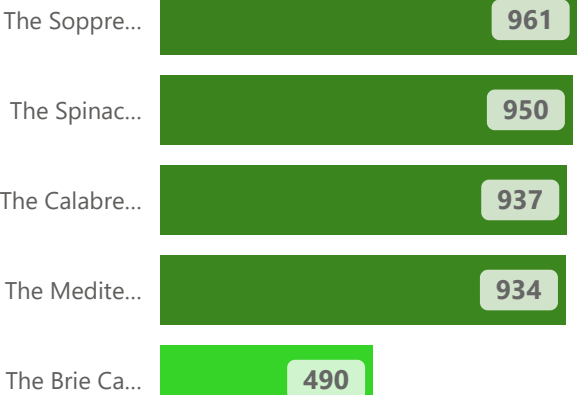
Top 5 pizzas by Total Order



Bottom 5 pizzas by Revenue



Bottom 5 pizzas by Quantity



Bottom 5 pizzas by Total Order

