

Credit Card Customer Report

Q4

Q3

Q2

Q1

week_start_date

All

M

31M

F

26M

Swipe

Chip

Revenue

57M

Total Interest

7.98M

Income

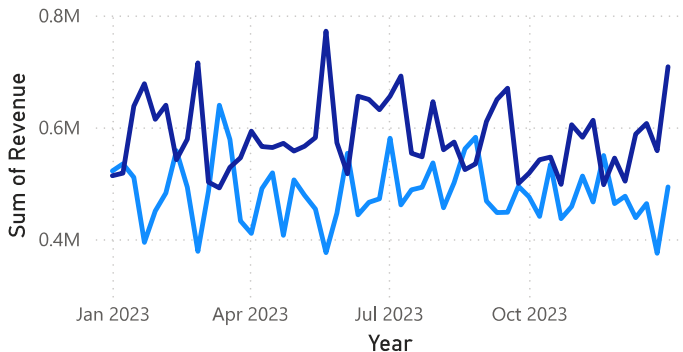
587.6M

CSS

3.19

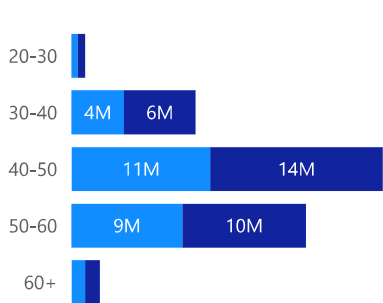
Revenue by Week

gender ● F ● M



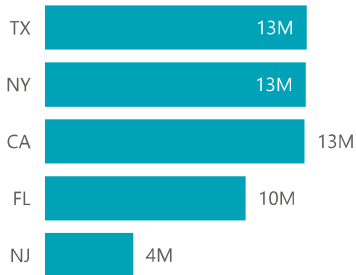
Revenue by Age Group

gender ● F ● M



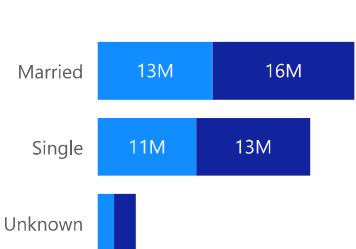
customer_job	Sum of Revenue	Sum of income	Sum of interest_earned
Blue-collar	7040606	73516911	9,67,751.42
Businessman	17697472	190350431	25,84,604.01
Govt	8335534	90834727	11,82,230.84
Retirees	4617448	49619308	6,41,692.22
Selfemployed	8542826	77659931	11,41,510.40
Total	56517011	587599783	79,82,479.81

Revenue by Top 5 State



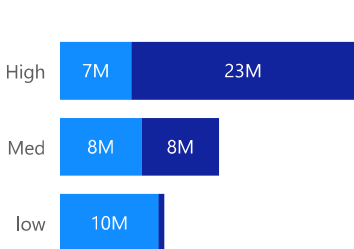
Revenue by Marital Status

gender ● F ● M



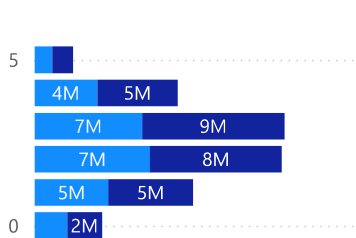
Revenue by Income Group

gender ● F ● M



Revenue by Dependent Count

gender ● F ● M



Revenue by Education Level

gender ● F ● M

