

# Sales Analysis Dashboard

3M

Total Sales

469

Total Sales Orders

1416

Total Products Sold

Date Filter

01-06-2025

31-08-2025

## Top Selling Shoes

Men Running Shoes - Black

170

Order Quantity

Men Sandals - Grey

167

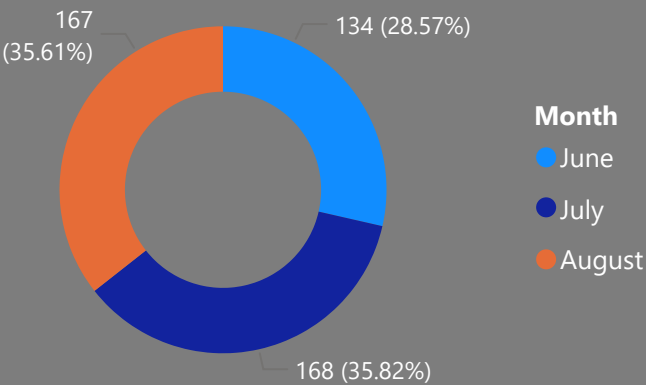
Order Quantity

Kids Sports Shoes - Blue

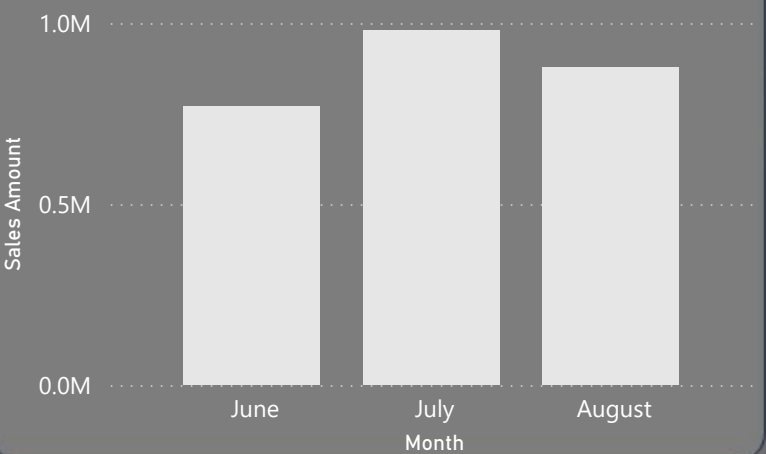
159

Order Quantity

## Total Orders by Month

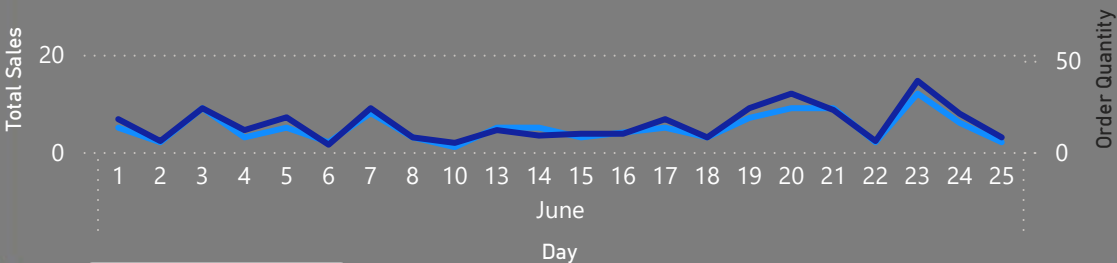


## Sales Amount by Month

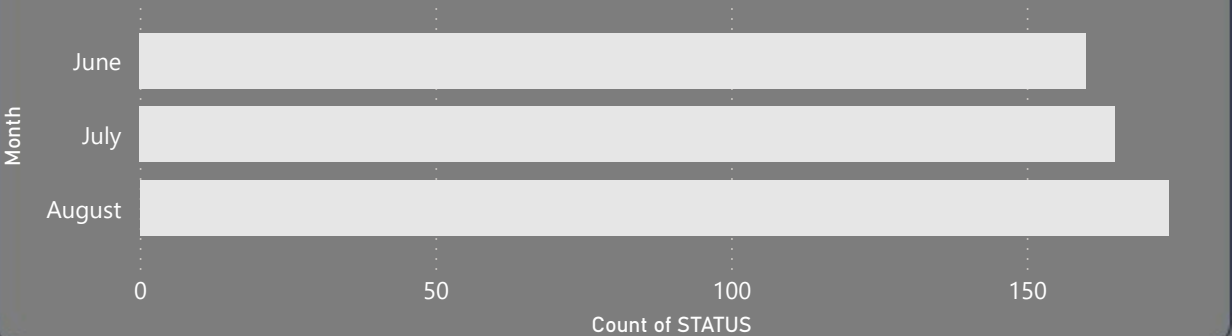


## Total Sales and Order Quantity by Month and Day

Total Sales Order Quantity



## Total Sales by Month and Day



# Product & Inventory

₹ 8.55M

Total Inventory Cost

151

Completed Orders

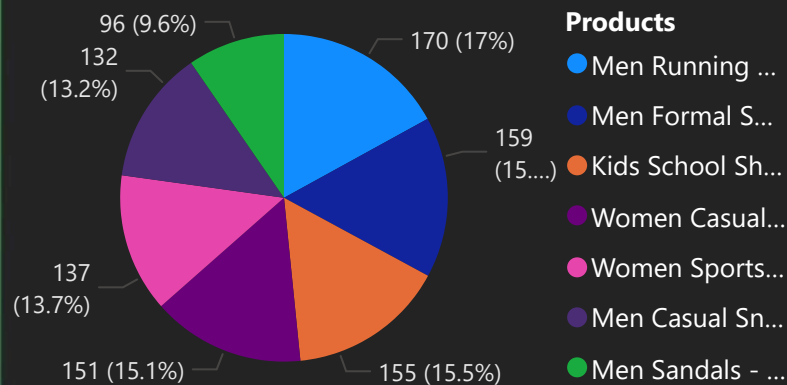
190

Canceled Orders

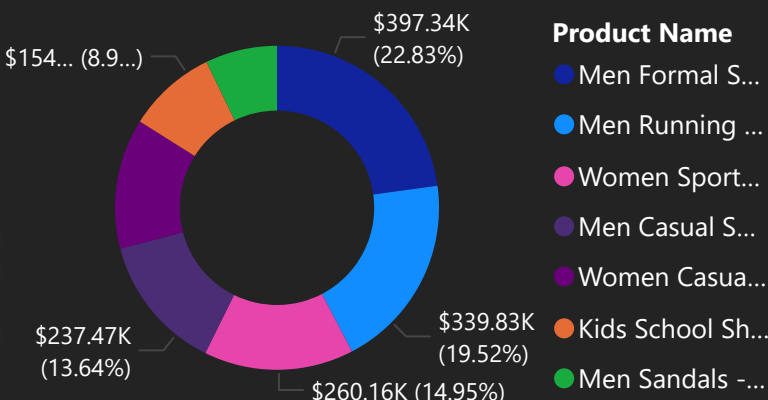
158

Pending Orders

Product qty. in Inventory



Product Revenue contribution



Date Filter

01-06-2025

31-08-2025

Price Filter

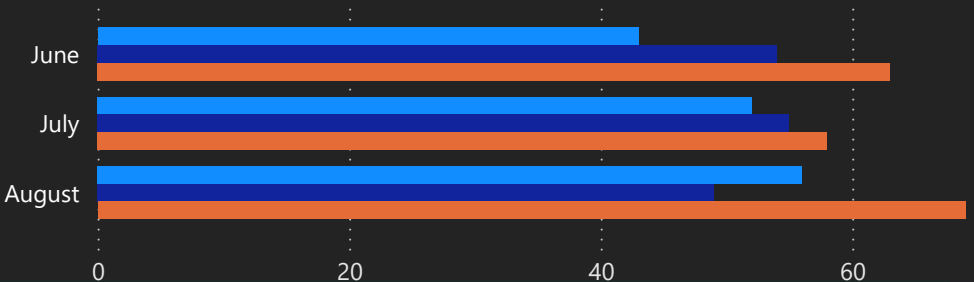
\$999

\$2,499

Product Name	Price	Available Quantity
Men Running Shoes - Black	\$1,999	509
Men Formal Shoes - Brown	\$2,499	467
Kids School Shoes - Black	\$999	464
Women Casual Slip-ons	\$1,499	433
Women Sports Shoes - Pink	\$1,899	414
Men Casual Sneakers - White	\$1,799	398
Men Sandals - Grey	\$1,299	307

Order Status

Completed Pending Canceled



status Count of Orders

CAN	190
PND	158
CMP	151

# Raw Material and Suppliers

15K

Total Items in Inventory

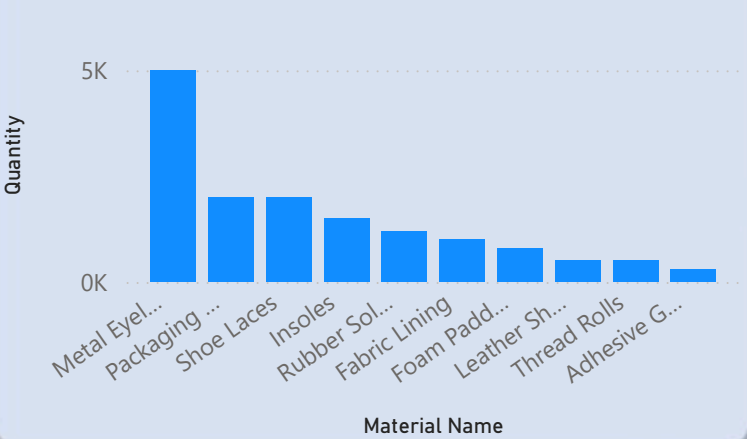
406K

Inventory Cost

10

Total Suppliers

Inventory



Low Stock Indicator

Matrial Name	Quantity
Adhesive Glue	300
Leather Sheets	500
Thread Rolls	500

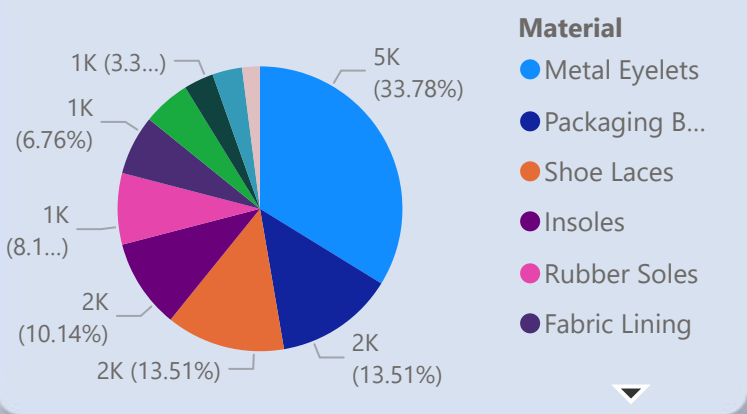
Matrial wise Expenditure

Material	Quantity	Amount
Adhesive Glue	300	90000
Insoles	1500	60000
Fabric Lining	1000	55000
Foam Padding	800	40000
Total	14800	406000

Biggest Suppliers

Global Synthetic	5000
quantity	
Epsilon Imports	2000

Inventory



Material Info

Material Name	Material Id	Unit Price
Adhesive Glue	MAT006	300
Fabric Lining	MAT004	55
Foam Padding	MAT003	50
Insoles	MAT007	40
Leather Sheets	MAT001	70
Metal Eyelets	MAT010	2
Packaging Boxes	MAT009	20
Rubber Soles	MAT002	30
Shoe Laces	MAT005	15
Thread Rolls	MAT008	20

Inventory Quantity Distribution



# Employee Demographic

17M

Total salary Paid

689

Total Employees

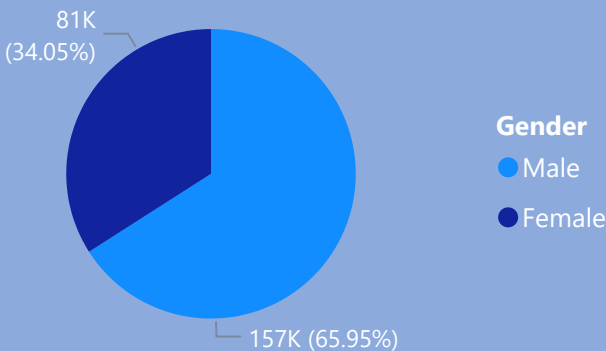
240

Female Employee Count

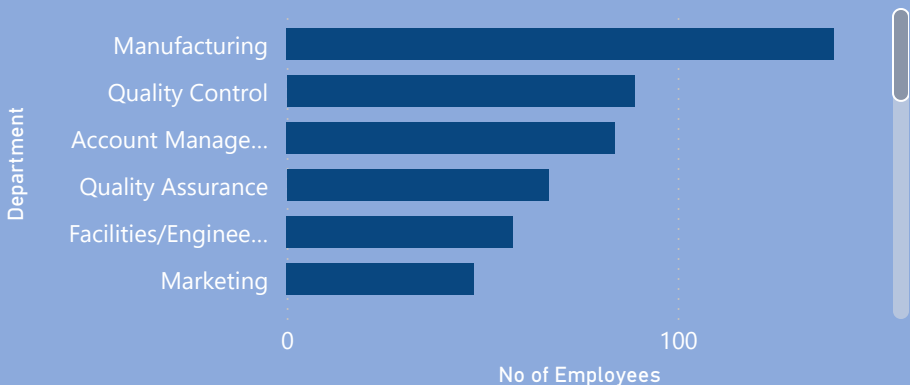
449

Male Employee Count

Employees by Gender

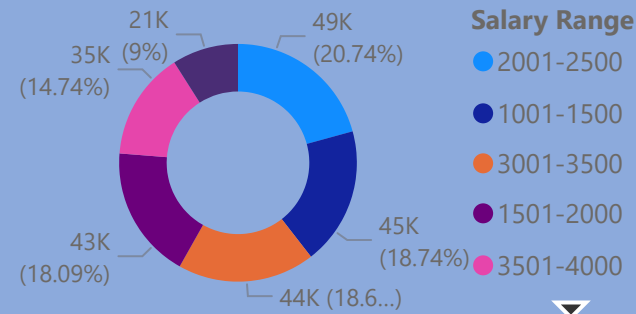


Headcount by Department



First Name	Last Name	Gender	Department	Monthly Salary
Abd Alruhmin	Hamj	Male	Account Management	2571
Abdalkrim	Fadal	Male	Account Management	841
Adnan	Alhusayn	Male	Account Management	2246
Ahmad	Alshamy	Male	Account Management	2077
Ahmad	Shakir	Male	Account Management	1693
Ahmad	Zayd	Male	Account Management	2042
Alaa	Alrifaei	Female	Account Management	2334
Total				1424991

Employees Count by Salary Range



Year

All

Department

All

Monthly salary

All

Employee Rating

All

Overtime

All

No of Years

All