

Credit Card Transaction Report

Revenue

57M

Interest

8M

Transaction Amt

46M

Transactions

667K

Card_category Revenue Transaction_amt Interest_earned

Blue	47188612	37840749	6614173
Silver	5659109	4647596	821923
Gold	2533682	2091362	384755
Platinum	1135608	953314	161629
Total	56517011	45533021	7982480

Q4

Q3

Q2

Q1

Week Start Date

All

F

M

Low

Med

High

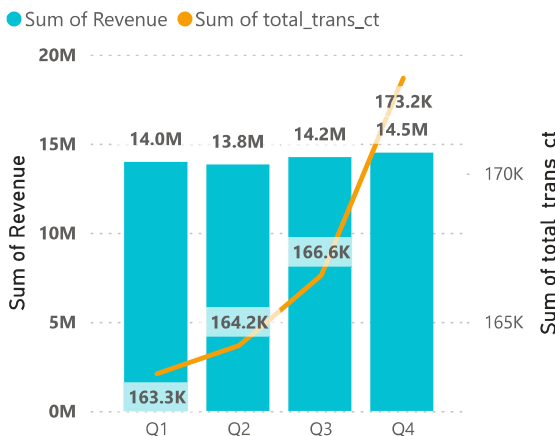
Gold

Blue

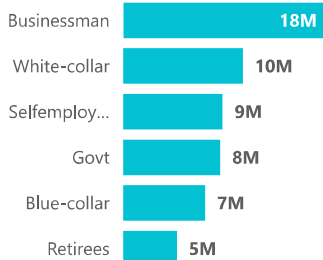
Silver

Platinum

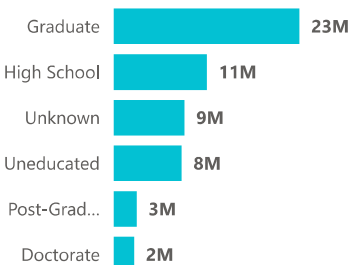
QTR Revenue and Total_trans_ct



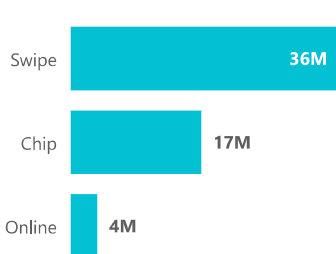
Revenue by Job



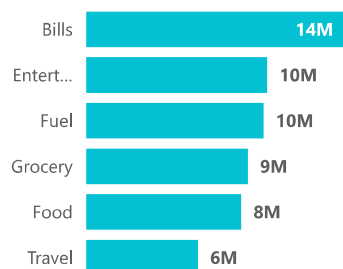
Revenue by Education



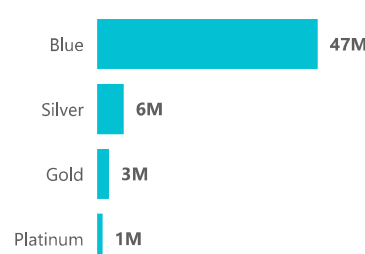
Revenue by Chip



Revenue by Expenditure Type



Revenue by Credit Card Types



Credit Card Customer Report

Revenue

57M

Interest

8M

Income

588M

CSS

3.19

Q4

Q3

Q2

Q1

Week Start Date

All

M

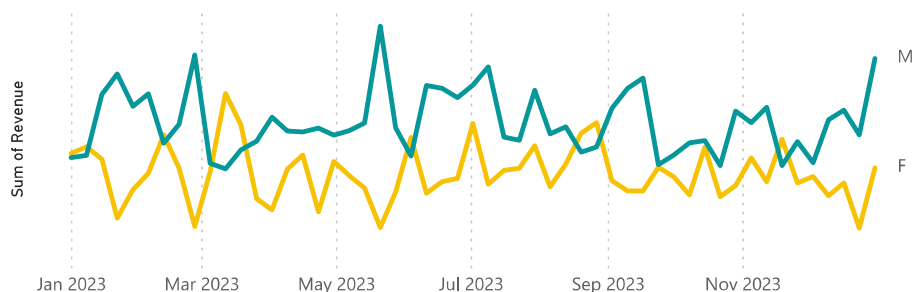
F

Swipe

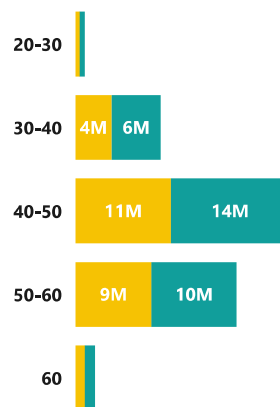
Online

Chip

Revenue by Week and gender



Revenue by Age Group



Customer_job	Revenue	Interest_earned	Sum of income
--------------	---------	-----------------	---------------

Businessman	17697472	2584604	190350431
-------------	----------	---------	-----------

White-collar	10283124	1464691	105618475
--------------	----------	---------	-----------

Govt	8335534	1182231	90834727
------	---------	---------	----------


Selfemployed	8542826	1141510	77659931
--------------	---------	---------	----------

Blue-collar	7040606	967751	73516911
-------------	---------	--------	----------

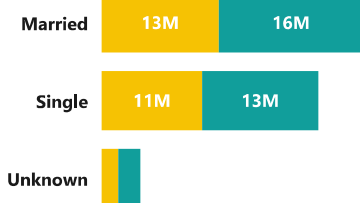
Retirees	4617448	641692	49619308
----------	---------	--------	----------

Total	56517011	7982480	587599783
--------------	-----------------	----------------	------------------

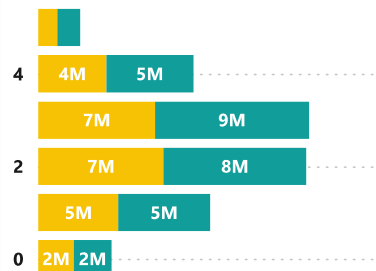
Revenue by Income Group



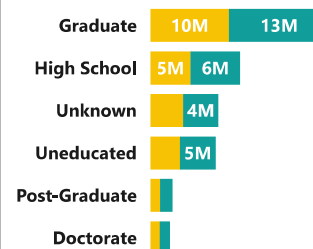
Revenue by Martial Status



Revenue by Dependent



Revenue by Education



Top 5 States

