

## Credit card Customer Report

week\_start\_date

31 December 2023

Income

12M

CSS

3.49

Revenue

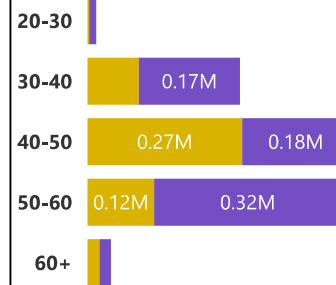
1.2M

Q4

customer_job	Sum of income	Sum of interest_earned	Sum of Revenue
Businessman	3390512	45214	3,09,640
Selfemployeed	2346643	21769	2,81,069
Govt	2060738	22214	2,23,832
White-collar	1688420	23617	1,68,468
Blue-collar	1254753	14951	1,36,328
Retirees	944278	11333	82,264
<b>Total</b>	<b>11685344</b>	<b>139098</b>	<b>12,01,601</b>

### Revenue by Age Group

gender ● F ● M



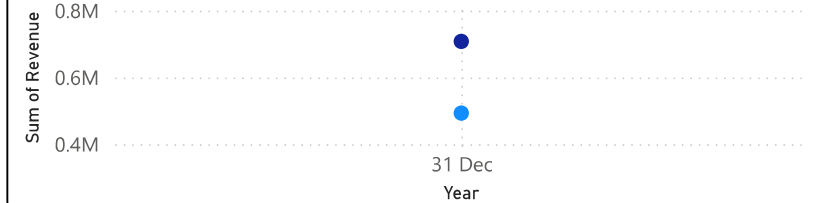
Online

Swipe

Chip

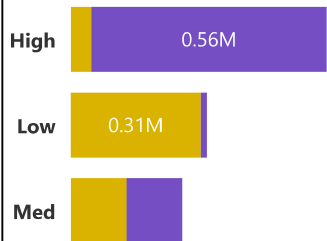
### Sum of Revenue by Year, Quarter, Month, Day and gender

gender ● F ● M



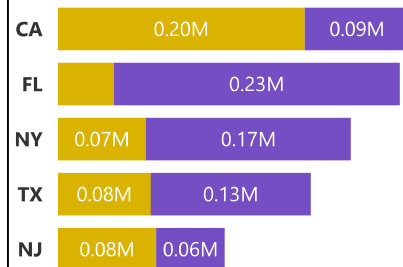
### Revenue by Income

gender ● F ● M



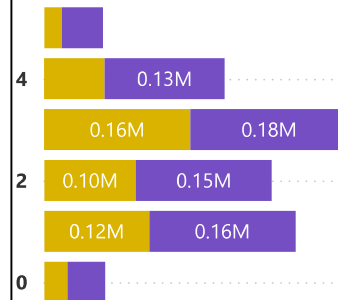
### Tpo 5 states

gender ● F ● M



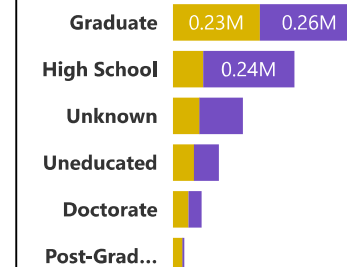
### Revenue by dependent

gender ● F ● M



### Revenue by Education

gender ● F ● M



### Revenue by Marital Status

gender ● F ● M

