



ELECTRIC VEHICAL ANALYSIS

Total Vehicles

150.42K

Avg Electric Range

67.83

BEV Vehicles

117K

% of Total

78%

PHEV Vehicles

34K

% of Total

22%

FILTER PANEL

City

All

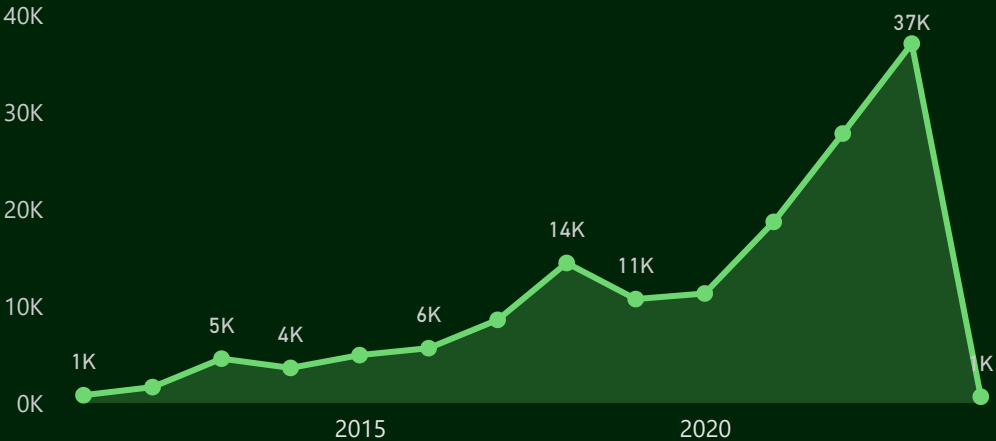
Electric Utility

All

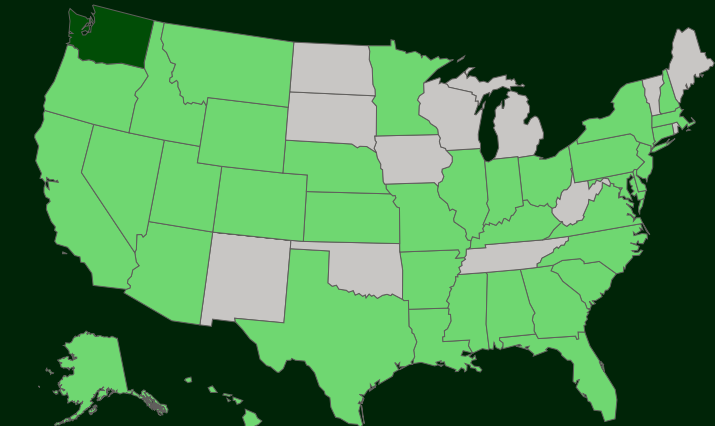
Electric Utility Type

All

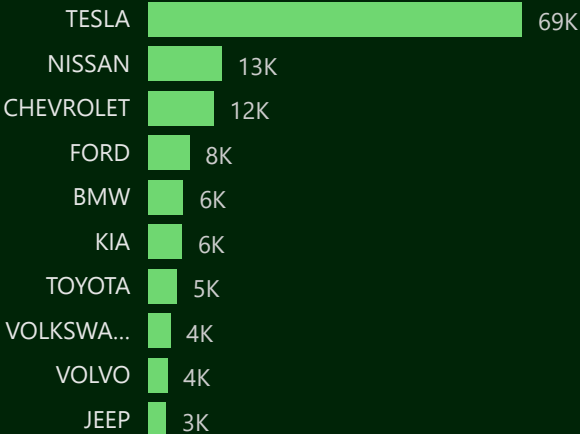
Total Vehicals by Model Year



Total Vehicles by State

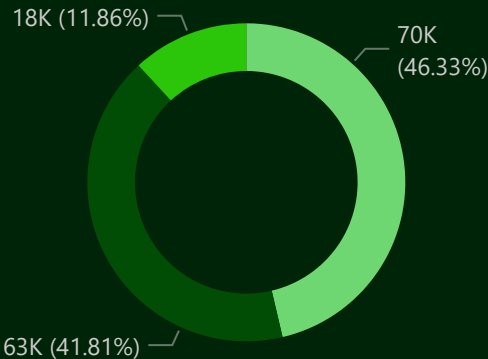


Total Vehicals by Make



Total Vehicals by Vehicles (CAFV) Eligibility

● Eligibility unkn... ● Clean Altern... ● Not eligibl...



Total Vehicals by Model

MODEL Y	LEAF	MO...
29K	13K	8K
MODEL 3	BOLT EV	ID.4
28K	6K	3K
	MODEL X	NIRO
	VOLT	PAC...