

Hotel Revenue & Reservation Status Analysis

Year, Quarter,...
All

country
All

hotel
All

\$10.23M

Revenue

\$104.47

Average ADR

367.78K

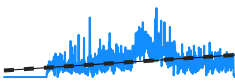
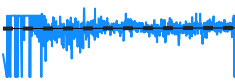
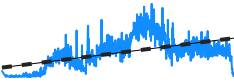
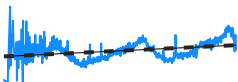
Total Nights

25.81%

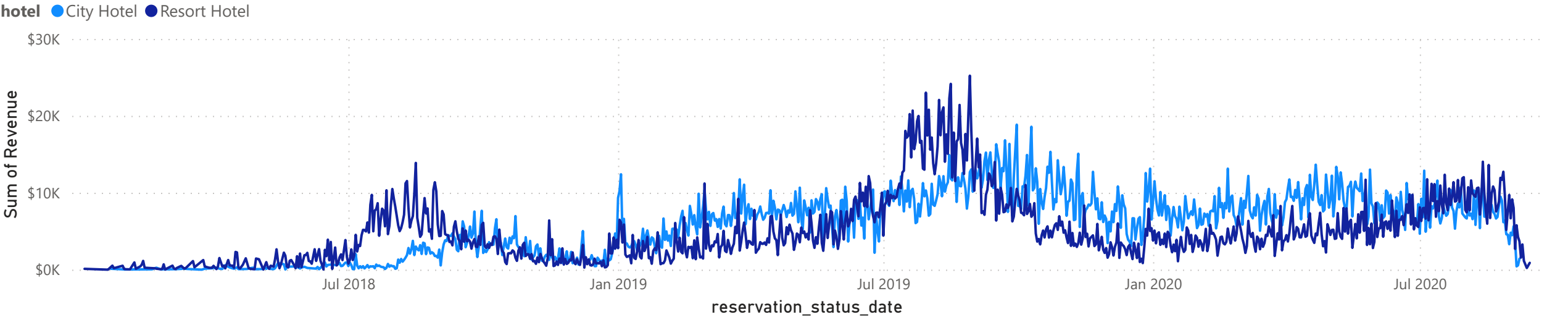
Average Discount

8.69K

Car Parking Spaces



Revenue by Reservation Status Date and Hotel Type



Year	Revenue	Required Car Parking Spaces	Parking Percentage
2018	\$1,227,653.51	1,283.00	2.49%
City Hotel	\$425,283.06	185.00	0.95%
Resort Hotel	\$802,370.46	1,098.00	3.43%
2019	\$5,490,161.46	5,161.00	2.50%
City Hotel	\$3,035,949.01	1,384.00	1.29%
Resort Hotel	\$2,454,212.44	3,777.00	3.80%
2020	\$3,512,222.13	2,248.00	2.05%
City Hotel	\$2,023,758.28	532.00	0.88%
Resort Hotel	\$1,488,463.84	1,716.00	3.51%
Total	\$10,230,037.09	8,692.00	2.36%

Revenue by hotel

