

# Credit Card Transaction Report

Date on week basis

All

gender

☐ F

☐ M

TOTAL REVENUE

55M

TRANSACTION

656K

TOTAL AMOUNT

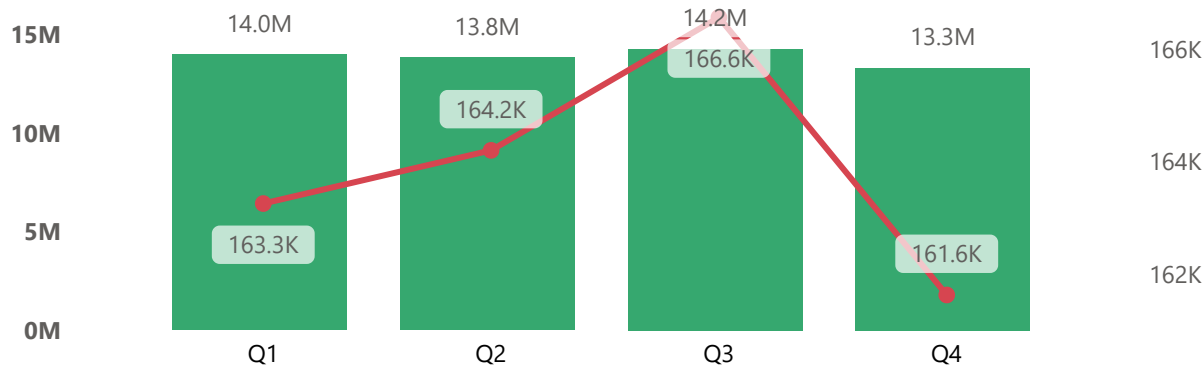
45M

TOTAL  
INTEREST

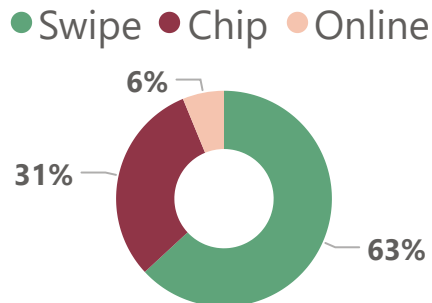
8M

QUARTER REVENUE AND TOTAL TRANS COUNT

Sum of revenue Sum of total\_trans\_ct



REVENUE



Blue

Chip

Q1

Gold

Q2

Platinum

Q3

Silver

Swipe

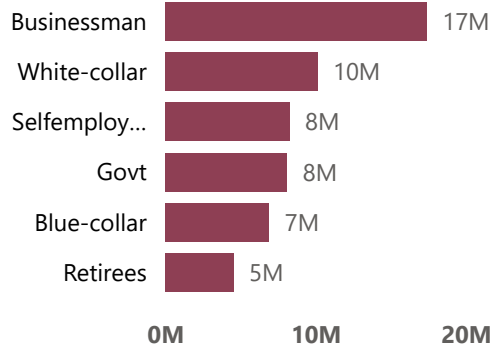
Q4

card_category	Sum of revenue	Sum of total_trans_amt	Sum of interest_earned
---------------	----------------	------------------------	------------------------

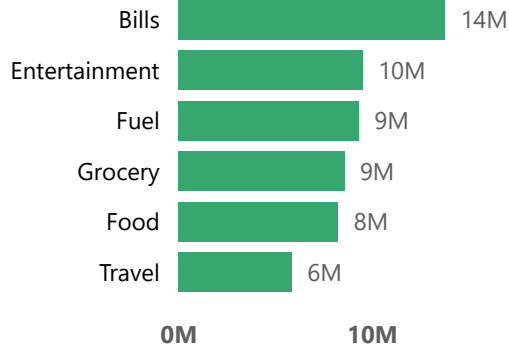
Blue	46139521	36957875	6495888
Gold	2454073	2024078	373784
Platinum	1135608	953314	161629
Silver	5586343	4586746	812081

Total	55315545	44522013	7843382
-------	----------	----------	---------

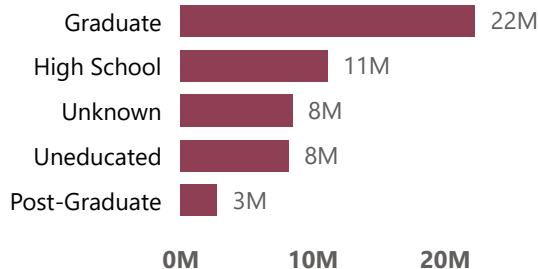
Revenue by JOB BASIS



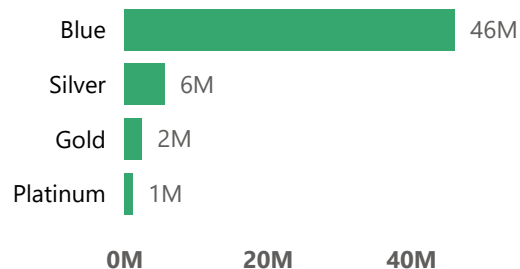
Revenue by Exp Type



Revenue by EDUCATION



Revenue by CARDCATEGORY



# CREDIT CARD CUSTOMER REPORT

Q4

Q3

Q2

Q1

- ☐ Blue
- ☐ Gold
- ☐ Platinum
- ☐ Silver

INCOME

576M

REVENUE

55M

INTEREST

8M

CUS.SAT

3.19

M

F

week\_start\_date

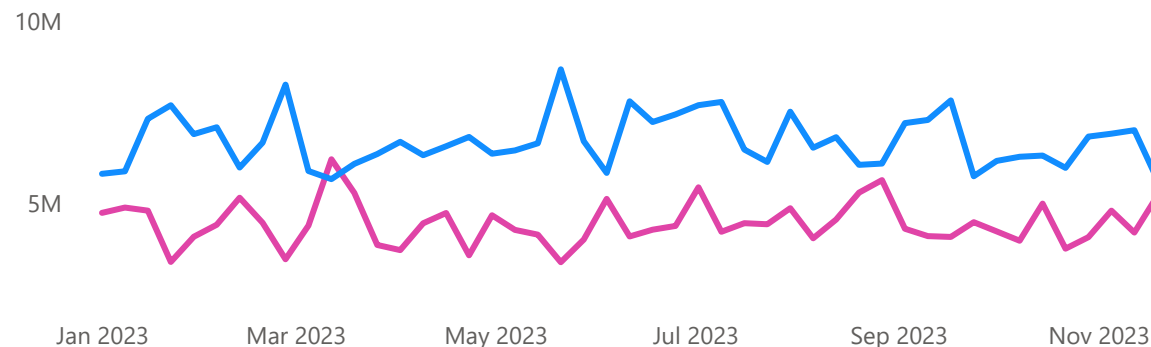
1/1/2023

12/24/2023

state

All

## Income by Gender



customer_job	Sum of revenue	Sum of income	Sum of interest_earned
--------------	----------------	---------------	------------------------

Blue-collar	6904307	72262158	952801
-------------	---------	----------	--------

Businessman	17387850	186959919	2539390
-------------	----------	-----------	---------

Govt	8111727	88773989	1160016
------	---------	----------	---------

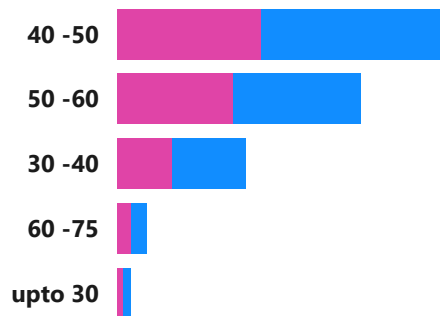
Retirees	4535195	48675030	630359
----------	---------	----------	--------

Selfemployed	8261781	75313288	1119742
--------------	---------	----------	---------

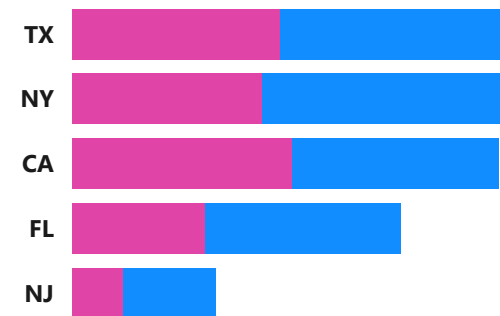
White-collar	10114685	103930055	1441074
--------------	----------	-----------	---------

<b>Total</b>	<b>55315545</b>	<b>575914439</b>	<b>7843382</b>
--------------	-----------------	------------------	----------------

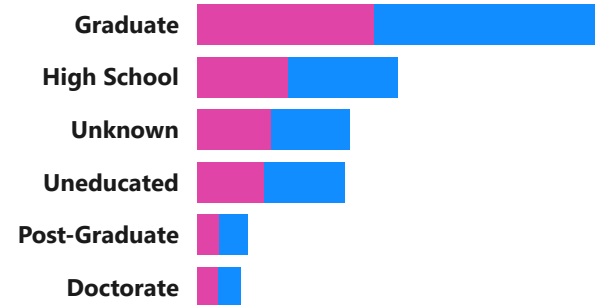
## REVENUE BY AGEGROUP



## TOP 5 STATES BY REVENUE



## Revenue by EDUCATION



## Revenue by customerjob

