





# HDFC Remittance Instructions

Transfer money easily to your Vested account.

## Step 1: Log in to the [HDFC NetBanking portal](#).



bank aapki  
mutthi mein



bank at your  
fingertips

### NetBanking Login

User ID / Customer ID


[Continue](#)

([View Demo](#)) [Forgot Customer ID?](#)

New to NetBanking ? [View Demo](#)

Credit Card Holders  
(if you do not hold HDFC Bank account) [Continue](#)

Retail Loan Customers  
for online loan account access  
(if you do not hold HDFC Bank account) [Continue](#)




powered by Symantec

ABOUT SSL CERTIFICATES


### #ForgetCash...Go Digital!

Use NetBanking for all your day-to-day needs




#### Transfer Money

Pay your maid's, driver's salary, society maintenance or transfer money to your friends & family through NEFT, RTGS or IMPS.  
[Know More](#)



#### Pay Bills

Pay your electricity, mobile, gas, water & DTH bills. Recharge your pre-paid mobile number.  
[Know More](#)



#### Shop Online

Shop online for fashion, food, travel & entertainment.  
[Know More](#)

Dear customer, your security is important for us. We request you to kindly go through and keep in mind the following measures while logging on to Netbanking. [Click here](#)



## Step 2: Select “Funds Transfer”.

NetBanking  
**HDFC BANK**  
*Preferred*

WELCOME, ROHIT  
Last Log in: Oct 28 2020 6:21 P.M. IST

SmartBuy Personalize User ID Insta Alerts SMS Banking Registration Contact Us

Change Password Update Contact Details Logout

Accounts **Funds Transfer** BillPay & Recharge Cards Demat Mutual Fund Insurance Loans Offers

**Funds Transfer**

Transact ▶

Enquire ▶


Request ▶


Introducing HDFC Bank **FLEXIPAY**. Shop Now, Pay Later


Your pre-approved limit: ₹10000.00

[Check details>>>](#)

Select Transaction Type

  
Transfer within the bank  
(Re. 1 Onwards)  
[View Demo](#)  
[Go](#)

  
IMPS P2A - Instant Transfer  
(365 days, 24X7)  
(Re. 1 Onwards)  
(IMPS- Account No. )  
[View Demo](#)  
[Go](#)

  
Transfer to other bank (NEFT)  
(Also for Credit Cards Payment)  
(Re. 1 Onwards)  
[View Demo](#)  
[Go](#)



## Step 3: Select "Request".

The screenshot displays the HDFC Bank NetBanking interface. At the top, the header includes the NetBanking logo, the user's name (WELCOME, ROHIT), the last login time (Oct 28 2020 6:21 P.M. IST), and links for SmartBuy, Personalize User ID, Insta Alerts, SMS Banking Registration, and Contact Us. Below the header, there are navigation tabs for Accounts, Funds Transfer, BillPay & Recharge, Cards, Demat, Mutual Fund, Insurance, Loans, and Offers. The 'Funds Transfer' tab is active, and its sub-menu is open, showing options for Transact, Enquire, and Request. The 'Request' option is highlighted with a blue border and a blue arrow pointing to it from the 'Step 3: Select "Request"' text. Below the 'Request' option, there is a promotional banner for 'Introducing HDFC Bank FLEXIPAY. Shop Now, Pay Later' with a pre-approved limit of ₹10000.00 and a 'Check details>>>' button. At the bottom, there are three transaction type options: 'Transfer within the bank (Re. 1 Onwards)', 'IMPS P2A - Instant Transfer (365 days, 24X7) (Re. 1 Onwards) (IMPS- Account No. )', and 'Transfer to other bank (NEFT) (Also for Credit Cards Payment) (Re. 1 Onwards)'. Each option has a 'View Demo' link and a 'Go' button.

NetBanking  
**HDFC BANK**  
*Preferred*

WELCOME, ROHIT  
Last Log in: Oct 28 2020 6:21 P.M. IST

SmartBuy Personalize User ID Insta Alerts SMS Banking Registration Contact Us

Change Password Update Contact Details Logout

Accounts **Funds Transfer** BillPay & Recharge Cards Demat Mutual Fund Insurance Loans Offers

**Funds Transfer**

Transact ▶

Enquire ▶


**Request** ▶


Introducing HDFC Bank **FLEXIPAY**. Shop Now, Pay Later


Your pre-approved limit: **₹10000.00**

[Check details>>>](#)

Select Transaction Type

  
Transfer within the bank  
(Re. 1 Onwards)  
[View Demo](#)  
[Go](#)

  
IMPS P2A - Instant Transfer  
(365 days, 24X7)  
(Re. 1 Onwards)  
(IMPS- Account No. )  
[View Demo](#)  
[Go](#)

  
Transfer to other bank (NEFT)  
(Also for Credit Cards Payment)  
(Re. 1 Onwards)  
[View Demo](#)  
[Go](#)



## Step 4: Select “Add a Beneficiary”.

Note: This is a one-time process if you are funding through HDFC NetBanking for the first time. If you have previously transferred with HDFC NetBanking, skip this and go to page 14.

The screenshot displays the HDFC NetBanking interface. At the top, the header includes the NetBanking logo, HDFC BANK logo, and a welcome message for Rohit. The main navigation bar features links for Accounts, Funds Transfer, BillPay & Recharge, Cards, Demat, Mutual Fund, Insurance, Loans, and Offers. The 'Funds Transfer' section is active, showing a sidebar with options: Transact, Enquire, Request, Change Image and Message, Change Question Answers, Add a Beneficiary (highlighted), View/Delete Standing Instructions, and Modify TPT Limit. The main content area features a promotional banner for 'FESTIVE TREATS' and a 'Select Transaction Type' section with six options: Transfer within the bank, IMPS P2A - Instant Transfer, Transfer to other bank (NEFT), Transfer to other bank (RTGS), IMPS P2P - Instant Transfer, and Transfer to eCMS Account.

**NetBanking**  
**HDFC BANK**  
*Preferred*

WELCOME, ROHIT  
Last Log In: Oct 28 2020 6:21 P.M. IST

Change Password Update Contact Details Logout

Accounts **Funds Transfer** BillPay & Recharge Cards Demat Mutual Fund Insurance Loans Offers

**Funds Transfer**

- Transact
- Enquire
- Request
- Change Image and Message
- Change Question Answers
- Add a Beneficiary**
- View/Delete Standing Instructions
- Modify TPT Limit

**FESTIVE TREATS**  
Use your Credit Card 2919 for ₹75000 during 2<sup>nd</sup>-31<sup>st</sup> October and get a voucher worth ₹1000 from:  
Day-to-day spends get rewarding  
amazon.in bigBasket BIG BAZAAR Flipkart  
Tell me more>>

**Select Transaction Type**

- Transfer within the bank**  
(Re. 1 Onwards)  
[View Demo](#)  
Go
- IMPS P2A - Instant Transfer**  
(365 days, 24X7)  
(Re. 1 Onwards)  
(IMPS- Account No. )  
[View Demo](#)  
Go
- Transfer to other bank (NEFT)**  
(Also for Credit Cards Payment)  
(Re. 1 Onwards)  
[View Demo](#)  
Go
- Transfer to other bank (RTGS)**  
(Rs. 2 Lacs Onwards)  
[View Demo](#)
- IMPS P2P - Instant Transfer**  
(365 days, 24X7)  
(IMPS- Mobile No. )  
[View Demo](#)
- Transfer to eCMS Account**  
(Virtual Account)  
(Re.1 to Rs.10 Lacs per day )



## Step 5: Scroll down and select “RemitNow”.

**NetBanking**  
**HDFC BANK**  
*Preferred*

WELCOME, ROHIT  
Last Log in: Oct 28 2020 6:21 P.M. IST

[Change Password](#) [Update Contact Details](#) [Logout](#)

[Accounts](#) **[Funds Transfer](#)** [BillPay & Recharge](#) [Cards](#) [Demat](#) [Mutual Fund](#) [Insurance](#) [Loans](#) [Offers](#)

**Funds Transfer**

- Transact
- Enquire
- Request
- Change Image and Message
- Change Question Answers
- Add a Beneficiary
- View/Delete Standing Instructions
- Modify TPT Limit
- Repatriation of Funds (Add Beneficiary)
- Digital Certificate Registration

**Select Transaction Type** [View Demo](#)

[Transfer within the bank](#)  
(Re. 1 Onwards)

[Go](#)

[Transfer to other bank \(NEFT/RTGS/IMPS\)](#)  
(Also for Credit Cards Payment)

[Go](#)

[Transfer to eCMS Account](#)  
(Virtual Account)  
( Re.1 to Rs.10 Lacs per day )

[Go](#)

[RemitNow](#)  
( Foreign Outward Remittance for Resident individuals only )  
( Upto 12,500 USD equivalent per remittance )

[Go](#)

[Cardless Cash Withdrawal](#)

[Go](#)

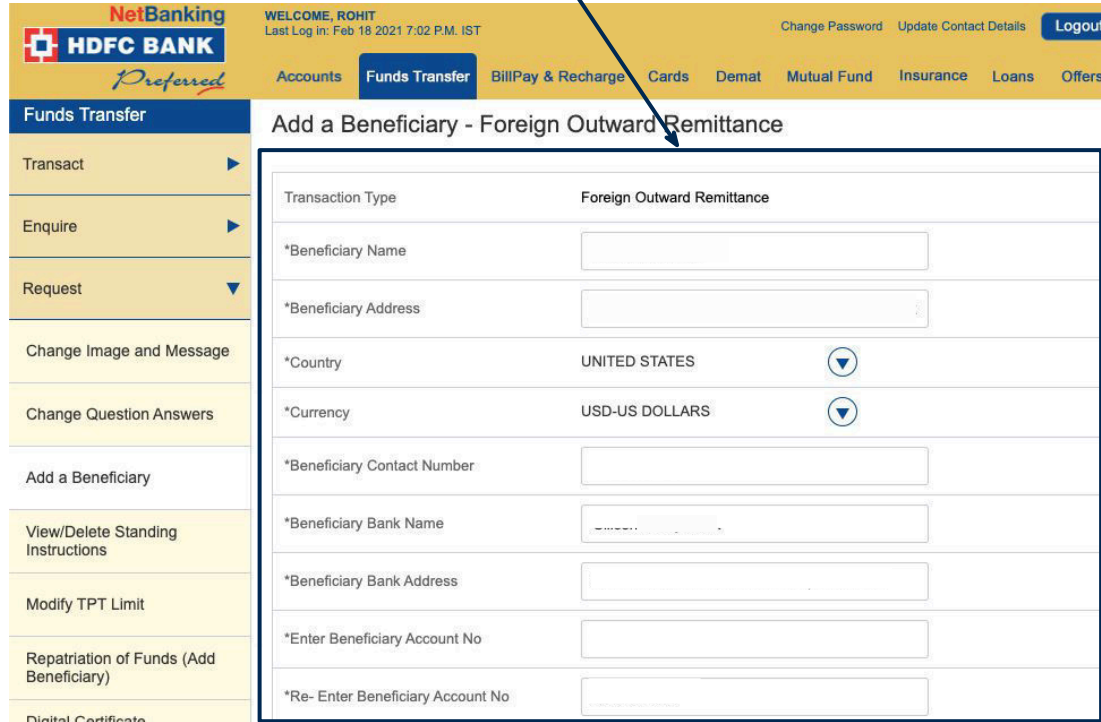
**Note:**

- Beneficiary activation takes 30 minutes post being added / modified.
- For newly added Beneficiary, please note:
  - NEFT/Within Bank - A maximum of Rs. 50,000 (in full or parts) can be transferred to that beneficiary in the first 24 hours post addition.
  - RTGS (transfer for amount > 2 lacs) - This mode of transfer is allowed only post 24 hours of beneficiary addition.
  - IMPS P2A - A maximum of Rs. 25,000 (in full or parts) can be transferred to that beneficiary in the first 24 hours post addition.



## Step 6: Add beneficiary details (refer to next page).

Note: Fields marked \* are mandatory.



The screenshot displays the HDFC Bank NetBanking interface. The top navigation bar includes the NetBanking logo, user information (WELCOME, ROHIT, Last Log in: Feb 18 2021 7:02 P.M. IST), and links for Change Password, Update Contact Details, and Logout. Below this is a secondary navigation bar with tabs for Accounts, Funds Transfer (selected), BillPay & Recharge, Cards, Demat, Mutual Fund, Insurance, Loans, and Offers. A left sidebar contains a 'Funds Transfer' menu with options: Transact, Enquire, Request, Change Image and Message, Change Question Answers, Add a Beneficiary, View/Delete Standing Instructions, Modify TPT Limit, Repatriation of Funds (Add Beneficiary), and Digital Certificate. The main content area is titled 'Add a Beneficiary - Foreign Outward Remittance'. The form contains the following fields:

Transaction Type		Foreign Outward Remittance
*Beneficiary Name	<input type="text"/>	
*Beneficiary Address	<input type="text"/>	
*Country	UNITED STATES	▼
*Currency	USD-US DOLLARS	▼
*Beneficiary Contact Number	<input type="text"/>	
*Beneficiary Bank Name	<input type="text"/>	
*Beneficiary Bank Address	<input type="text"/>	
*Enter Beneficiary Account No	<input type="text"/>	
*Re- Enter Beneficiary Account No	<input type="text"/>	



## Beneficiary details

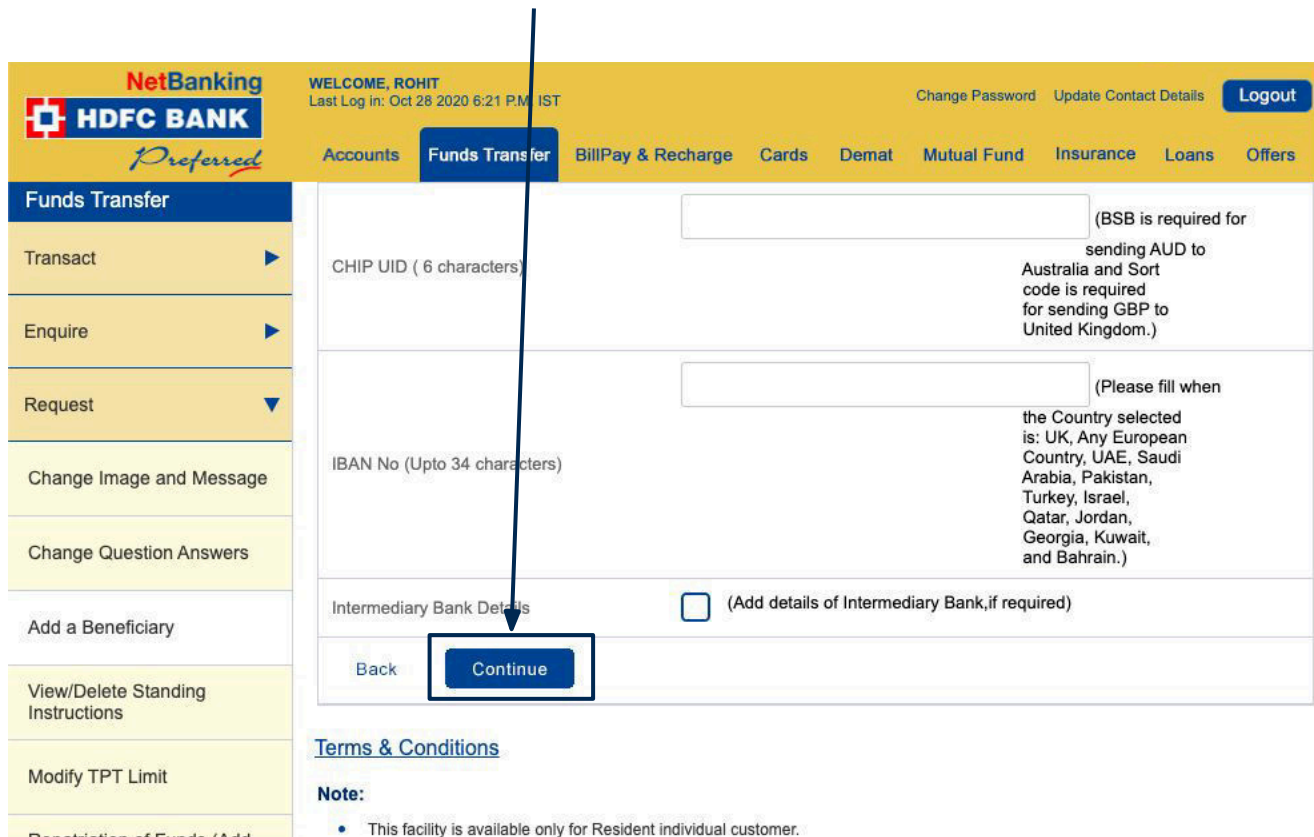
- Beneficiary Name: **DriveWealth**
- Beneficiary's Address: **7697 Bernardo Course, Suite 887, Carmellastad, MD, 33487**
- Country: **USA**
- Currency: **USD**
- Beneficiary Contact Number: **8004612680**
- Bank Name: **JPMorgan Chase Bank National Association**
- Beneficiary Bank Address: **383 Madison Ave, New York, NY, 10017**
- Beneficiary Account Number: **8506768041**
- SWIFT Code: **CHASUS33**
- ABA#: **021000021 (or routing number)**
- Please keep the CHIP UID and IBAN No. fields blank.

Note: [DriveWealth](#) is the broker partner that Vested has partnered with.





## Step 7: Select “Continue” once all details are filled.



**NetBanking**  
**HDFC BANK**  
*Preferred*

WELCOME, ROHIT  
Last Log in: Oct 28 2020 6:21 P.M. IST

Change Password Update Contact Details **Logout**

Accounts **Funds Transfer** BillPay & Recharge Cards Demat Mutual Fund Insurance Loans Offers

**Funds Transfer**

- Transact ▶
- Enquire ▶
- Request ▼
- Change Image and Message
- Change Question Answers
- Add a Beneficiary
- View/Delete Standing Instructions
- Modify TPT Limit
- Registration of Funds (Add)

CHIP UID ( 6 characters)  (BSB is required for sending AUD to Australia and Sort code is required for sending GBP to United Kingdom.)

IBAN No (Upto 34 characters)  (Please fill when the Country selected is: UK, Any European Country, UAE, Saudi Arabia, Pakistan, Turkey, Israel, Qatar, Jordan, Georgia, Kuwait, and Bahrain.)

Intermediary Bank Details ☐ (Add details of Intermediary Bank, if required)

Back **Continue**

[Terms & Conditions](#)

**Note:**

- This facility is available only for Resident individual customer.



## Step 8: Check the “Terms and Conditions” box and select “Confirm”.

WELCOME, KONTI  
Last Log In: Feb 18 2021 7:02 P.M. IST

Change Password Update Contact Details Logout

Accounts Funds Transfer BillPay & Recharge Cards Demat Mutual Fund Insurance Loans Offers

**Funds Transfer**

Transact ▶

Enquire ▶

Request ▼

Change Image and Message

Change Question Answers

Add a Beneficiary

View/Delete Standing Instructions

Modify TPT Limit

Beneficiary Account No

SWIFT Code

ABA Number

CHIP UID

IBAN No

Back Confirm

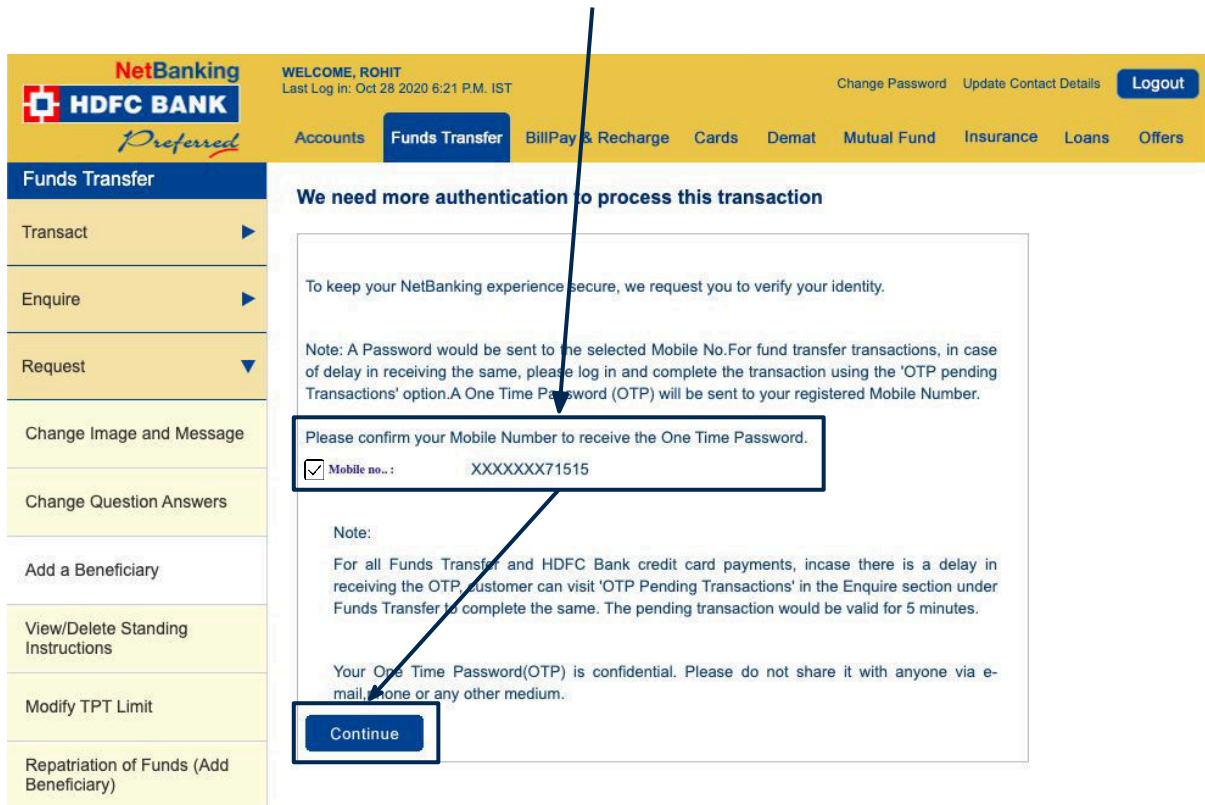
☒ I have read and accept the [Terms & Conditions](#) of the Bank.

**Note:**

- Online Forex Outward Remittance for resident individuals is permitted basis below limits.
- Maximum amount per transaction : USD 12,500 or equivalent.



## Step 9: Check the box to confirm your registered mobile number is correct and select "Continue".



**NetBanking**  
**HDFC BANK**  
*Preferred*

WELCOME, ROHIT  
Last Log In: Oct 28 2020 6:21 P.M. IST

Change Password Update Contact Details Logout

Accounts **Funds Transfer** BillPay & Recharge Cards Demat Mutual Fund Insurance Loans Offers

**Funds Transfer**

- Transact
- Enquire
- Request
- Change Image and Message
- Change Question Answers
- Add a Beneficiary
- View/Delete Standing Instructions
- Modify TPT Limit
- Repatriation of Funds (Add Beneficiary)

**We need more authentication to process this transaction**

To keep your NetBanking experience secure, we request you to verify your identity.

Note: A Password would be sent to the selected Mobile No. For fund transfer transactions, in case of delay in receiving the same, please log in and complete the transaction using the 'OTP pending Transactions' option. A One Time Password (OTP) will be sent to your registered Mobile Number.

Please confirm your Mobile Number to receive the One Time Password.

☒ Mobile no.: XXXXXXX71515

Note:

For all Funds Transfer and HDFC Bank credit card payments, in case there is a delay in receiving the OTP, customer can visit 'OTP Pending Transactions' in the Enquire section under Funds Transfer to complete the same. The pending transaction would be valid for 5 minutes.

Your One Time Password(OTP) is confidential. Please do not share it with anyone via e-mail, phone or any other medium.

**Continue**



## Step 10: An OTP will be sent to your mobile number. Enter the OTP and select "Continue".

**NetBanking**  
**HDFC BANK**  
*Preferred*

WELCOME, ROHIT  
Last Log In: Oct 28 2020 6:21 P.M. IST

[Change Password](#) [Update Contact Details](#) [Logout](#)

[Accounts](#) **[Funds Transfer](#)** [BillPay & Recharge](#) [Cards](#) [Demat](#) [Mutual Fund](#) [Insurance](#) [Loans](#) [Offers](#)

**Funds Transfer**

- Transact ▶
- Enquire ▶
- Request ▼
- Change Image and Message
- Change Question Answers
- Add a Beneficiary
- View/Delete Standing Instructions
- Modify TPT Limit
- Repatriation of Funds (Add Beneficiary)

**More authentication needed!**

**Please note:**

1. There will be multiple attempts made to deliver the OTP (One Time Password) successfully to you.
2. For customers having an Indian mobile number registered with the Bank, if the above attempts are unsuccessful, an IVR will be initiated on your registered mobile number.
3. For J&K customers, OTP will be sent only through IVR(Integrated Voice Recognition).

Please re-initiate the transaction, incase you do not receive the same.

Please input the OTP sent to your registered mobile number.

One Time Password

Your One Time Password(OTP) is confidential. Please do not share it with anyone via e-mail or phone or any other medium.

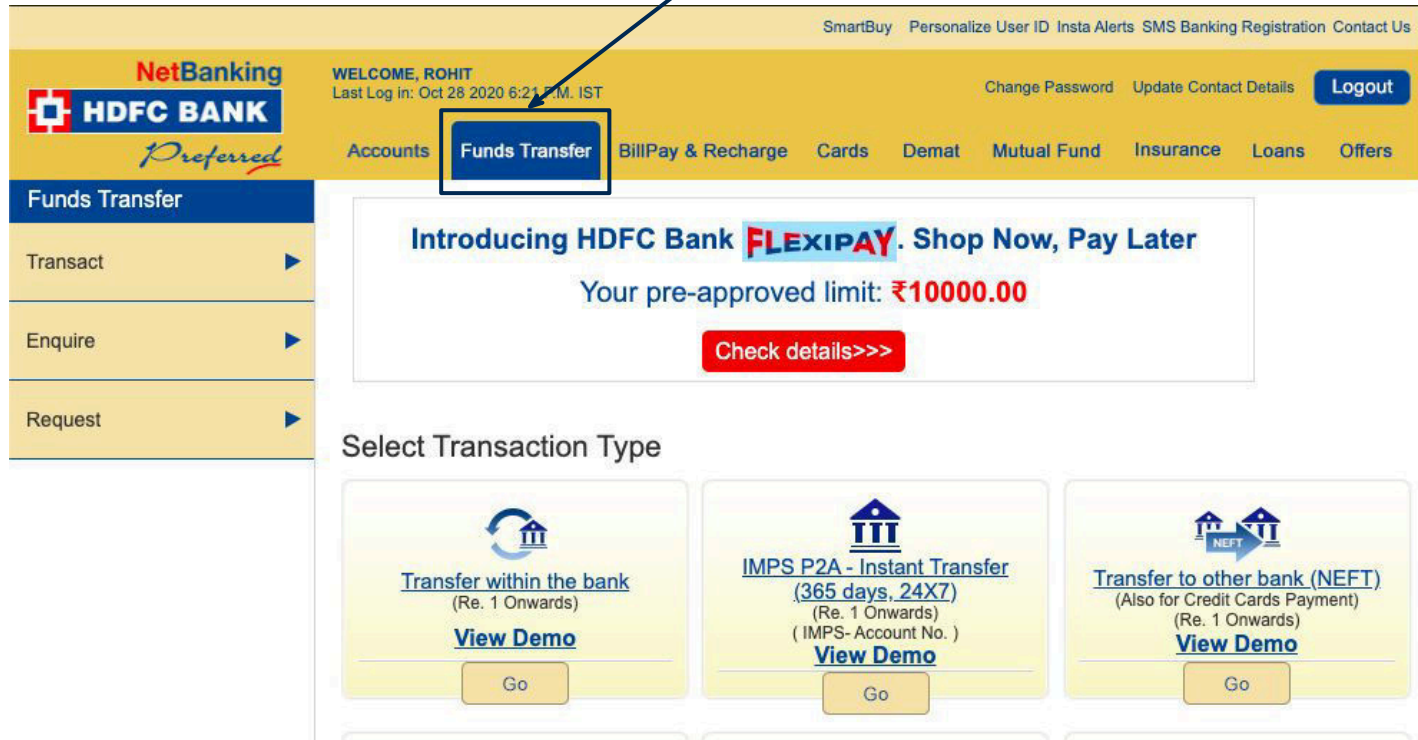
[Continue](#)



**It will take ~1 hour for the beneficiary to be added to your account.**



## Step 11: Log in to your NetBanking and select “Funds Transfer”.



The screenshot displays the HDFC Bank NetBanking interface. At the top, a yellow header bar contains the 'NetBanking' logo, the user's name 'WELCOME, ROHIT', and the last login time 'Last Log in: Oct 28 2020 6:21 P.M. IST'. To the right of the header are links for 'SmartBuy', 'Personalize User ID', 'Insta Alerts', 'SMS Banking Registration', and 'Contact Us'. Below the header, a navigation bar features a 'Logout' button and a list of services: 'Accounts', 'Funds Transfer' (highlighted with a blue box and an arrow), 'BillPay & Recharge', 'Cards', 'Demat', 'Mutual Fund', 'Insurance', 'Loans', and 'Offers'. On the left side, a vertical menu lists 'Funds Transfer', 'Transact', 'Enquire', and 'Request'. The main content area features a promotional banner for 'Introducing HDFC Bank FLEXIPAY. Shop Now, Pay Later' with a pre-approved limit of ₹10000.00 and a 'Check details>>>' button. Below the banner, the 'Select Transaction Type' section offers three options: 'Transfer within the bank (Re. 1 Onwards)' with a 'View Demo' link and a 'Go' button; 'IMPS P2A - Instant Transfer (365 days, 24X7) (Re. 1 Onwards) (IMPS- Account No.)' with a 'View Demo' link and a 'Go' button; and 'Transfer to other bank (NEFT) (Also for Credit Cards Payment) (Re. 1 Onwards)' with a 'View Demo' link and a 'Go' button.

NetBanking  
**HDFC BANK**  
*Preferred*

WELCOME, ROHIT  
Last Log in: Oct 28 2020 6:21 P.M. IST

SmartBuy Personalize User ID Insta Alerts SMS Banking Registration Contact Us


Change Password Update Contact Details **Logout**


Accounts **Funds Transfer** BillPay & Recharge Cards Demat Mutual Fund Insurance Loans Offers


**Funds Transfer**  
Transact  
Enquire  
Request

Introducing HDFC Bank **FLEXIPAY**. Shop Now, Pay Later  
Your pre-approved limit: **₹10000.00**  
**Check details>>>**

Select Transaction Type

  
Transfer within the bank  
(Re. 1 Onwards)  
[View Demo](#)  
**Go**

  
IMPS P2A - Instant Transfer  
(365 days, 24X7)  
(Re. 1 Onwards)  
(IMPS- Account No.)  
[View Demo](#)  
**Go**

  
Transfer to other bank (NEFT)  
(Also for Credit Cards Payment)  
(Re. 1 Onwards)  
[View Demo](#)  
**Go**



## Step 12: Scroll down and select “RemitNow”.

**NetBanking**  
**HDFC BANK**  
*Preferred*

WELCOME, ROHIT  
Last Log in: Oct 28 2020 6:21 P.M. IST

Change Password Update Contact Details **Logout**

Accounts **Funds Transfer** BillPay & Recharge Cards Demat Mutual Fund Insurance Loans Offers

**Funds Transfer**

Transact ▶

Enquire ▶

Request ▶

**View Demo**  
Go

(IMPS- Account No.)  
**View Demo**  
Go

(RTGS- Amounts)  
**View Demo**  
Go

**Transfer to other bank (RTGS)**  
(Rs. 2 Lacs Onwards)  
**View Demo**  
Go

**IMPS P2P - Instant Transfer**  
(365 days, 24X7)  
(IMPS- Mobile No.)  
**View Demo**  
Go

**Transfer to eCMS Account**  
(Virtual Account)  
( Re.1 to Rs.10 Lacs per day )  
Go

**RemitNow**  
( Foreign Outward Remittance for Resident individuals only )  
( Upto 12,500 USD equivalent per remittance )  
Go

**Cardless Cash Withdrawal**  
Go

**Note:**

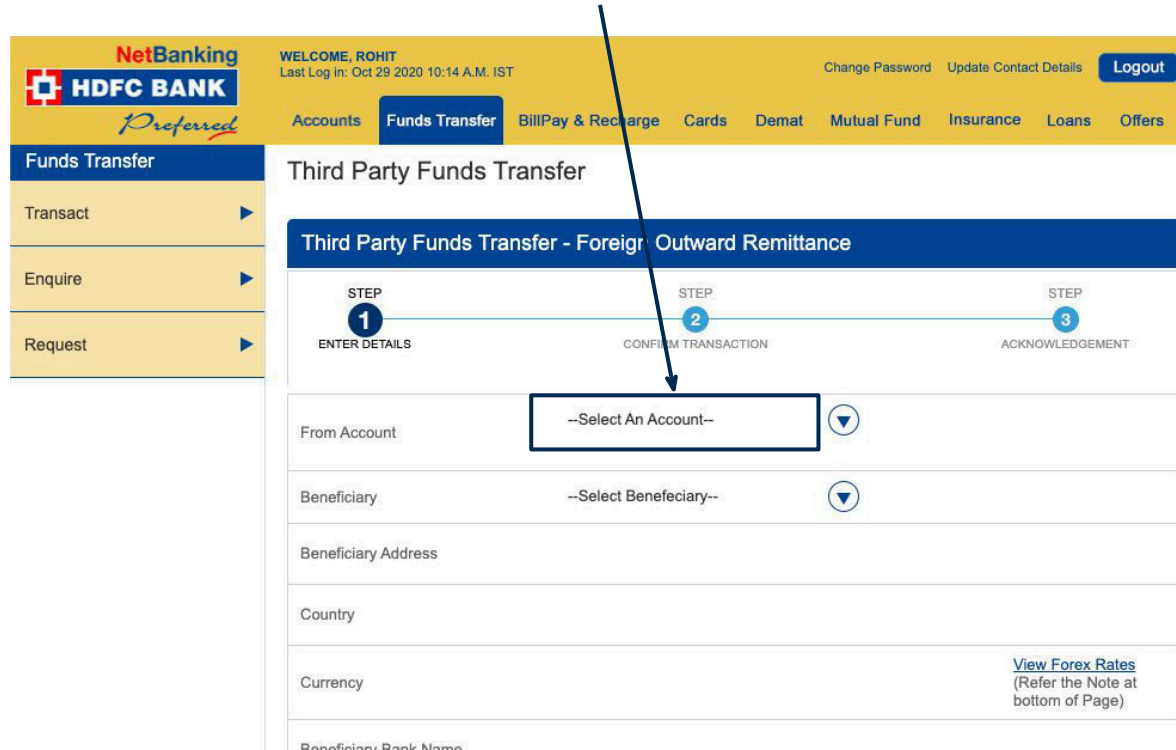
- The Bank shall not be responsible for fraudulent online transactions through improper disclosure of confidential details by you.



## Step 13: Under the account dropdown, select your personal bank account.

(Note: The name on your selected bank account should be an exact match with your Vested account.

Please contact us at [help@vestedfinance.co](mailto:help@vestedfinance.co) if the information does not match)



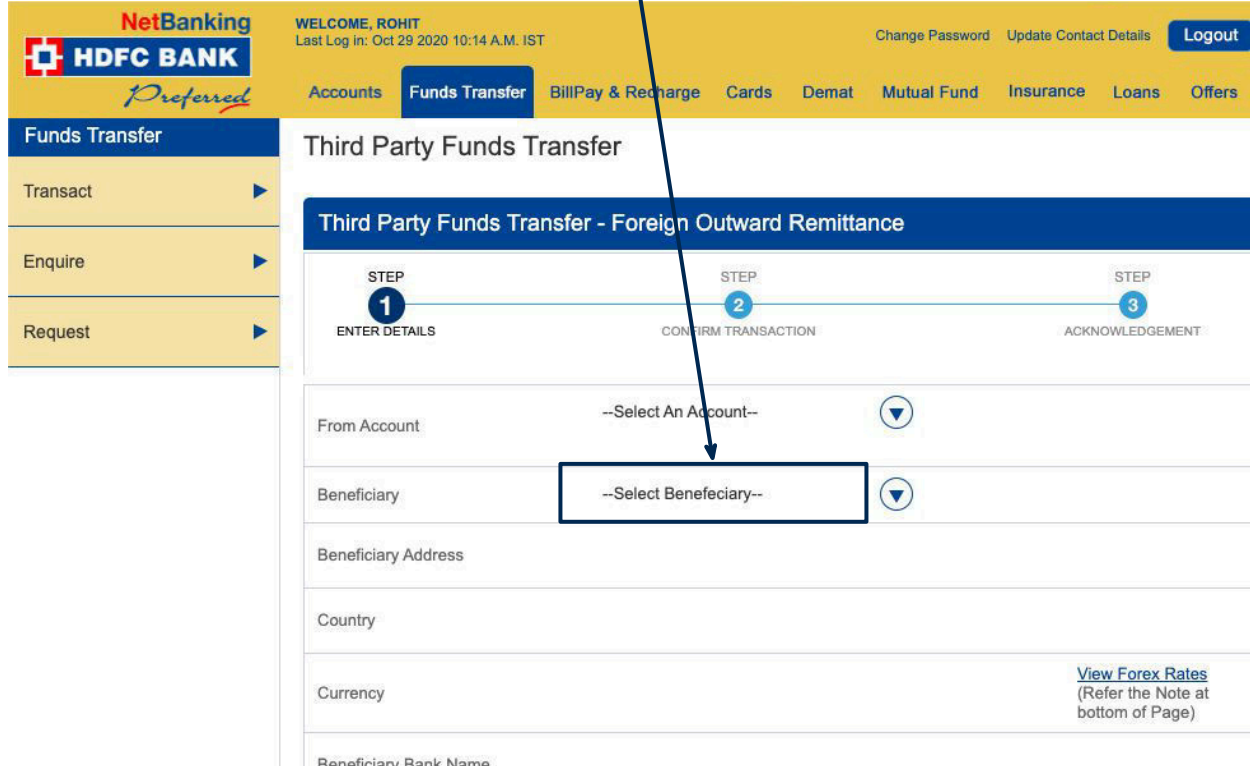
The screenshot displays the HDFC Bank NetBanking interface. The top navigation bar includes the 'NetBanking' logo, the user's name 'WELCOME, ROHIT', the last login time 'Last Log in: Oct 29 2020 10:14 A.M. IST', and links for 'Change Password', 'Update Contact Details', and 'Logout'. The main menu features 'Accounts', 'Funds Transfer', 'BillPay & Recharge', 'Cards', 'Demat', 'Mutual Fund', 'Insurance', 'Loans', and 'Offers'. The 'Funds Transfer' section is expanded, showing 'Transact', 'Enquire', and 'Request'. The 'Third Party Funds Transfer' page is active, with a sub-header 'Third Party Funds Transfer - Foreign Outward Remittance'. A progress bar indicates three steps: 'STEP 1 ENTER DETAILS', 'STEP 2 CONFIRM TRANSACTION', and 'STEP 3 ACKNOWLEDGEMENT'. The 'From Account' dropdown menu is highlighted with a black box and contains the text '--Select An Account--'. Other fields include 'Beneficiary', 'Beneficiary Address', 'Country', 'Currency', and 'Beneficiary Bank Name'. A link 'View Forex Rates (Refer the Note at bottom of Page)' is also visible.





## Step 14: Select DriveWealth as the beneficiary.

Note: The beneficiary details will be auto-populated.



**NetBanking**  
**HDFC BANK**  
*Preferred*

WELCOME, ROHIT  
Last Log in: Oct 29 2020 10:14 A.M. IST

Change Password Update Contact Details **Logout**

Accounts **Funds Transfer** BillPay & Recharge Cards Demat Mutual Fund Insurance Loans Offers

**Funds Transfer**

Transact ▶

Enquire ▶

Request ▶

### Third Party Funds Transfer

#### Third Party Funds Transfer - Foreign Outward Remittance

STEP 1 STEP 2 STEP 3  
ENTER DETAILS CONFIRM TRANSACTION ACKNOWLEDGEMENT

From Account --Select An Account-- ▼

Beneficiary **--Select Beneficiary--** ▼

Beneficiary Address

Country

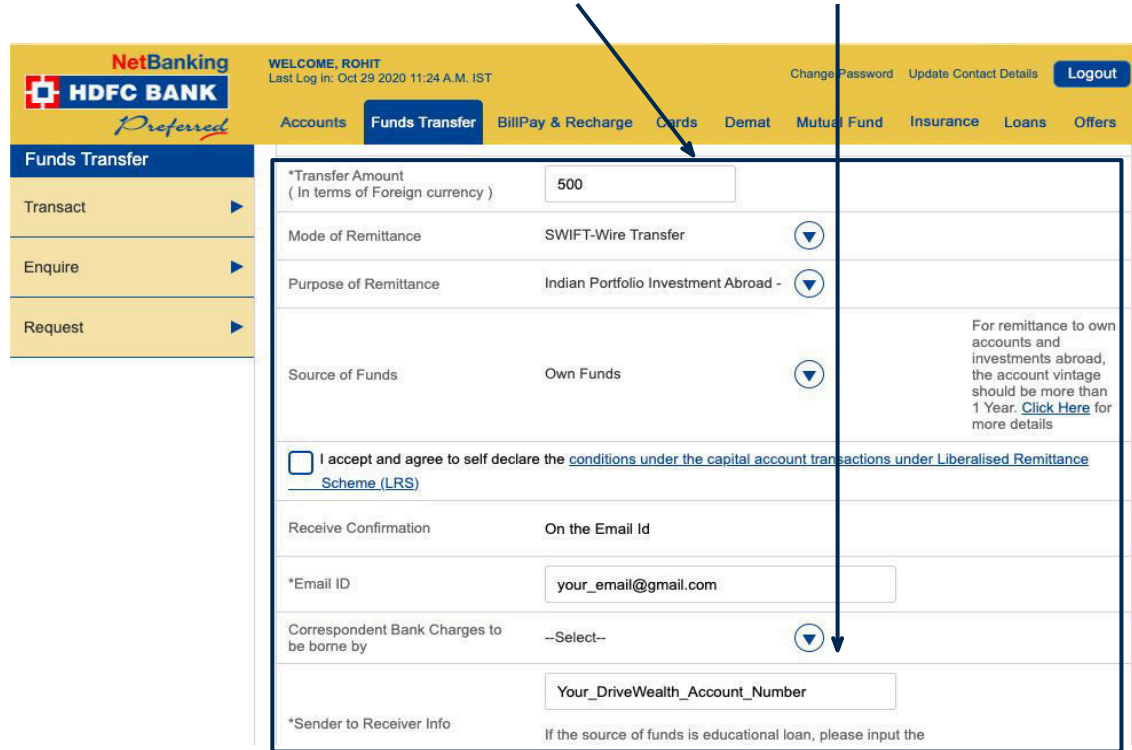
Currency [View Forex Rates](#)  
(Refer the Note at bottom of Page)

Beneficiary/ Bank Name



## Step 15: Enter the rest of the details (refer to next page).

Note: You will find your dynamically generated Drivewealth Account number on the next page of this PDF, alternatively you can also find it under the profile section in the Vested product



**NetBanking**  
**HDFC BANK**  
*Preferred*

WELCOME, ROHIT  
Last Log in: Oct 29 2020 11:24 A.M. IST

Change Password Update Contact Details Logout

Accounts **Funds Transfer** BillPay & Recharge Cards Demat Mutual Fund Insurance Loans Offers

**Funds Transfer**

Transact ▶

Enquire ▶

Request ▶

\*Transfer Amount  
( In terms of Foreign currency ) 500

Mode of Remittance SWIFT-Wire Transfer ▼

Purpose of Remittance Indian Portfolio Investment Abroad - ▼

Source of Funds Own Funds ▼

☐ I accept and agree to self declare the [conditions under the capital account transactions under Liberalised Remittance Scheme \(LRS\)](#)

Receive Confirmation On the Email Id

\*Email ID your\_email@gmail.com

Correspondent Bank Charges to be borne by --Select-- ▼

Your\_DriveWealth\_Account\_Number

\*Sender to Receiver Info  
If the source of funds is educational loan, please input the

For remittance to own accounts and investments abroad, the account vintage should be more than 1 Year. [Click Here](#) for more details



## Other details

- **Transfer Amount:** The amount you wish to transfer in USD
- **Purpose of Remittance:** Indian Portfolio investment Abroad – in equity shares (Important!)
- **Source of Funds:** Own Funds
- **Correspondent Bank Charges to be borne by:** Self (Important! – If you select “beneficiary”, you will end up paying more with intermediary bank fee)
- **Sender to Receiver Info:** VTJM000001



## Step 16: Check the self declaration box to accept the conditions.

**NetBanking**  
**HDFC BANK**  
*Preferred*

WELCOME, ROHIT  
Last Log In: Oct 29 2020 11:24 A.M. IST

Change Password Update Contact Details **Logout**

Accounts **Funds Transfer** BillPay & Recharge Cards Demat Mutual Fund Insurance Loans Offers

**Funds Transfer**

Transact ▶

Enquire ▶

Request ▶

\*Transfer Amount  
( In terms of Foreign currency ) 500

Mode of Remittance SWIFT-Wire Transfer ▼

Purpose of Remittance Indian Portfolio Investment Abroad - ▼

Source of Funds Own Funds ▼

For remittance to own accounts and investments abroad, the account vintage should be more than 1 Year. [Click Here](#) for more details

☒ I accept and agree to self declare the [conditions under the capital account transactions under Liberalised Remittance Scheme \(LRS\)](#)

Receive Confirmation On the Email Id

\*Email ID your\_email@gmail.com

Correspondent Bank Charges to be borne by --Select-- ▼

Your\_DriveWealth\_Account\_Number

\*Sender to Receiver Info

If the source of funds is educational loan, please input the name of the Financial Institution in India, from which the educational loan was taken, in the above field.

Copyright HDFC Bank Ltd. [Terms and Conditions](#) | [Privacy Policy](#)



Step 17: You will be redirected to the confirmation page. Select “Yes”.

**NetBanking**  
**HDFC BANK**  
*Preferred*

WELCOME, ROHIT  
Last Log in: Oct 29 2020 11:11 A.M. IST

[Change Password](#) [Update Contact Details](#) [Logout](#)

[Accounts](#) **[Funds Transfer](#)** [BillPay & Recharge](#) [Cards](#) [Demat](#) [Mutual Fund](#) [Insurance](#) [Loans](#) [Offers](#)

**Funds Transfer**

[Transact](#) [Enquire](#) [Request](#)

Currency	USD
Transfer Amount ( In terms of Foreign currency )	500.00
Approximate INR Value ( TPT Limit will be exhausted by this amount)	37,630.00 ( This amount is calculated at notional exchange rate. The amount of debit to your account will be calculated as per actual exchange rate applicable and may be different from this amount ).
Mode of Remittance	SWIFT-Wire Transfer
Purpose of Remittance	Indian Portfolio Investment Abroad - in Equities
Source of Funds	Own Funds
Receive Confirmation	On the Email Id
Email ID	your_email@gmail.com
Correspondent Bank Charges to be borne by	Self
Sender to Receiver Info	Your_DriveWealth_Account_Number
Scheme	Liberalized Remittance Scheme
I confirm that I am Resident Individual as per the provision of Income Tax Act, 1961.	
<input type="button" value="Yes"/>	

[Back](#) [Confirm](#)

Copyright HDFC Bank Ltd. [Terms and Conditions](#) | [Privacy Policy](#)



## Step 18: Once done, verify details and select “Confirm”.

**NetBanking**  
**HDFC BANK**  
*Preferred*

WELCOME, ROHIT  
Last Log In: Oct 29 2020 11:11 A.M. IST

[Change Password](#) [Update Contact Details](#) [Logout](#)

[Accounts](#) **Funds Transfer** [BillPay & Recharge](#) [Cards](#) [Demat](#) [Mutual Fund](#) [Insurance](#) [Loans](#) [Offers](#)

**Funds Transfer**

[Transact](#) [Enquire](#) [Request](#)

Currency	USD
Transfer Amount ( In terms of Foreign currency )	500.00
Approximate INR Value ( TPT Limit will be exhausted by this amount )	37,630.00 ( This amount is calculated at notional exchange rate. The amount of debit to your account will be calculated as per actual exchange rate applicable and may be different from this amount ).
Mode of Remittance	SWIFT-Wire Transfer
Purpose of Remittance	Indian Portfolio Investment Abroad - in Equities
Source of Funds	Own Funds
Receive Confirmation	On the Email Id
Email ID	your_email@gmail.com
Correspondent Bank Charges to be borne by	Self
Sender to Receiver Info	Your_DriveWealth_Account_Number
Scheme	Liberalized Remittance Scheme
I confirm that I am Resident Individual as per the provision of Income Tax Act, 1961.. <input checked="" type="checkbox"/> Yes	
<a href="#">Back</a>	<a href="#">Confirm</a>

Copyright HDFC Bank Ltd. [Terms and Conditions](#) | [Privacy Policy](#)



## Step 19: An OTP will be sent to your mobile number. Enter the OTP and select "Continue".

**NetBanking**  
**HDFC BANK**  
*Preferred*

WELCOME, ROHIT  
Last Log In: Oct 28 2020 6:21 P.M. IST

Change Password Update Contact Details Logout

Accounts **Funds Transfer** BillPay & Recharge Cards Demat Mutual Fund Insurance Loans Offers

**Funds Transfer**

- Transact ▶
- Enquire ▶
- Request ▼
- Change Image and Message
- Change Question Answers
- Add a Beneficiary
- View/Delete Standing Instructions
- Modify TPT Limit
- Repatriation of Funds (Add Beneficiary)

**More authentication needed!**

**Please note:**

1. There will be multiple attempts made to deliver the OTP (One Time Password) successfully to you.
2. For customers having an Indian mobile number registered with the Bank, if the above attempts are unsuccessful, an IVR will be initiated on your registered mobile number.
3. For J&K customers, OTP will be sent only through IVR(Integrated Voice Recognition).

Please re-initiate the transaction, incase you do not receive the same.

Please input the OTP sent to your registered mobile number.

One Time Password


Your One Time Password(OTP) is confidential. Please do not share it with anyone via e-mail, phone or any other medium.

**Continue**



## Step 20: Send us the transaction confirmation PDF sent to your email by HDFC Bank.

Upload this PDF to the Transfer section of the Vested app.  
Alternatively, you can forward it to us at [deposits@vestedfinance.co](mailto:deposits@vestedfinance.co).



CIN Number: L65920MH1994PLC080618  
Web Address: support@hdfcbank.com

Notification (Transmission) of Original sent to SWIFT (ACK)  
Network Delivery Status : Network Ack  
Priority/Delivery : Normal  
Message Input Reference : 2201/21022HDFCINBAXXXX4342353805  
----- Message Header -----  
Swift Input : HDFCINBAXXXX  
Sender : HDFC BANK LIMITED  
Receiver : 1947USINXXX  
THE BANK OF NEW YORK MELLON  
NEW YORK NY US  
SIA ID : 001  
UTR : 8444ef9-404b-43fd-8d3-5d2ad66a1d1  
----- Message Text -----  
20: Sender's Reference  
220221NBT03915  
23B: Bank Operation Code  
CRED  
32A: Val Dte/Curr/Interbk Settl'd Amt  
Date : 22 February 2021  
Currency : USD (US DOLLAR)  
Amount : \$100.00#  
  
57D: Account With Inst -Name & Addr  
//PW12141399  
SILICON VALLEY BANK 3003 TASSA  
V DRIVE SANTA CLARA CA 95054 UN  
UNITED STATES  
59: Beneficiary Customer-Name & Addr  
/3303231840  
DRIVEWEALTH LLC  
97 MAIN STREET SECOND FLOOR CHATH  
AM NJ 07028 UNITED STATES 98703041  
86  
70: Remittance Information  
VSHY000131 INVESTMENT EQUITY  
71A: Details of Charges  
CUR  
-----  
End of Advice  
-----





## You're done!

It takes 3-5 business days for the funds to be transferred to your Vested account. You can track the transfer process in the Pending Transfers section under the transfer tab of the Vested app.

