

Credit Card Transactions Report

Week_Start_Date

All

Q4

Q3

Q2

Q1

F

M

Silver

Blue

Gold

Platinum

Medium

Low

High

Total Reven...

655M

Total Transaction
Volume

656K

Total Interest

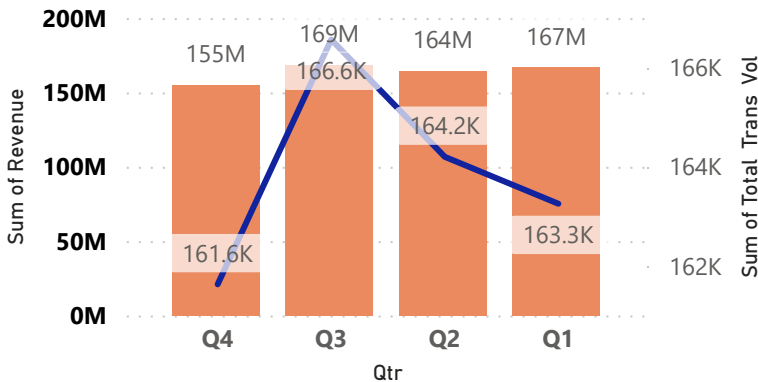
607M

Total Revolving
Balance

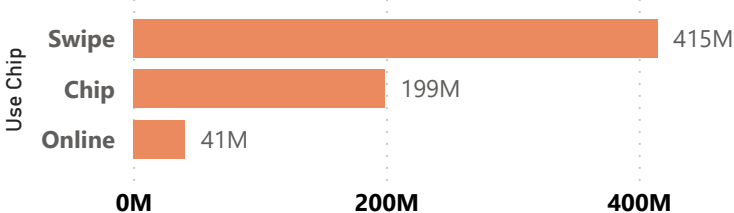
12M

Card_Category	Sum of Revenue	Sum of Total_Trans_Amt
Blue	542049227	36957875
Gold	30901414	2024078
Platinum	14294405	953314
Silver	67503660	4586746
Total	654748706	44522013

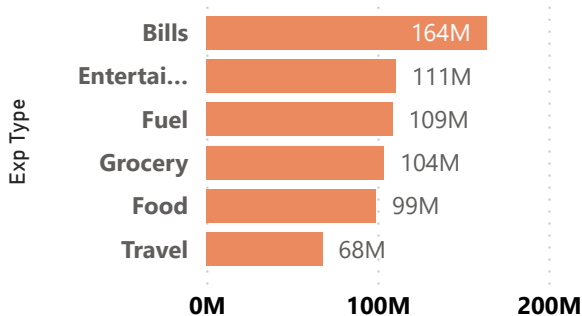
Sum of Revenue and Sum of Total_Trans_Vol by Qtr



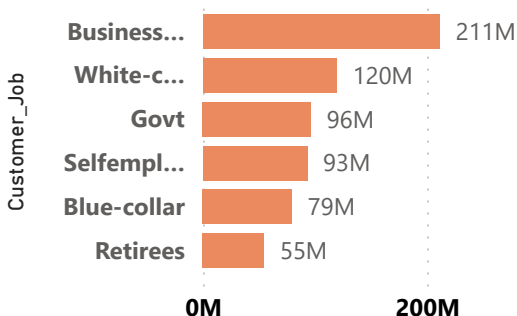
Revenue by Exp Type



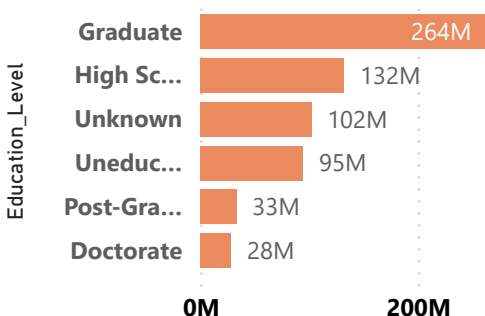
Revenue by Exp Type



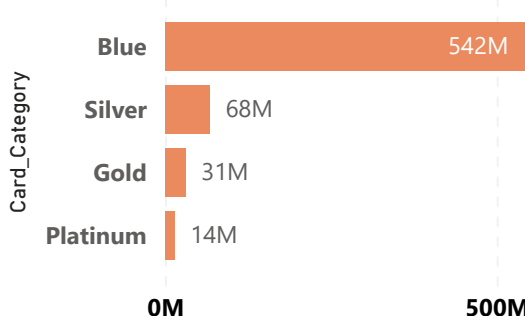
Revenue by Customer_Job



Revenue by Education_Level



Revenue by Card_Category



Credit Card Customer Report

Week_Start_Date

All

Q4

Q3

Q2

Q1

Total Revenue

655M

Total Interest

607M

Total Income

576M

Average Age

3.19

Silver

Blue

Gold

Platinum

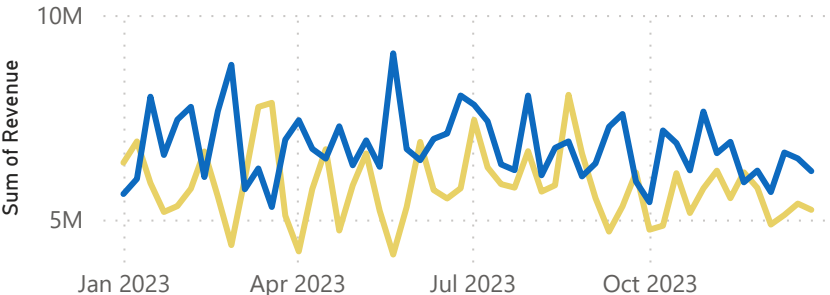
Medium

Low


High

Revenue by week and Gender

Gender ● F ● M

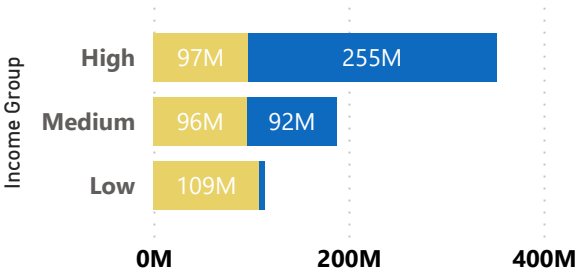


Card_Category	Sum of Revenue	Average of Cust_Satisfaction_Score	Income Group
Blue	254125483	3.20	High
Blue	109487915	3.19	Low
Blue	178435829	3.19	Medium
Gold	29191980	3.04	High
Gold	547952	3.11	Low
Gold	1161482	3.00	Medium
Platinum	14129783	2.70	High
Total	654748706	3.19	



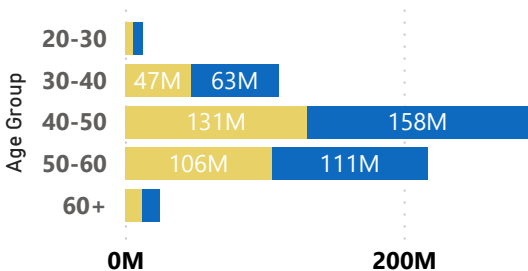
Revenue by Income Group

Gender ● F ● M



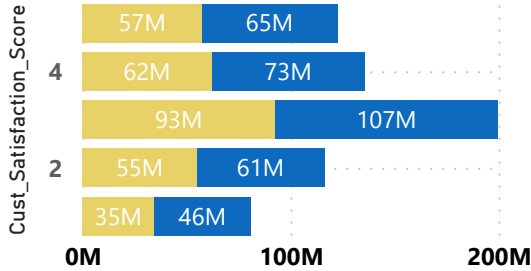
Revenue by Exp Type

Gender ● F ● M



Revenue by CSS

Gender ● F ● M



Revenue by Education Level

Gender ● F ● M

