

HR ANALYTICS DASHBOARD

Human Resources

Research &
Development

Sales

Male

Female

Count of Employee

Count of Attrition

Attrition Rate

Avg Age

Avg Salary

Avg Years

 1470

 237

 16.1%

 37

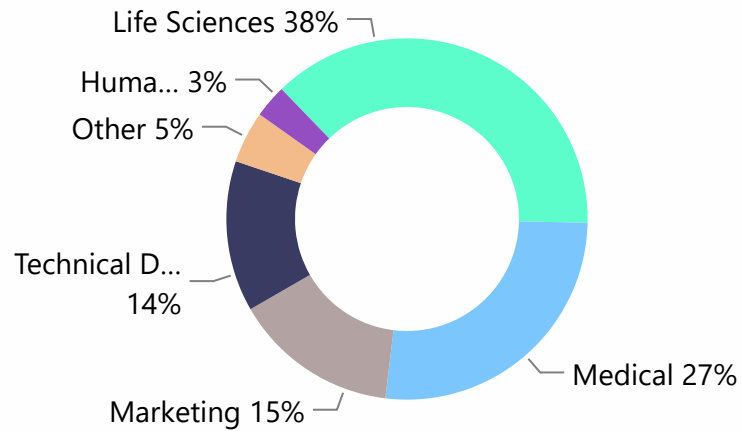
 6.5K

 7.0

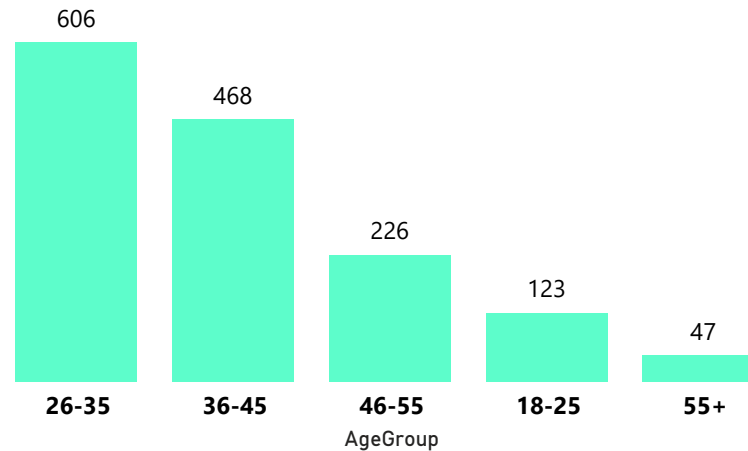
140

79

Attrition by Education

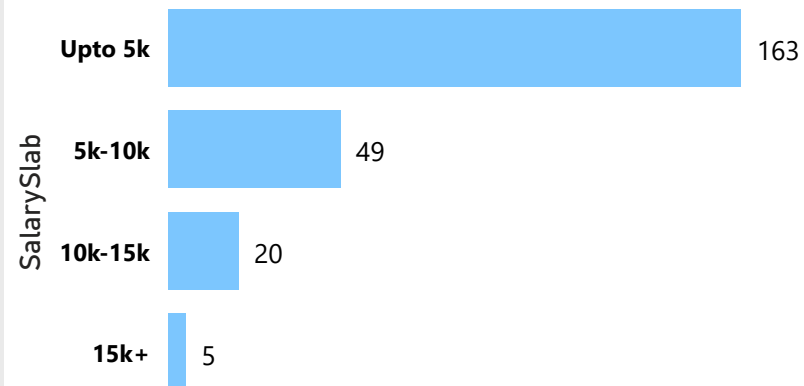


Attrition by Age



JobRole	1	2	3	4	Total
Sales Representative	7	10	9	7	33
Sales Executive	16	9	18	14	57
Research Scientist	13	10	15	9	47
Research Director	0	1	1	0	2
Manufacturing Director	2	2	4	2	10
Manager	1	2	1	1	5
Laboratory Technician	20	8	21	13	62
Human Resources	5	2	3	2	12
Healthcare Representative	2	2	1	4	9
Total	66	46	73	52	237

Attrition by Salary Slab



Attrition by Years At Company



Attrition by Job Role

