

HR Attrition Analysis Dashboard

Human Resour...

Research & De...

Sales

Count of Employee

1470

Attrition

237

Attrition Rate

16.1%

Avg Age

37

Avg Salary

6.50K

Avg Years

7.0

Attrition By Gender

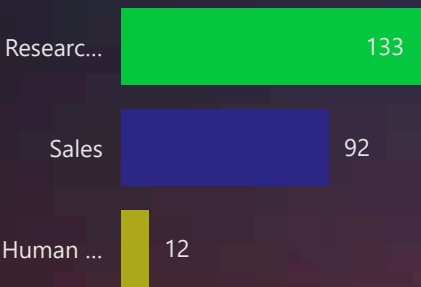
Male

140

Female

79

Attrition by Dept



Attrition by Job Role

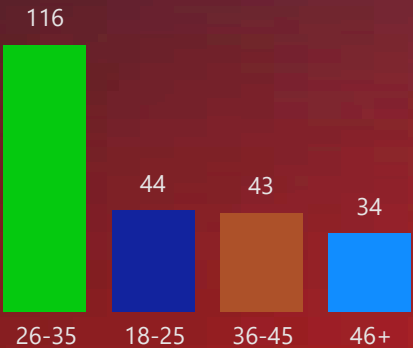


Avg_Salary by JobRole

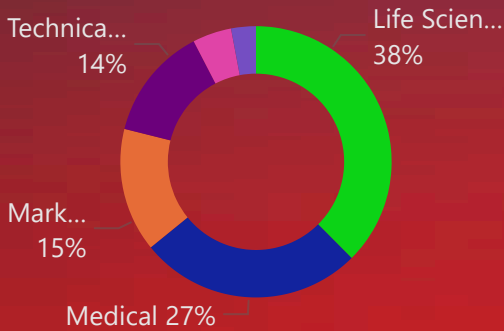


JobRole	1	2	3	4	Total
Sales Representative	12	21	27	23	83
Sales Executive	69	54	91	112	326
Research Scientist	54	53	90	95	292
Research Director	15	16	27	22	80
Manufacturing Director	26	32	49	38	145
Manager	21	21	27	33	102
Laboratory Technician	56	48	75	80	259
Human Resources	10	16	13	13	52
Healthcare Representative	26	19	43	43	131
Total	289	280	442	459	1470

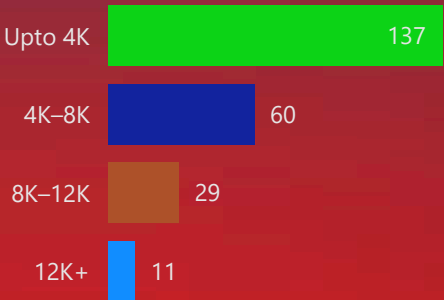
Attrition by Age Group



Attrition by Education Field



Attrition by Salary Slab



Attrition by Years at Company

