

BANK LOAN REPORT OVERVIEW



SUMMARY

OVERVIEW

DETAILS

Select Measure

Total Loan Applications

State

All

Grade

All

Good vs Bad

All

Total Loan Applications

38.6K

MTD

39K

MOM

0.00%

Total Funded Amount

\$435.8M

MTD

\$435.8M

MOM

0.00%

Total Amount Received

\$473.1M

MTD

\$473.1M

MOM

-7.89%

Avg Interest Rate

12.05%

MTD

12.05%

MOM

0.00%

Avg DTI

13.33%

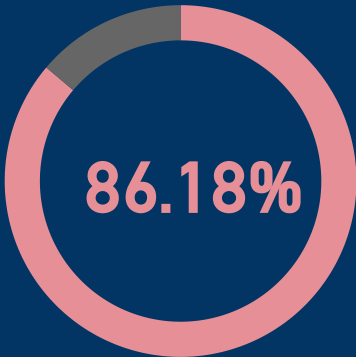
MTD

13.33%

MOM

-86.67%

GOOD LOAN ISSUE



Good Loan Applications

33K

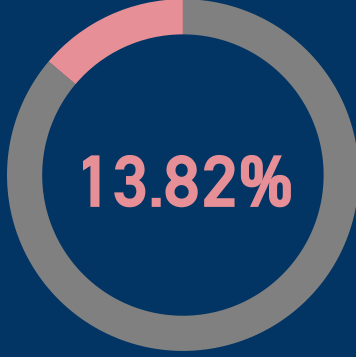
Good Loan Funded Amount

\$370.2M

Good Loan Recieved Amount

\$435.8M

BAD LOAN ISSUE



Bad Loan Applications

5K

Bad Loan Funded Amount

\$65.5M

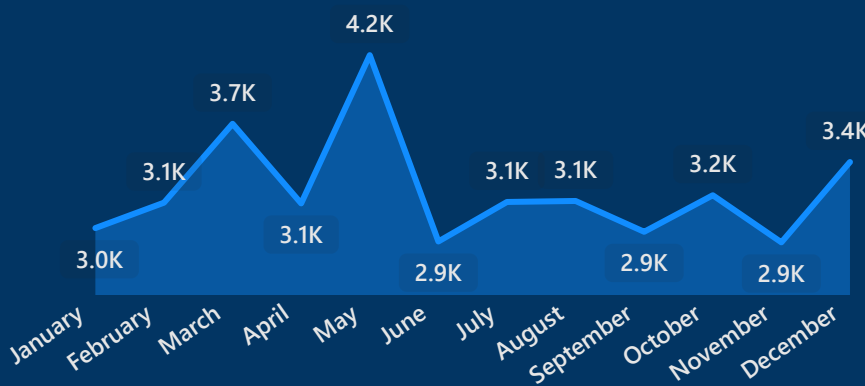
Bad Loan Recieved Amount

\$37.3M

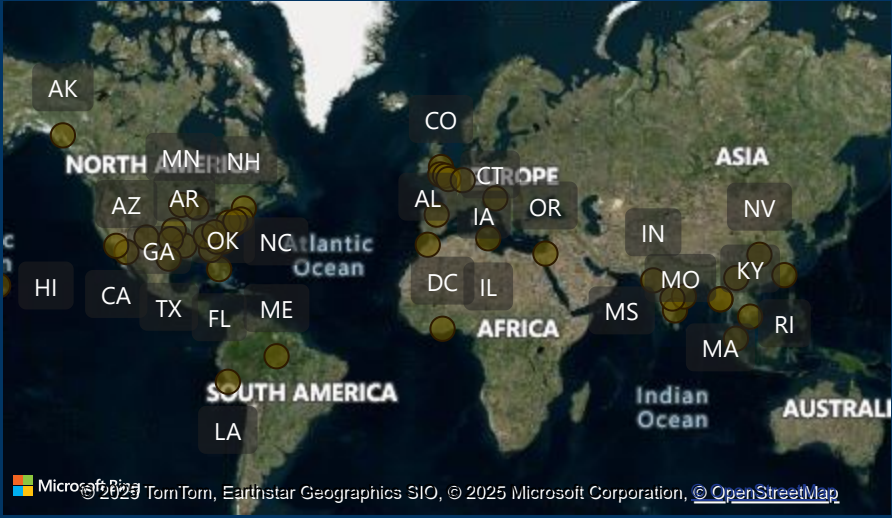
LOAN STATUS

loan_status	Total Loan Applications	Total Funded Amount	Total Amount Received	MTD Funded Amount	MTD Total Amount Recieved	Avg Interest Rate	Avg DTI
Fully Paid	32145	\$35,13,58,350.0	\$41,15,86,256.0	\$35,13,58,350.0	\$41,15,86,256.0	11.64%	13.17%
Charged Off	5333	\$6,55,32,225.0	\$3,72,84,763.0	\$6,55,32,225.0	\$3,72,84,763.0	13.88%	14.00%
Current	1098	\$1,88,66,500.0	\$2,41,99,914.0	\$1,88,66,500.0	\$2,41,99,914.0	15.10%	14.72%
Total	38576	\$43,57,57,075.0	\$47,30,70,933.0	\$43,57,57,075.0	\$47,30,70,933.0	12.05%	13.33%

Total Loan Applications and Total Loan Applications by Month

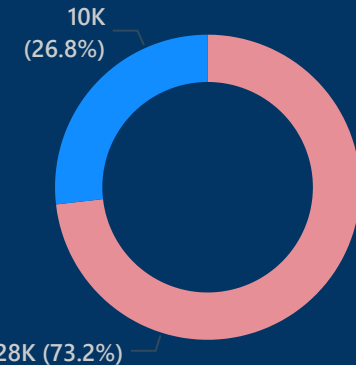


address_state

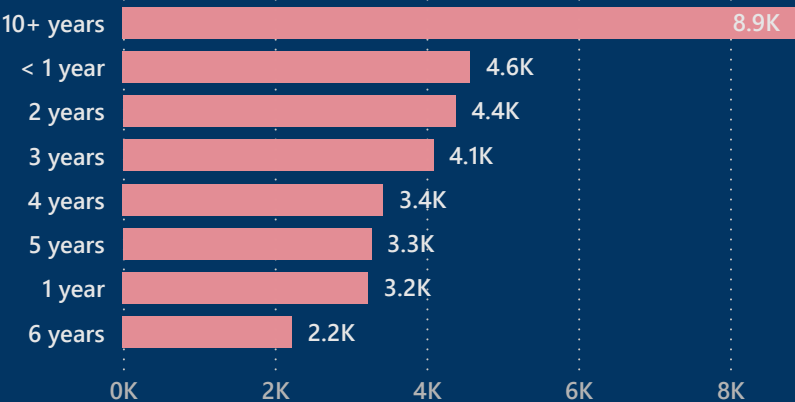


Total Loan Applications by term

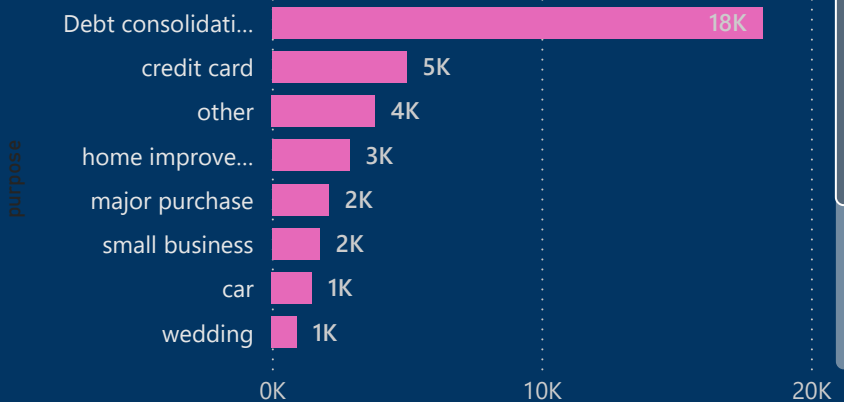
term 36 months 60 months



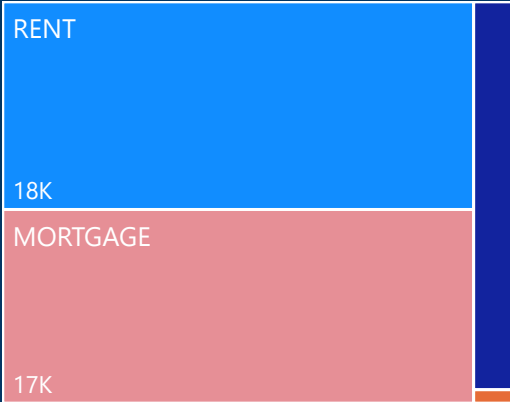
Total Loan Applications by emp_length



Total Loan Applications by purpose



Total Loan Applications by home_ownership



id	purpose	home_ownership	grade	sub_grade	Year	Month	Day	Total Funded Amount	Sum of int_rate	Sum of installment	Total Amount Received
1077501	credit card	RENT	B	B2	2021	December	11	\$5,000.0	0.11	\$162.86999951171875	\$5,863.0
1077430	car	RENT	C	C4	2021	February	11	\$2,500.0	0.15	\$59.83000183105469	\$1,009.0
1077175	small business	RENT	C	C5	2021	December	11	\$2,400.0	0.16	\$84.33000183105469	\$3,006.0
1076863	other	RENT	C	C1	2021	December	11	\$10,000.0	0.13	\$339.3099975585938	\$12,232.0
1075358	other	RENT	B	B5	2021	December	11	\$3,000.0	0.13	\$67.79000091552734	\$3,513.0
1075269	wedding	RENT	A	A4	2021	December	11	\$5,000.0	0.08	\$156.4600067138672	\$5,632.0
1072053	car	RENT	E	E1	2021	January	1	\$3,000.0	0.19	\$109.4300003051758	\$3,939.0
1071795	small business	OWN	F	F2	2021	December	11	\$5,600.0	0.21	\$152.3899993896484	\$646.0
1071570	other	RENT	B	B5	2021	December	11	\$5,375.0	0.13	\$121.4499969482422	\$1,476.0
1070078	Debt consolidation	OWN	C	C3	2021	December	11	\$6,500.0	0.15	\$153.4499969482422	\$7,678.0
1069971	major purchase	MORTGAGE	A	A1	2021	December	11	\$3,600.0	0.06	\$109.5699996948242	\$3,785.0
1069908	Debt consolidation	OWN	B	B5	2021	December	11	\$12,000.0	0.13	\$402.5400085449219	\$13,948.0
1069866	credit card	RENT	B	B1	2021	December	11	\$3,000.0	0.10	\$96.68000030517578	\$3,480.0
106979	Debt	MORTGAGE	B	B3	2021	December	11	\$4,000.0	0.12	\$132.3099975585938	\$4,486.0
Total								\$43,57,57,075.0	4,647.96	\$1,26,09,065.74783039	\$47,30,70,933.0