

PIZZA SALES REPORT

JAN 15 - DEC 15

Pizza Category

All

01-01-2015

31-12-2015

817.86K

Total Revenue

21K

Total Order

38.31

Average Order Value

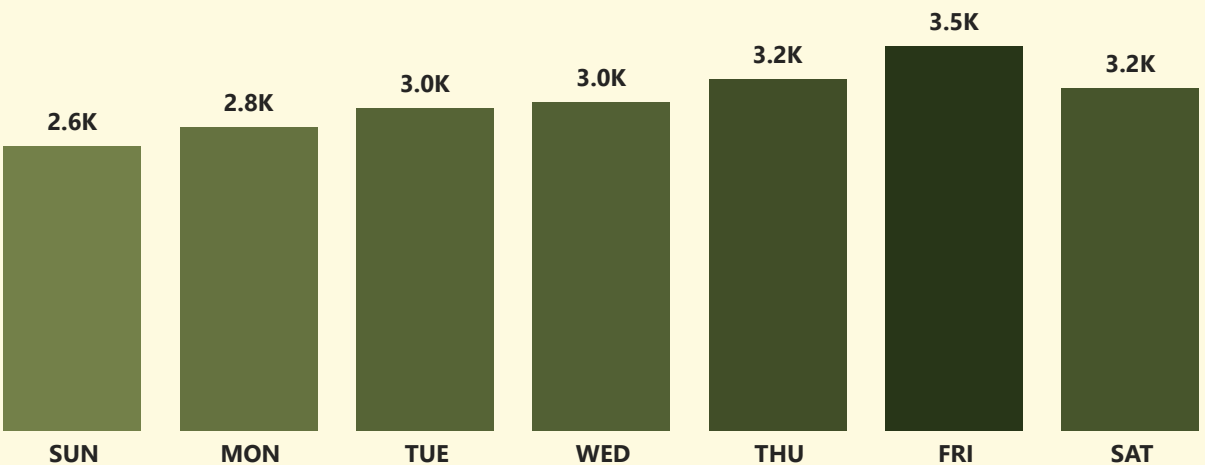
50K

Total Pizzas Sold

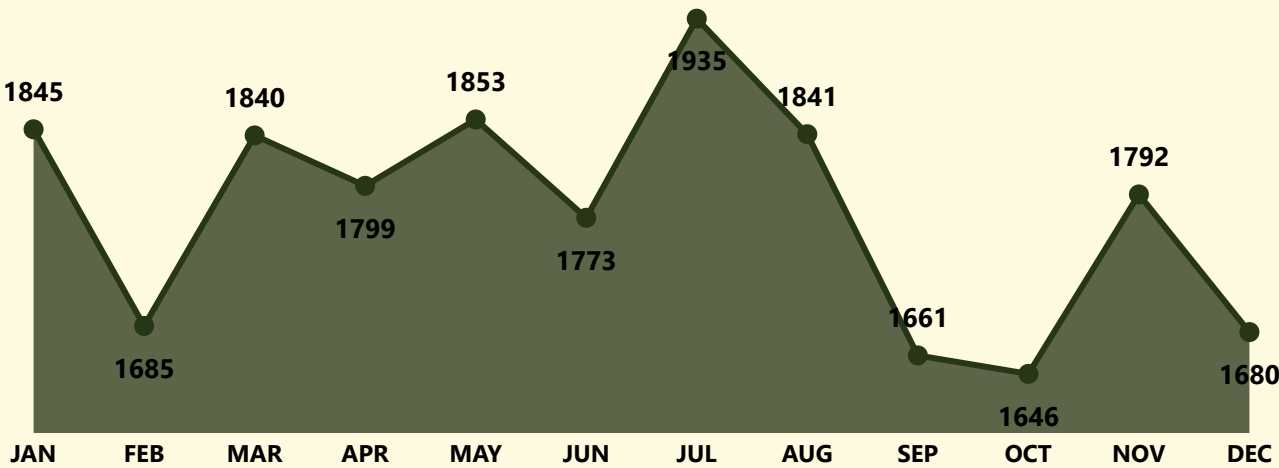
2.32

Avg Pizzas Sold per Order

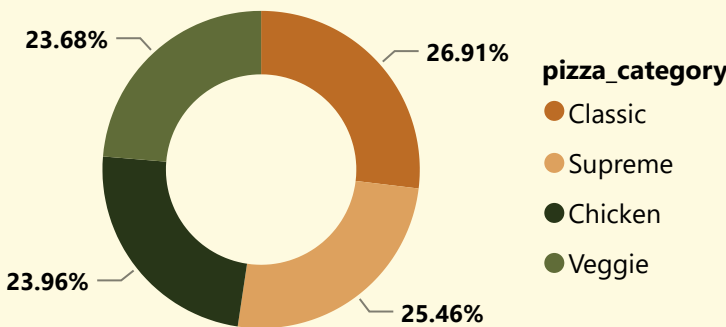
Daily Trend for Total Orders



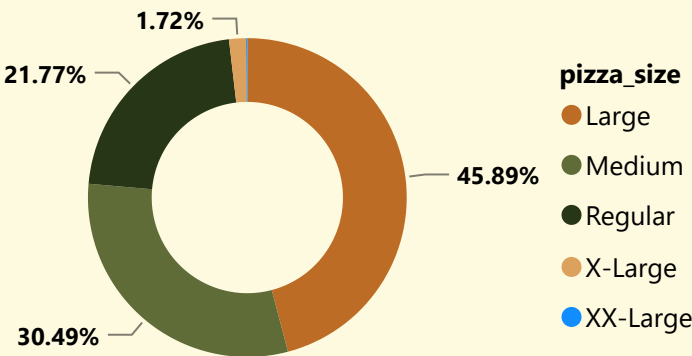
Monthly Trends For Total Sales




% of Sales by Pizza Category



% of Sales by Pizza Size



Total Pizzas Sold by pizza_category



PIZZA SALES REPORT

JAN 15 - DEC 15

Pizza Category

All

01-01-2015

31-12-2015

817.86K

Total Revenue

21K

Total Order

38.31

Average Order Value

50K

Total Pizzas Sold


2.32

Avg Pizzas Sold per Order

Top 5 Pizza by Revenue



Top 5 Pizza by Quantity



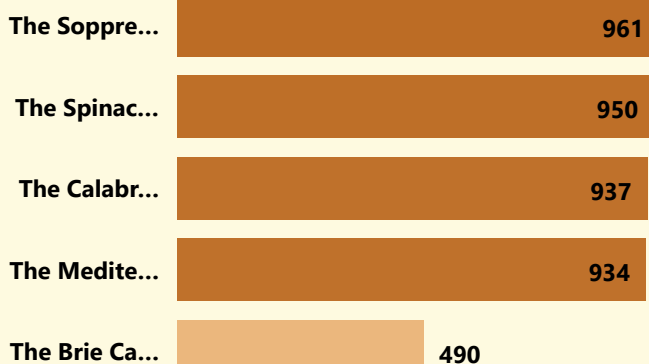
Top 5 Pizza by Order



Bottom 5 Pizza by Revenue



Bottom 5 Pizza by Quantity



Bottom 5 Pizza by Order

