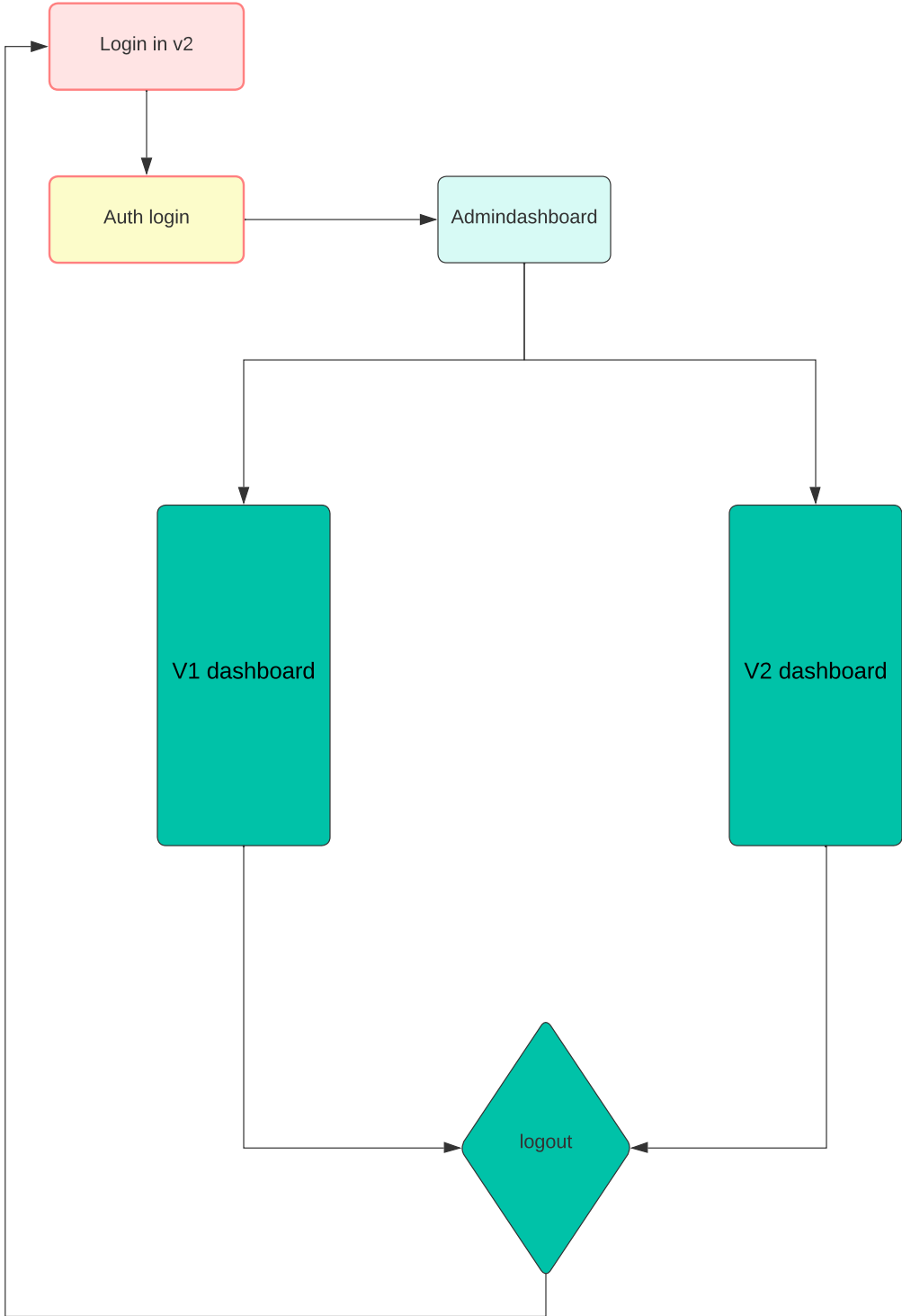






Login flow of ADMINUI

Kamisetti Rajesh | July 5, 2022



Learn how to edit this template

1. **Add text to a shape** by selecting it and typing.
2. To **format shapes** as you'd like, click on a shape and then click "Shape Options" , "Fill Color" , and "Line Color"  on the properties bar at the top of the canvas.
3. Hover over a shape and click on any red circle  to **add lines**.
4. **Add text to a line** by double-clicking the text or anywhere on the line and typing.
5. To **format lines**, click on a line and use the properties bar at the top of the canvas.

Tutorials

(Hold Shift + ⌘ or Ctrl, then click)

Watch Lucidchart basic tutorials

Read more about DFDs

