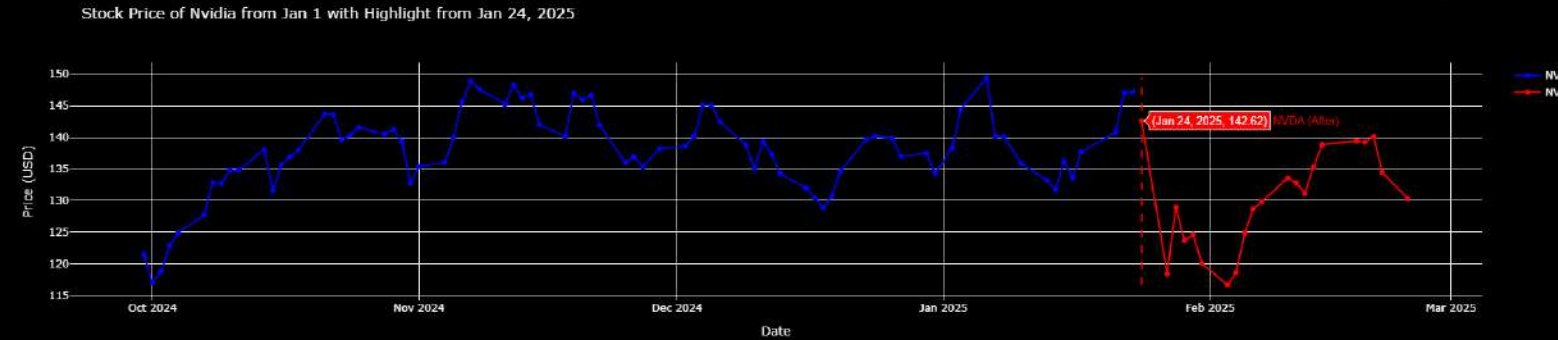


Stock Price of Nvidia from Jan 1 with Highlight from Jan 24, 2025

Line Chart Bar Chart Candlestick Chart

📊 🔍 + 📱 📄 📌



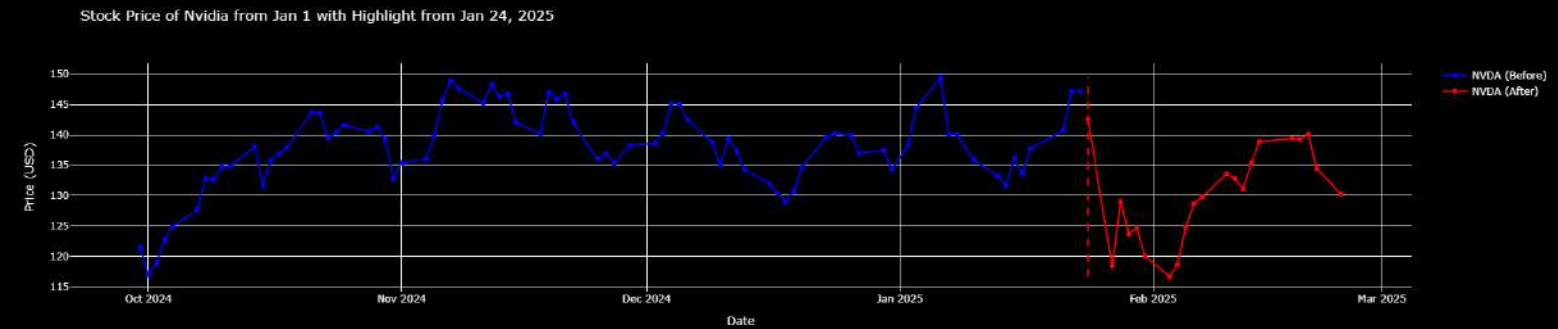
Stock Statistics

Mean Price: \$136.31
Median Price: \$137.42
Predicted Next Closing Price: \$130.37

Metric	Value

Stock Price of Nvidia from Jan 1 with Highlight from Jan 24, 2025

Line Chart Bar Chart Candlestick Chart

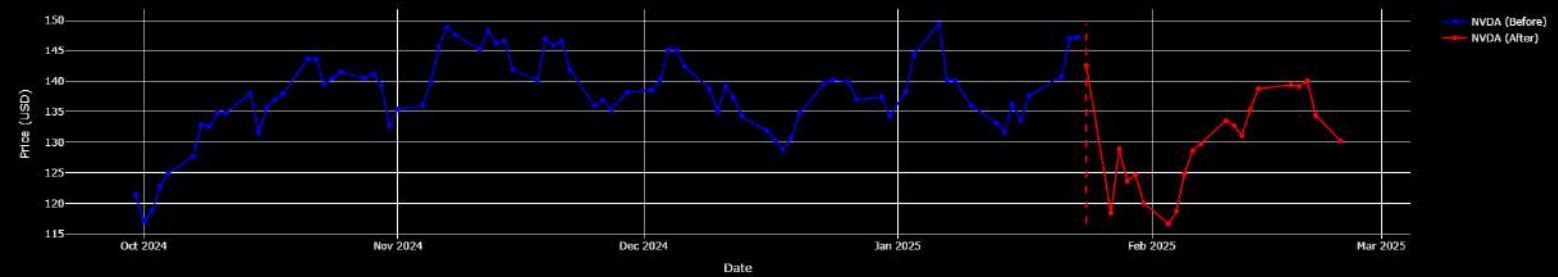


Stock Statistics

Mean Price: \$136.31
Median Price: \$137.42
Predicted Next Closing Price: \$130.37

Metric	Value

Stock Price of Nvidia from Jan 1 with Highlight from Jan 24, 2025



Stock Statistics
Mean Price: \$136.31
Median Price: \$137.42
Predicted Next Closing Price: \$130.37

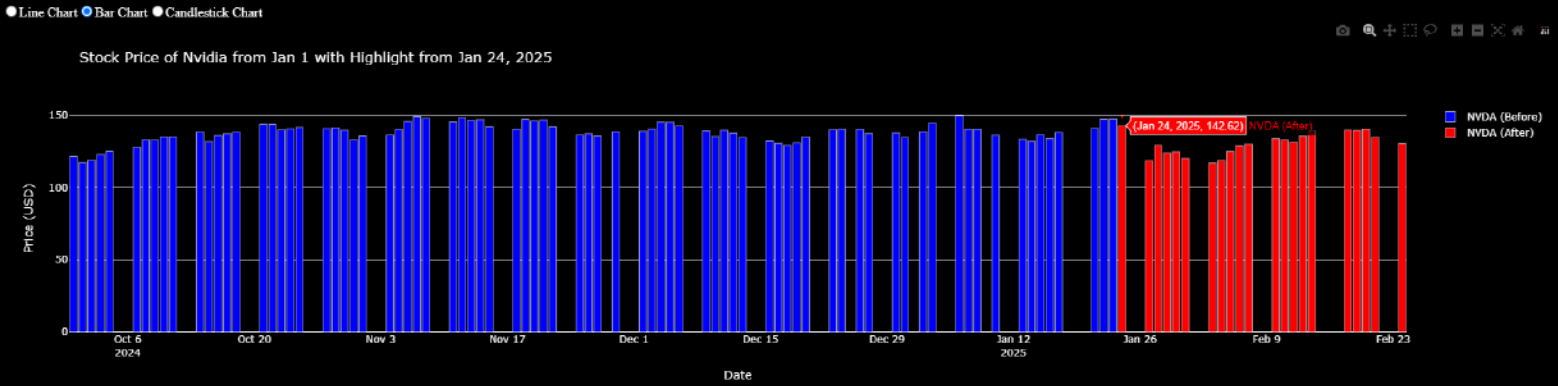
Metric	Value

2025-02-21

Selected Date: 2025-02-21
Open: \$140.0100
High: \$141.4600
Low: \$134.0300
Close: \$134.4300



Stock Price of Nvidia from Jan 1 with Highlight from Jan 24, 2025



Stock Statistics

Mean Price: \$136.31

Median Price: \$137.42

Predicted Next Closing Price: \$130.37

Metric	Value

Stock Price of Nvidia from Jan 1 with Highlight from Jan 24, 2025



Stock Statistics

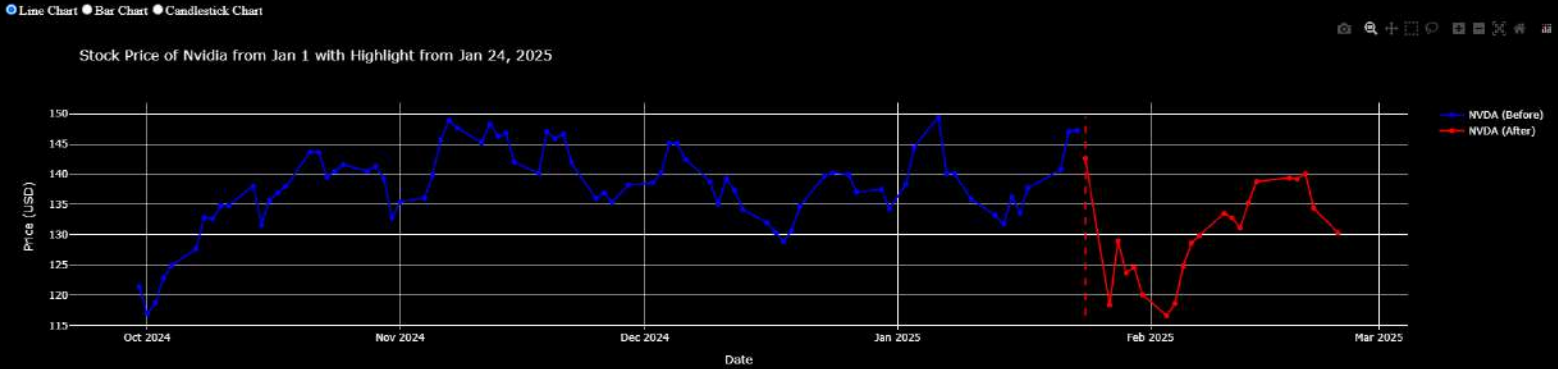
Mean Price: \$136.31

Median Price: \$137.42

Predicted Next Closing Price: \$130.37

Metric	Value

Stock Price of Nvidia from Jan 1 with Highlight from Jan 24, 2025



Stock Statistics

Mean Price: \$136.31

Median Price: \$137.42

Predicted Next Closing Price: \$130.37

Metric	Value

2025-02-21

Selected Date: 2025-02-21

Open: \$140.0406

