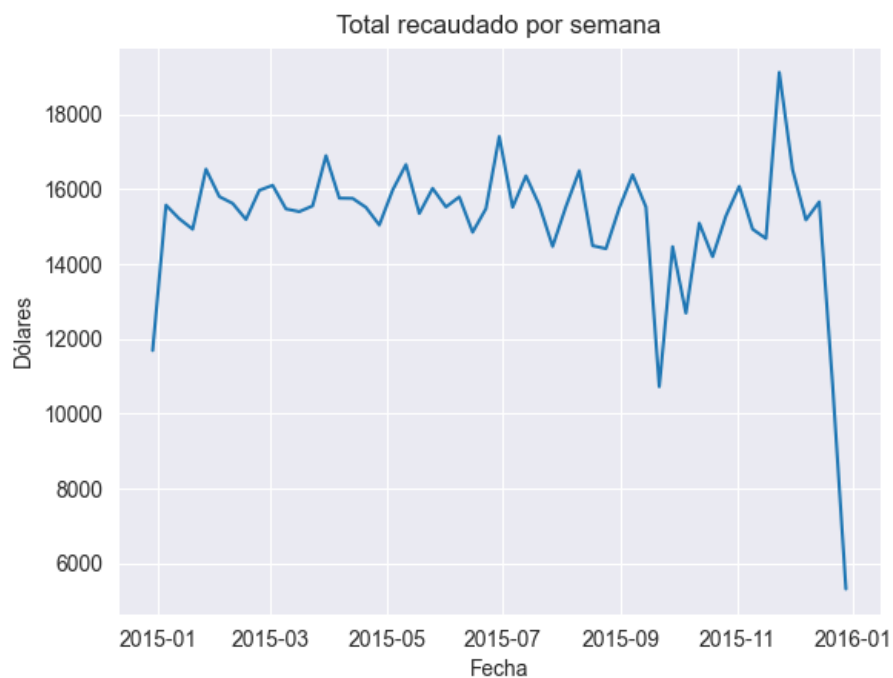


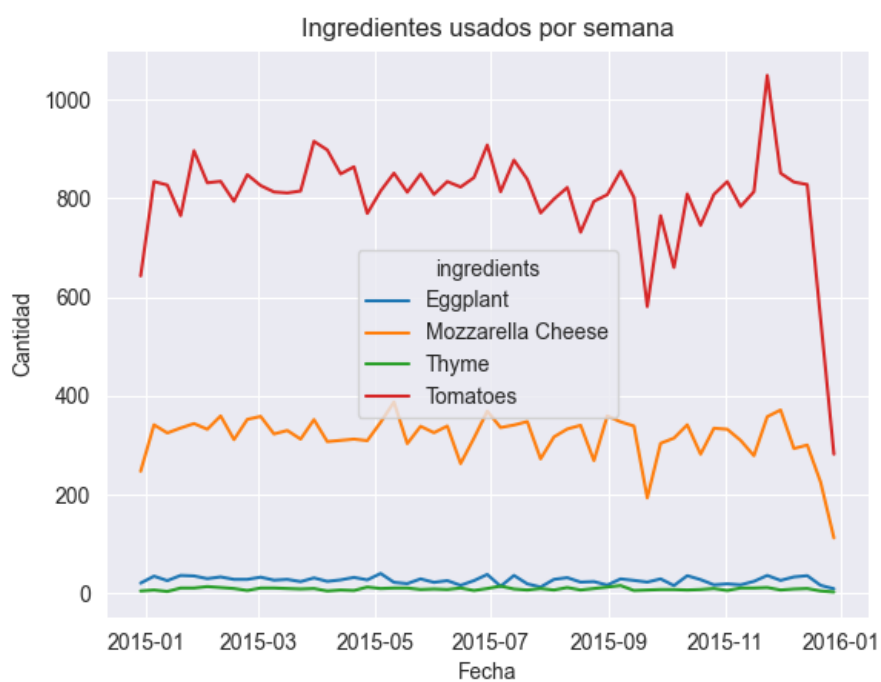
Reporte para Maven Pizzas en 2015

Análisis de ganancias por semana:

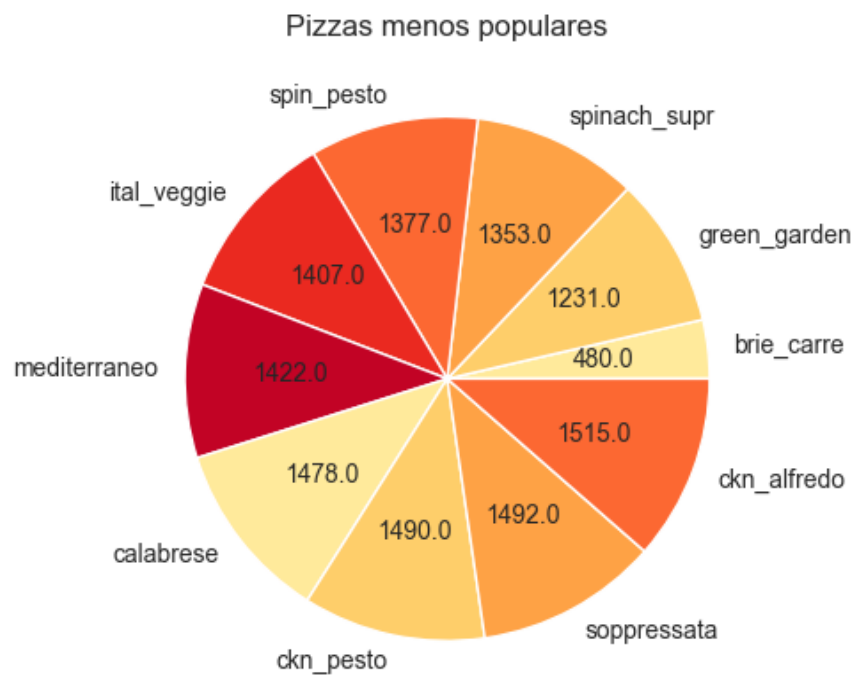
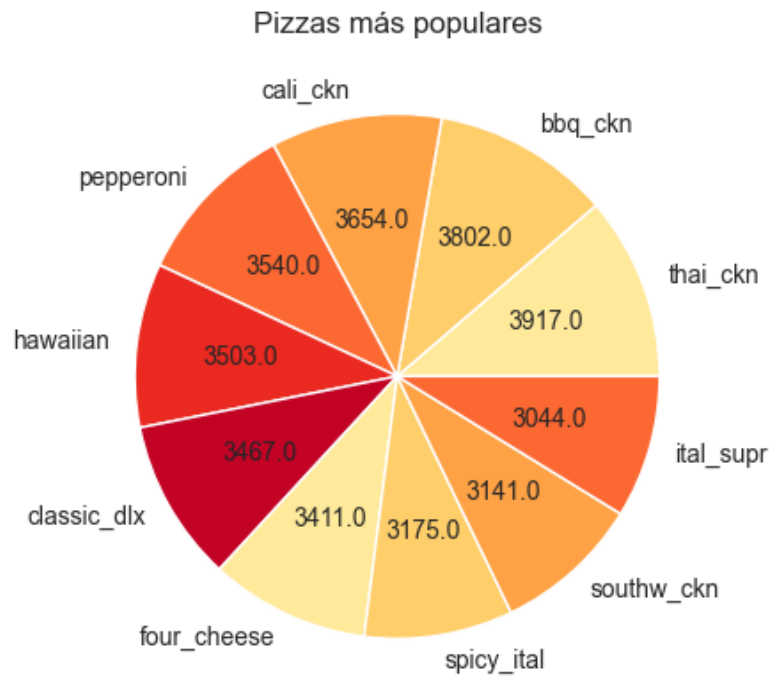


En total se han recaudado 801944.70 dólares este año.

Análisis uso de algunos ingredientes importantes y otros poco utilizados:



Análisis de popularidad de las pizzas:



En la siguiente página se muestran los ingredientes a comprar cada semana.

Ingredientes	Cantidad
Alfredo Sauce	27.0
Anchovies	51.0
Artichoke	75.0
Artichokes	154.5
Arugula	27.0
Asiago Cheese	103.5
Bacon	98.5
Barbecue Sauce	62.0
Barbecued Chicken	62.0
Beef Chuck Roast	46.5
Blue Cheese	52.0
Brie Carre Cheese	10.0
Calabrese Salami	42.0
Capocollo	188.5
Caramelized Onions	10.0
Chicken	237.0
Chipotle Sauce	96.0
Chorizo Sausage	34.0
Cilantro	96.0
Coarse Sicilian Salami	59.0
Corn	96.0
Eggplant	28.5
Feta Cheese	129.5
Fontina Cheese	86.5
Friggitello Peppers	23.0
Garlic	800.0
Genoa Salami	41.0
Goat Cheese	85.5
Gorgonzola Piccante Cheese	61.0
Gouda Cheese	75.0
Green Olives	150.5
Green Peppers	156.0
Italian Sausage	34.0
Jalapeno Peppers	165.5
Kalamata Olives	125.5
Luganega Sausage	59.0
Mozzarella Cheese	310.0
Mushrooms	258.5
Nduja Salami	23.0
Onions	59.0
Oregano	35.0
Pancetta	23.0
Parmigiano Reggiano Cheese	61.0
Pears	10.0
Peperoncini verdi	56.0
Pepperoni	263.0
Pesto Sauce	75.5
Pineapple	132.0
Plum Tomatoes	21.0
Prosciutto	10.0
Prosciutto di San Daniele	27.0
Provolone Cheese	52.0
Red Onions	548.5
Red Peppers	372.5
Ricotta Cheese	61.0
Romano Cheese	52.0
Sliced Ham	57.0
Smoked Gouda Cheese	52.0
Soppressata Salami	26.5
Spinach	304.5
Sun-dried Tomatoes	43.5
Thai Sweet Chilli Sauce	70.0
Thyme	10.0
Tomatoes	834.0
Zucchini	63.0