

orderdate

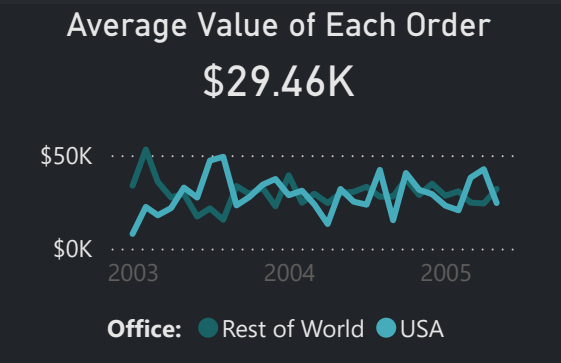
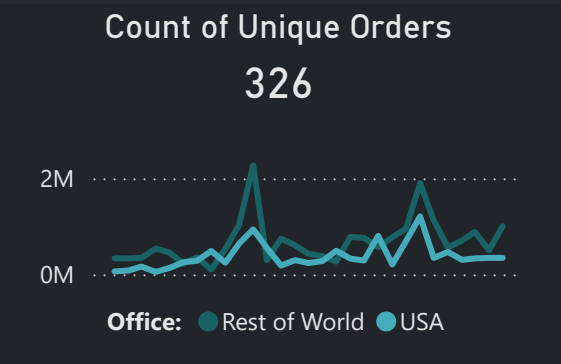
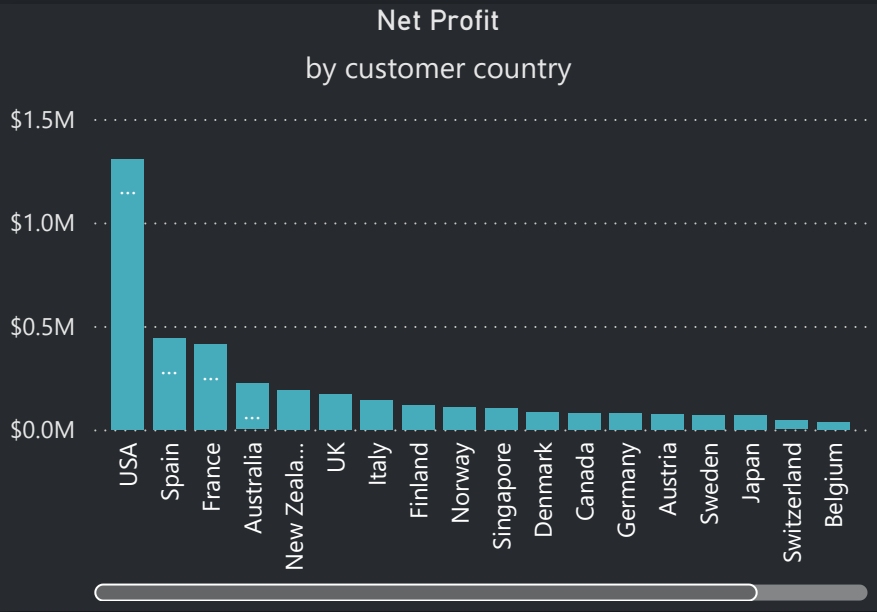
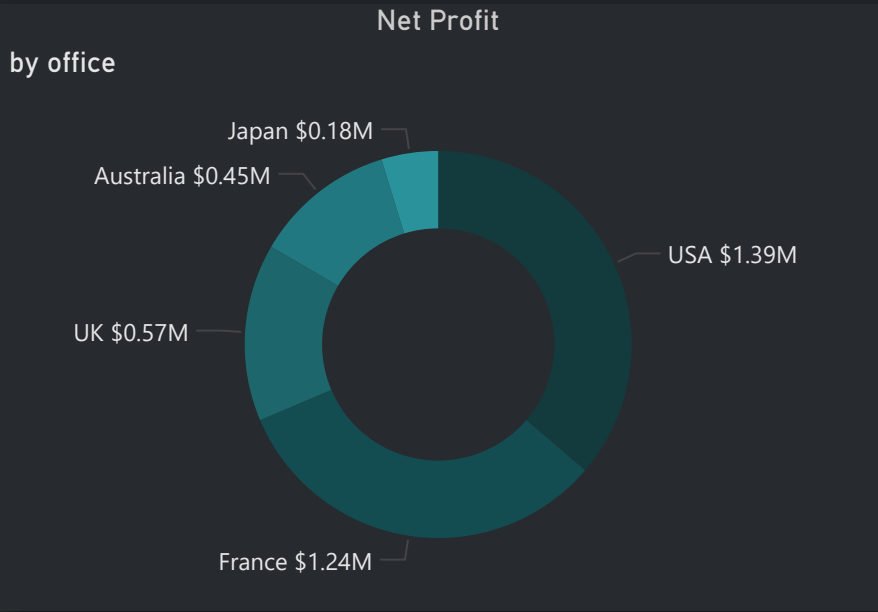
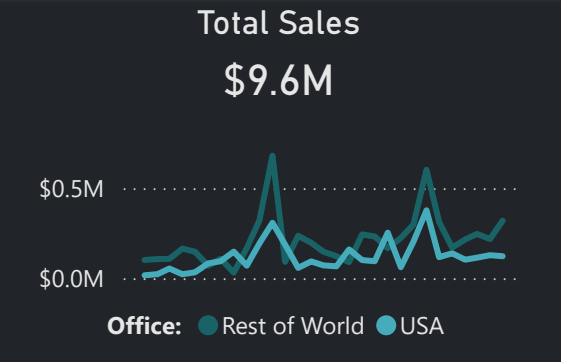
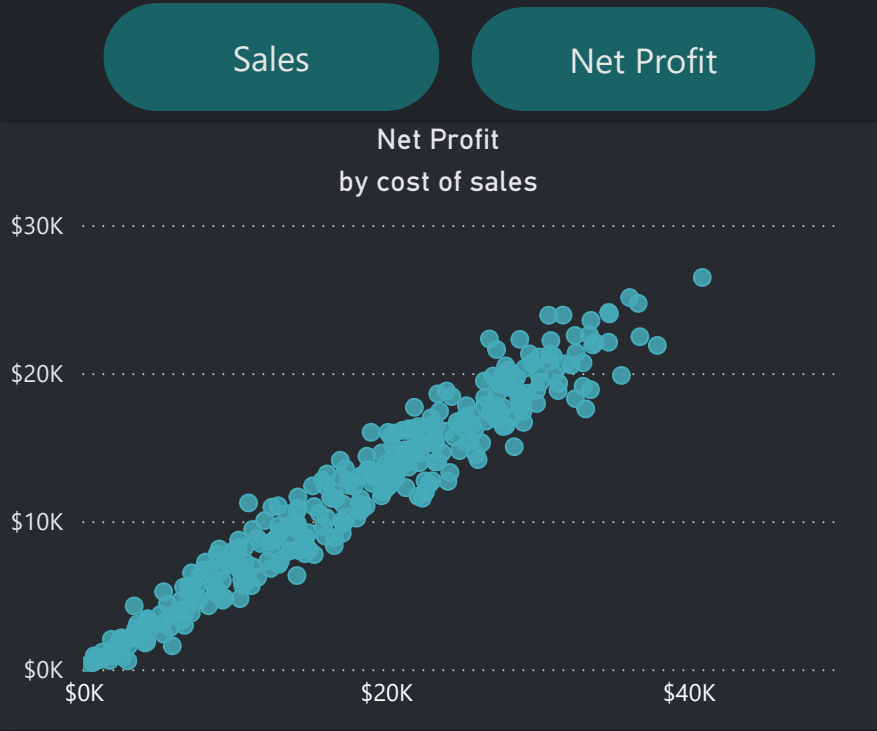
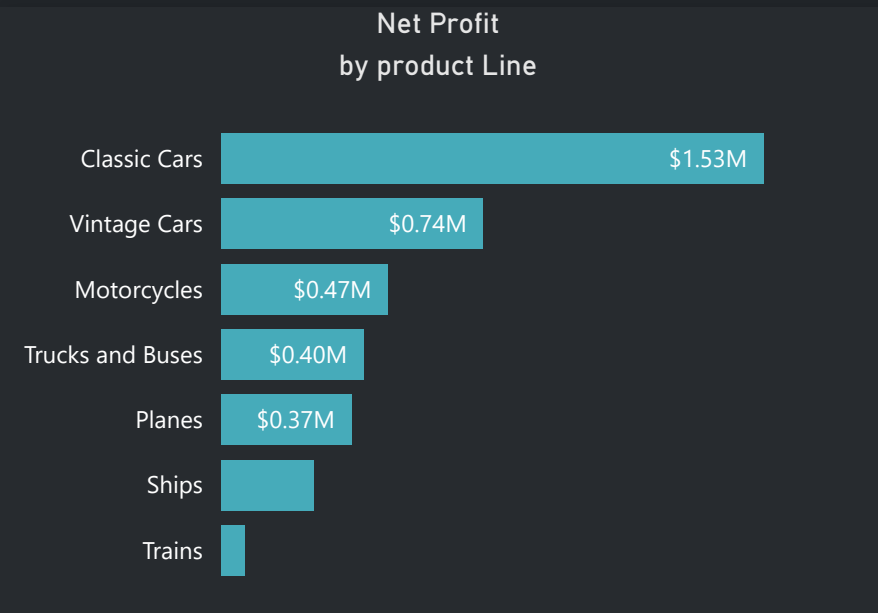
06-01-2003

31-05-2005

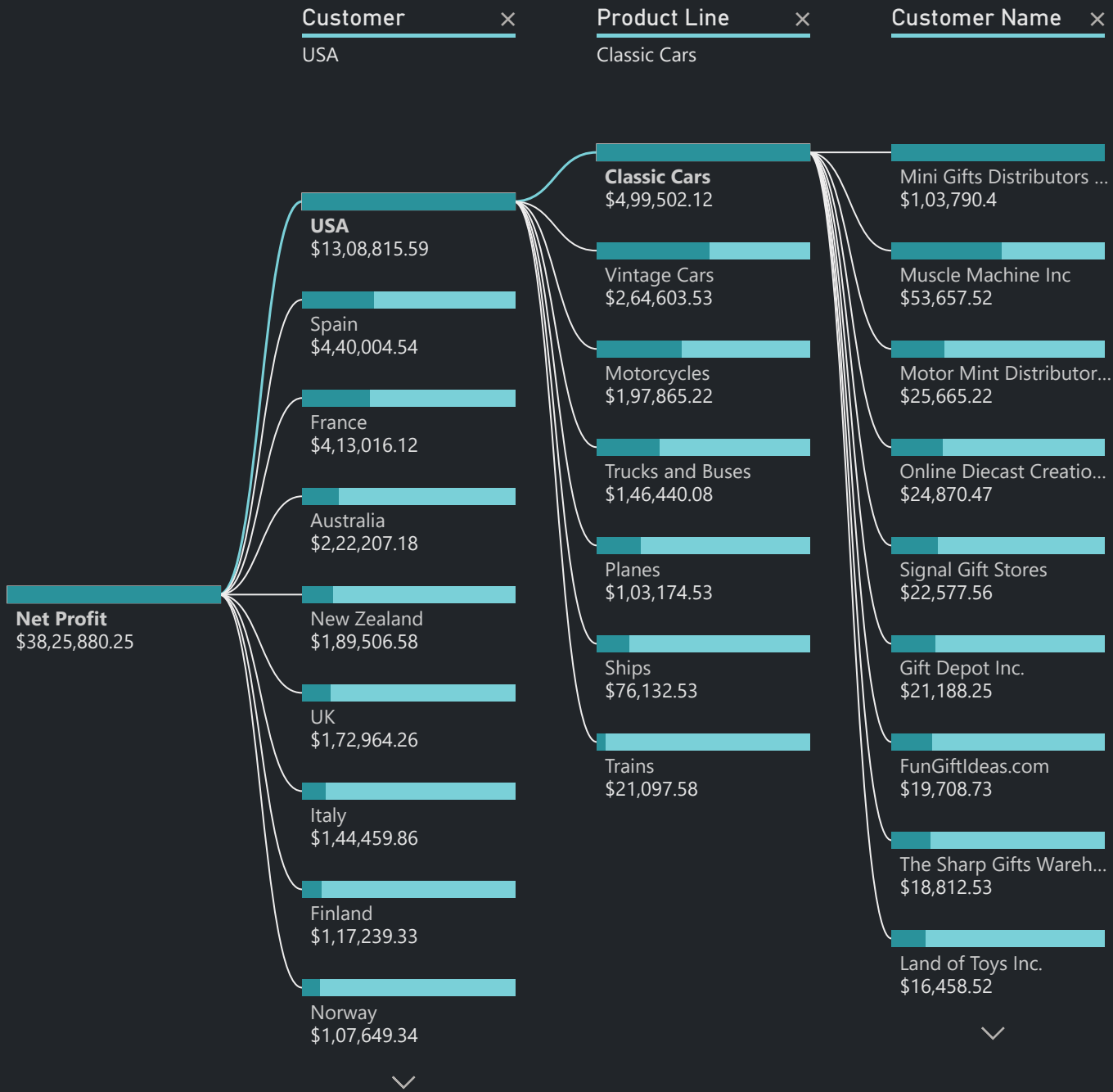
Products

All

Classic Model | Sales Dashboard



Classic Model | Sales Dashboard



Year	Month	Sales value	Sales value MoM%	sales_value YTD
2003	January	\$1,16,692.77		\$1,16,692.77
2003	February	\$1,28,403.64	10.04%	\$2,45,096.41
2003	March	\$1,60,517.14	25.01%	\$4,05,613.55
2003	April	\$1,85,848.59	15.78%	\$5,91,462.14
2003	May	\$1,79,435.55	-3.45%	\$7,70,897.69
2003	June	\$1,50,470.77	-16.14%	\$9,21,368.46
2003	July	\$2,01,940.36	34.21%	\$11,23,308.82
2003	August	\$1,78,257.11	-11.73%	\$13,01,565.93
2003	September	\$2,36,697.85	32.78%	\$15,38,263.78
2003	October	\$5,14,336.21	117.30%	\$20,52,599.99
2003	November	\$9,88,025.15	92.10%	\$30,40,625.14
2003	December	\$2,76,723.25	-71.99%	\$33,17,348.39
2004	January	\$2,92,385.21	5.66%	\$2,92,385.21
2004	February	\$2,89,502.84	-0.99%	\$5,81,888.05
2004	March	\$2,17,691.26	-24.81%	\$7,99,579.31
2004	April	\$1,87,575.77	-13.83%	\$9,87,155.08
2004	May	\$2,48,325.3	32.39%	\$12,35,480.38
2004	June	\$3,43,370.74	38.27%	\$15,78,851.12
2004	July	\$3,25,563.49	-5.19%	\$19,04,414.61
2004	August	\$4,19,327.09	28.80%	\$23,23,741.7
2004	September	\$2,83,799.8	-32.32%	\$26,07,541.5
2004	October	\$5,00,233.86	76.26%	\$31,07,775.36
2004	November	\$9,79,291.98	95.77%	\$40,87,067.34
2004	December	\$4,28,838.17	-56.21%	\$45,15,905.51
2005	January	\$3,07,737.02	-28.24%	\$3,07,737.02
2005	February	\$3,17,192.17	3.07%	\$6,24,929.19
2005	March	\$3,59,711.96	13.41%	\$9,84,641.15
2005	April	\$3,44,820.62	-4.14%	\$13,29,461.77
Total		\$96,04,190.610000001	0.00%	\$17,70,936.71