

Sum of Units Sold	Distinct Customers
1,125,806.00	5

Name	Count of Orders
ABC Groceries	132
ACME Bites	206
Park & Shop Convenience Stores	114
Tres Delicious	92
Wholesome Foods	156
Total	700

Name	Total Profits
ABC Groceries	523,317.00
ACME Bites	828,379.00
Park & Shop Convenience Stores	423,498.50
Tres Delicious	302,199.00
Wholesome Foods	639,677.00
Total	2,717,070.50

Orders involving chocolate chip
202

Sum of Day of Week was highest for 3 at 525, followed by 7 and 6.

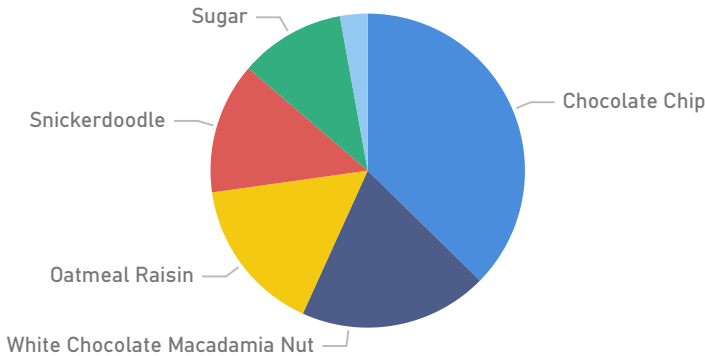
3 accounted for 21.13% of Sum of Day of Week.

Across all 7 Day of Week, Sum of Day of Week ranged from 140 to 525.

Cookie Type	Profit Margin %
Chocolate Chip	60%
Fortune Cookie	50%
Oatmeal Raisin	56%
Snickerdoodle	63%
Sugar	58%
White Chocolate Macadamia Nut	54%
Total	58%

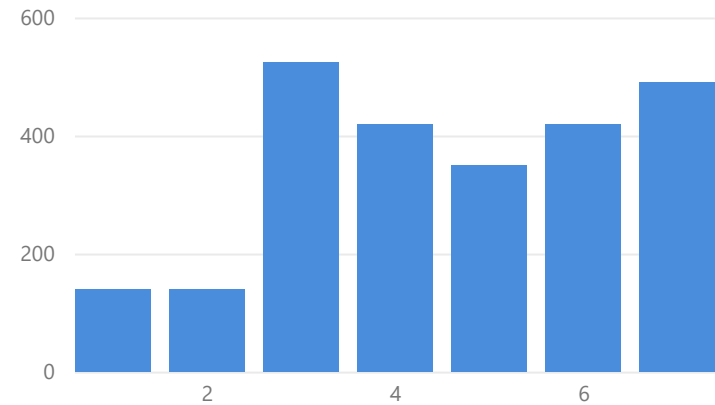
Cookie Type	total profit using quick measure
Chocolate Chip	1,014,718.50
Fortune Cookie	77,100.00
Oatmeal Raisin	434,881.00
Snickerdoodle	367,118.00
Sugar	295,373.00
White Chocolate Macadamia Nut	527,880.00
Total	2,717,070.50

Total Profits by Cookie Type

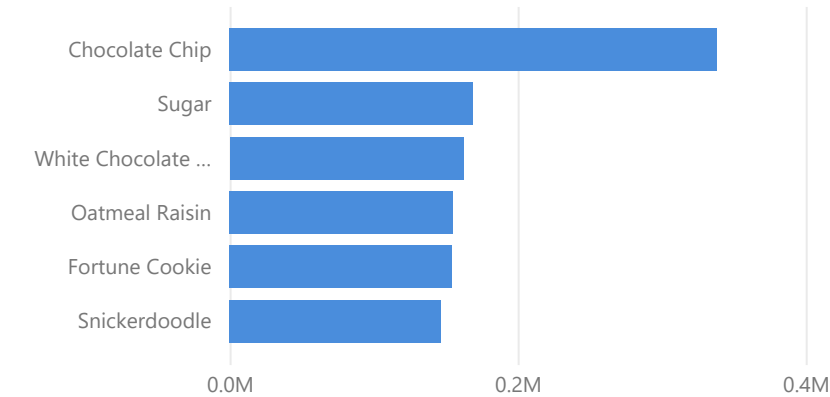


Total Profit using iterator functions
2,717,064.38

Sum of Day of Week by Day of Week



Sum of Units Sold by Cookie Type



Sum of UnitPrice by Country

