



FINANCIAL ANALYSIS DASHBOARD

Sales Overview

Select Date

1/1/2013

12/31/2014

Sales Amount

118.73M

Total Orders

1M

Total Profit

16.89M


Profit Margin

14.23%

Discount...

9.21M

Sales Amount by Country




Sales Trend Over Time



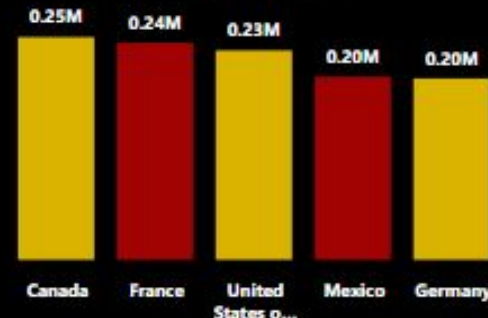
Profit Details



Product category by Sales



Orders by Country



Country

Canada

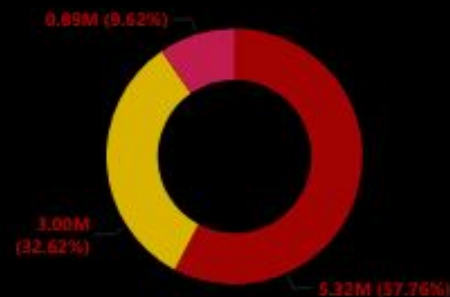
France

Germany

Mexico

United States of America

Discount Offered by Discount Band



Top 5 products by Sales



Sales Amount by Country



Microsoft Bing

© 2014 Microsoft Corporation. All rights reserved.



FINANCIAL ANALYSIS DASHBOARD

Profit Overview

Select Date

1/1/2013

12/31/2014

Sales Amount LY

26.42M

Profit Margin LY

0.15

Sales Amount LY

26.42M

Total Orders LY

265K

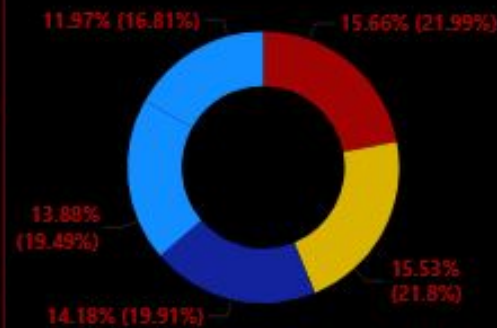
Discount Offere...

2.15M

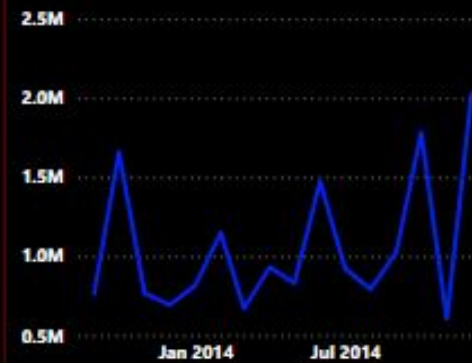
Back



Profit Margin by Country



Profit Trend Over Time



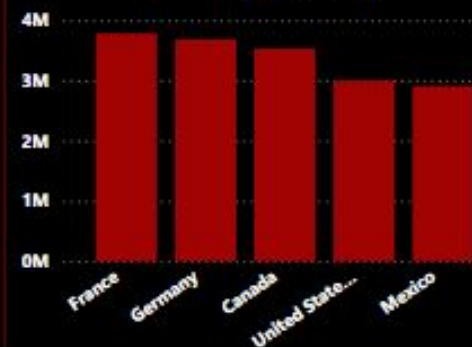
Profit by Product Category



Sales Amount and Total Profit by Country



Profit by Country



Profit by Country



Country



Top 5 Products by Profit

