

FitFlex: Your Personal Fitness Companion

Ideation Phase

Brainstorm & Idea Prioritization

Date	8 March 2025
Team ID	SWTID1741164137146555
Project Name	FitFlex: Your Personal Fitness Companion
Maximum Marks	4 Marks


Brainstorm & Idea Prioritization Template:

Brainstorming provides a free and open environment that encourages everyone within a team to participate in the creative thinking process that leads to problem solving. Prioritizing volume over value, out-of-the-box ideas are welcome and built upon, and all participants are encouraged to collaborate, helping each other develop a rich amount of creative solutions.

Use this template in your own brainstorming sessions so your team can unleash their imagination and start shaping concepts even if you're not sitting in the same room.




Reference: <https://www.mural.co/templates/brainstorm-and-idea-prioritization>


Step-1: Team Gathering, Collaboration and Select the Problem Statement




Brainstorm & idea prioritization

Use this template in your own brainstorming sessions so your team can unleash their imagination and start shaping concepts even if you're not sitting in the same room.

 10 minutes to prepare
 1 hour to collaborate
 2-8 people recommended

 **Before you collaborate**
A little bit of preparation goes a long way with this session. Here's what you need to do to get going.

 10 minutes


A Team gathering
Define who should participate in the session and send an invite. Share relevant information or pre-work ahead.

B Set the goal
Think about the problem you'll be focusing on solving in the brainstorming session.

C Learn how to use the facilitation tools
Use the Facilitation Superpowers to run a happy and productive session.


[Open article](#) →

1
Define your problem statement
What problem are you trying to solve? Frame your problem as a How Might We statement. This will be the focus of your brainstorm.

 5 minutes







PROBLEM

How might we [your problem statement]?



Key rules of brainstorming

To run a smooth and productive session

-  Stay in topic.
-  Encourage wild ideas.
-  Defer judgment.
-  Listen to others.
-  Go for volume.
-  If possible, be visual.

Step-2: Brainstorm, Idea Listing and Grouping

2

Brainstorm

Write down any ideas that come to mind that address your problem statement.

🕒 10 minutes

TIP

You can select a sticky note and hit the pencil [switch to sketch] icon to start drawing!

Person 1

Users can log their workouts, steps, calories, and exercise routines.

Person 2

Allow users to set fitness goals and monitor their progress.

Person 3

Fetch real-time data from third-party fitness APIs like Fitbit or Apple Health.

Person 4

Users can share achievements and challenge friends to workouts.

3

Group ideas

Take turns sharing your ideas while clustering similar or related notes as you go. Once all sticky notes have been grouped, give each cluster a sentence-like label. If a cluster is bigger than six sticky notes, try and see if you can break it up into smaller sub-groups.

🕒 20 minutes

TIP

Add customizable tags to sticky notes to make it easier to find, browse, organize, and categorize important ideas as themes within your mural.

Activity &
Goal
Tracking

Integration
& Data
Syncing

Community
& Motivation

Step-3: Idea Prioritization

4

Prioritize

Your team should all be on the same page about what's important moving forward. Place your ideas on this grid to determine which ideas are important and which are feasible.

20 minutes

TIP

Participants can use their cursors to point at where sticky notes should go on the grid. The facilitator can confirm the spot by using the laser pointer holding the H key on the keyboard.

