

Super Stores Sales Dashboard

Sales

1.6M

Quantity

22K

Profit

175K

AvgDelivery Days

4

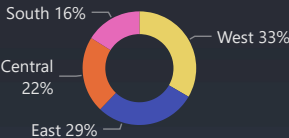
Central

East

South

West

Sum of Sales by Region



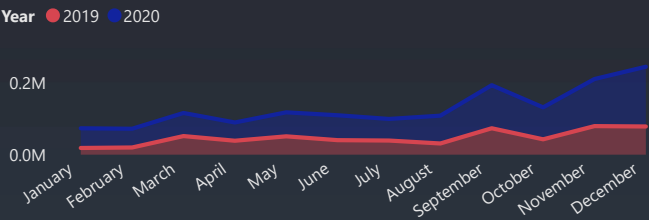
Sum of Sales by Segment



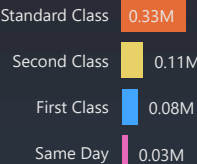
Sum of Sales by Payment Mode



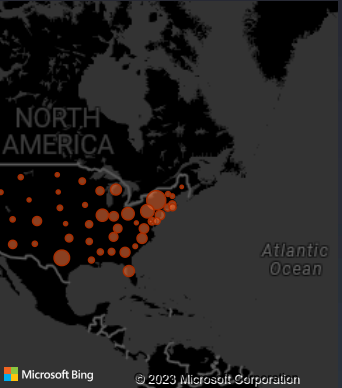
Monthly sales by YoY



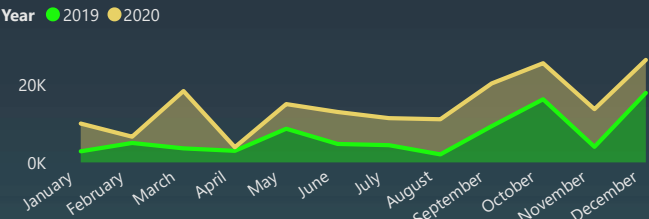
Sales by Ship mode



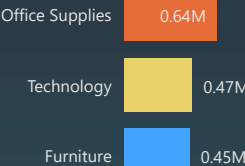
Sum of Sales and Sum of Profit by State



Monthly profit by YoY



Sales by Category



Sales by Sub- Category

