

# Credit Card Customer Report

Total Revenue  
\$55.3M

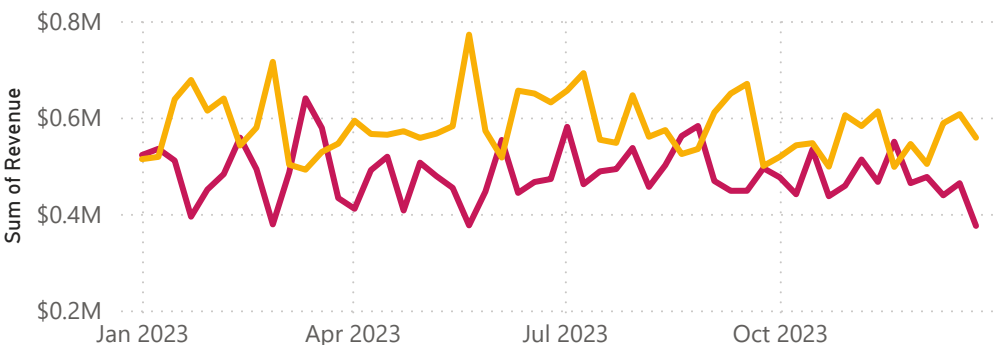
Income  
\$576M

Total Interest  
\$8M

Cust SS  
3.19

Revenue by Week

Gender ● F ● M



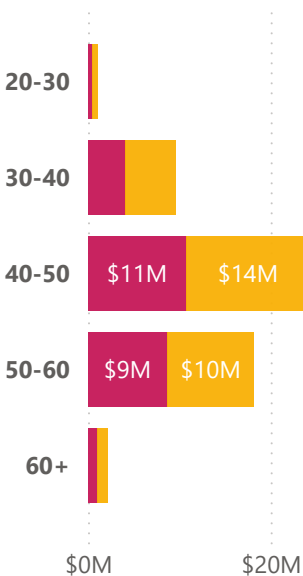
Q4

Q3

Q2

Q1

Revenue by Age Group



M

\$30.2M

F

\$25.1M

Week\_Start\_Date

All

Silver

Blue

Gold

Platinum

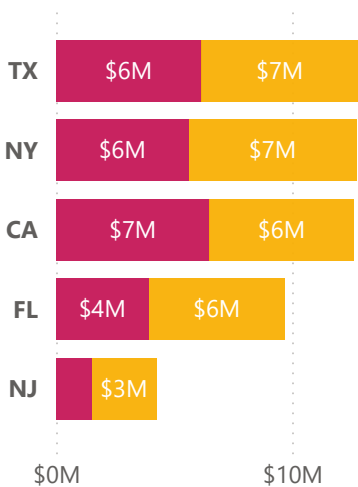
Swipe

Online

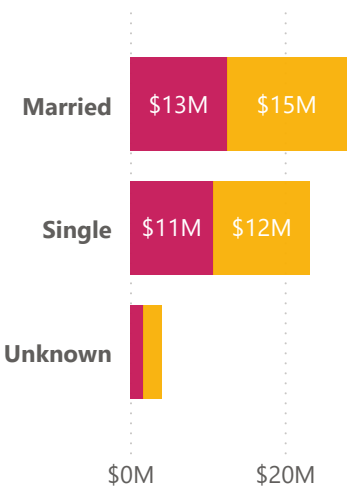
Chip

Customer_Job	Sum of Revenue	Sum of Interest_Earned	Sum of Income
Retirees	\$45,35,184.2	\$6,30,359	\$4,86,75,030
Blue-collar	\$69,04,278.6	\$9,52,801	\$7,22,62,158
Selfemployeed	\$82,61,757.8	\$11,19,742	\$7,53,13,288
Govt	\$81,11,701.4	\$11,60,016	\$8,87,73,989
White-collar	\$1,01,14,655.9	\$14,41,074	\$10,39,30,055
Businessman	\$1,73,87,832.3	\$25,39,390	\$18,69,59,919
Total	\$5,53,15,410.2	\$78,43,382	\$57,59,14,439

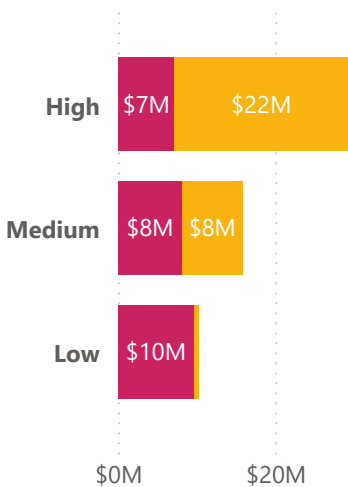
Top 5 states



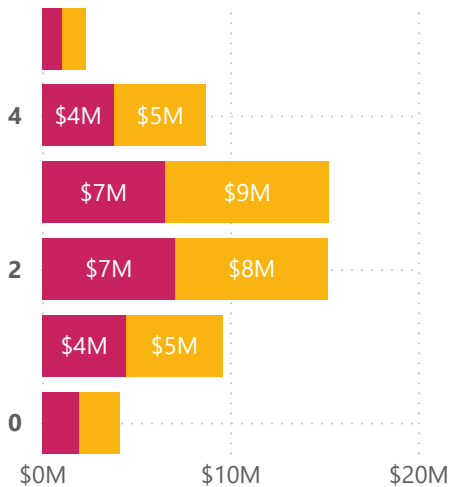
Revenue by Marital Status



Revenue by Income group



Revenue by Dependent



Revenue by Education

