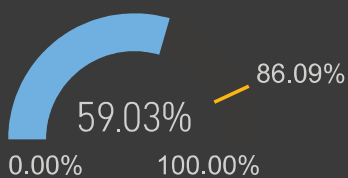
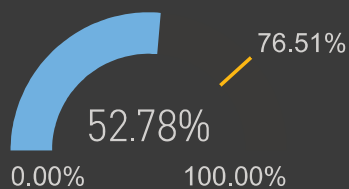


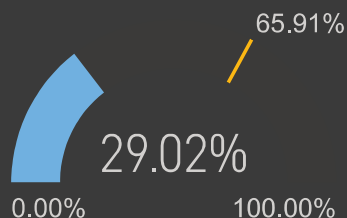
## Ontime Target



## In full Target



## Otif Target



## Orders

City	Ot rate	If rate	Otif rate
Ahmedabad	58.16%	54.20%	29.33%
Surat	61.21%	52.55%	30.07%
Vadodara	57.98%	51.56%	27.78%
<b>Total</b>	<b>59.03%</b>	<b>52.78%</b>	<b>29.02%</b>

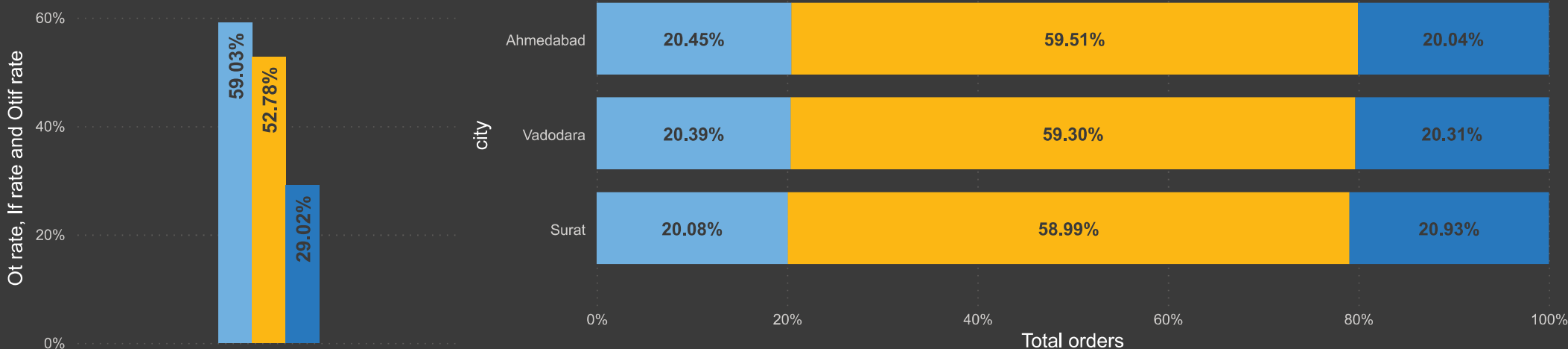
Month Name

March	April	May	June	July	August
-------	-------	-----	------	------	--------

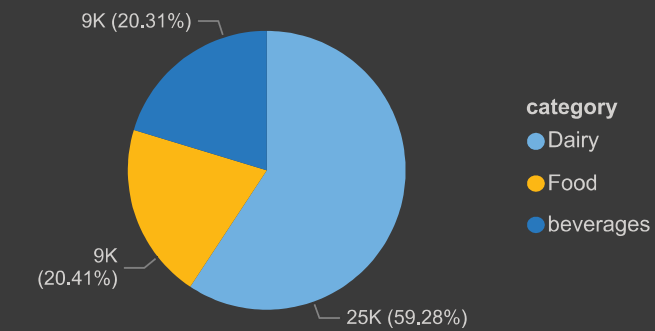
## Ot rate, If rate and Otif rate

category ● beverages ● Dairy ● Food

● Ot rate ● If rate ● Otif rate



Total orders by category



Month Name

All

10

36



Quarter

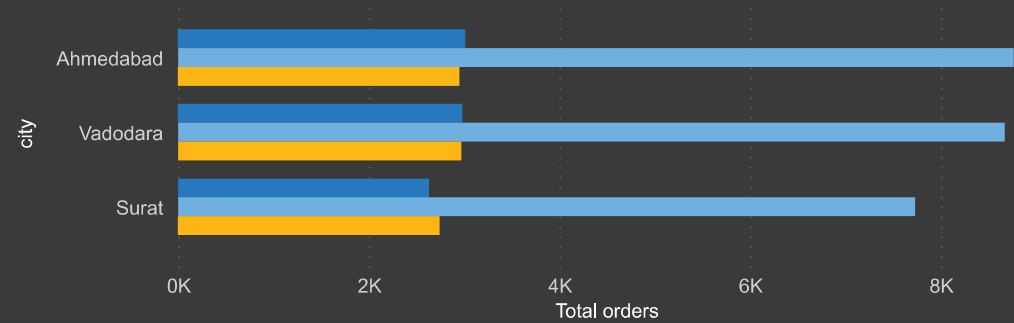
1

2

3

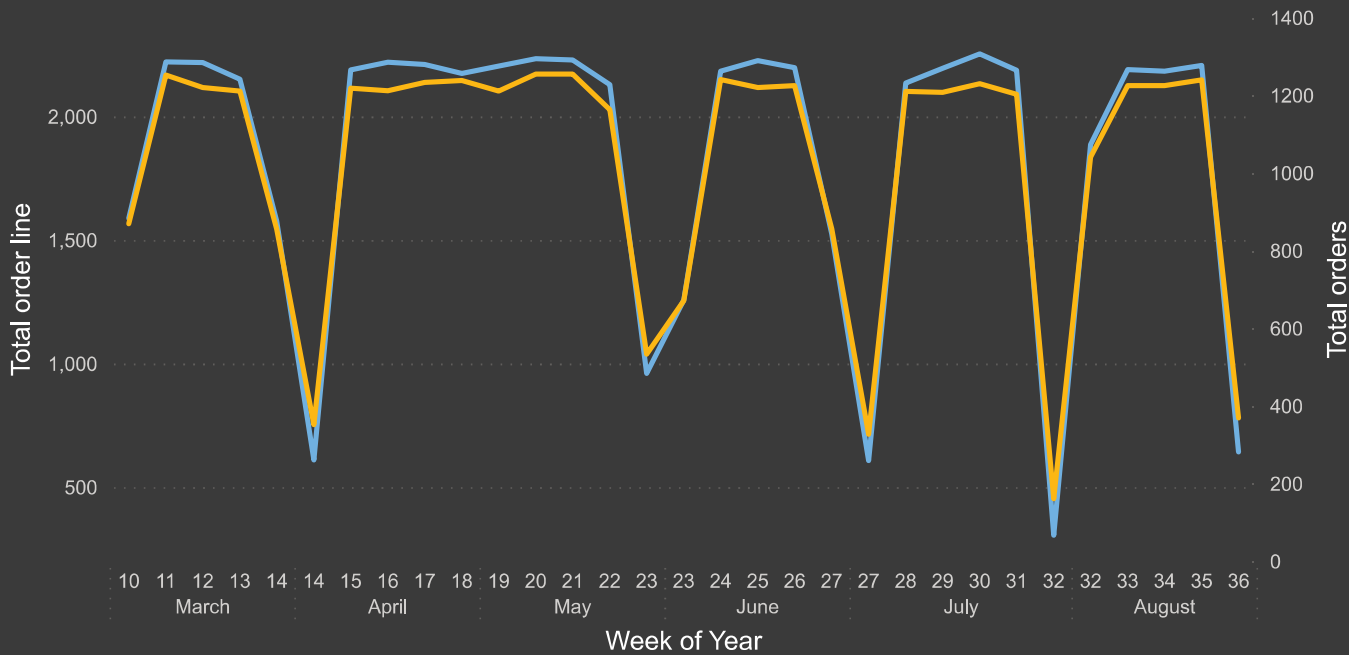
Total orders by city and category

category beverages Dairy Food



Total order line and Total orders by Month Name and Week of Year

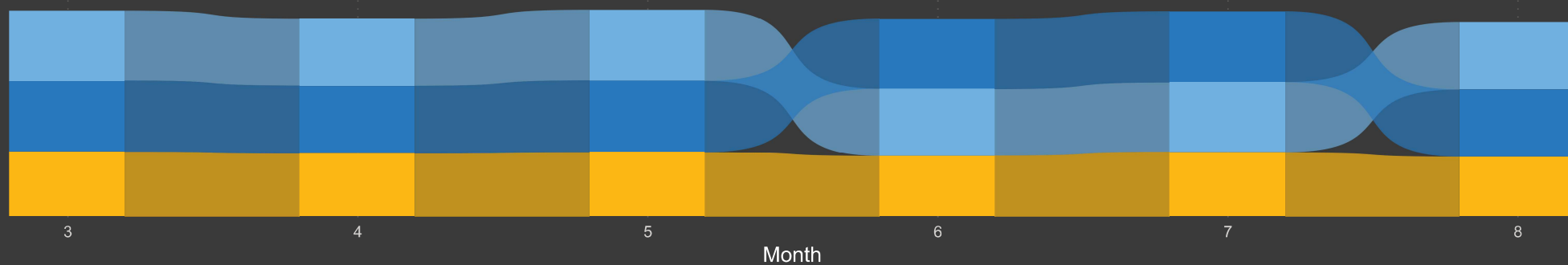
Total order line Total orders



customer_name	beverages	Dairy	Food	Total
Acclaimed Stores	783	2603	759	3510
Atlas Stores	475	1322	506	1646
Chiptec Stores	482	1320	488	1642
Coolblue	526	1825	540	2437
Elite Mart	495	1330	497	1637
Expert Mart	492	1366	523	1657
Expression Stores	512	1336	483	1662
Info Stores	483	1361	475	1669
Logic Stores	474	1378	490	1676
Lotus Mart	751	2653	758	3550
Propel Mart	718	1965	720	2424
Rel Fresh	743	1987	731	2457
Sorefoz Mart	517	1352	465	1661
Vijay Stores	702	2023	758	2468
Viveks Stores	469	1339	470	1633
Total	8622	25160	8663	31729

## total quantity order by Month and city

city ● Ahmedabad ● Surat ● Vadodara



VOFR

96.61%

LIFR

66.04%

OT Rate

59.35%!

IF Rate

54.20%!

OTIF Rate

28.46%!

Ot rate

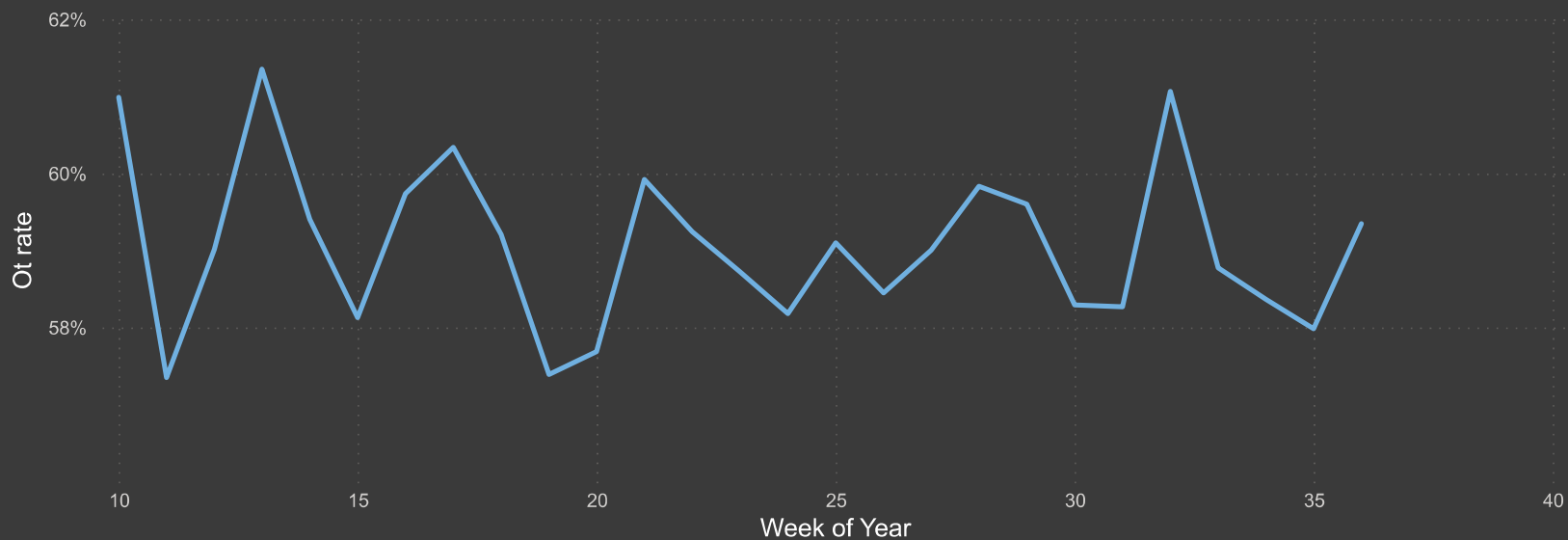
if rate

Otif rate

LIFR

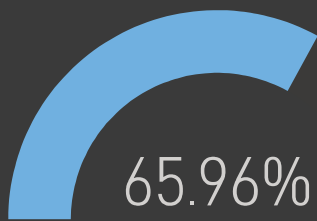
VOFR

Ot rate by Week of Year



# Order Lines

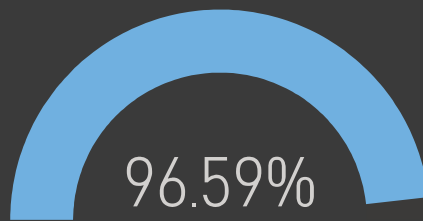
LIFR



0.00%

100.00%

VOFR



100.00%

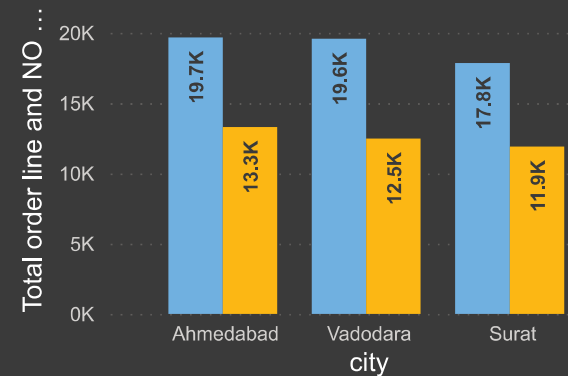
product\_name LIFR LIFR by Month VOFR VOFR by Month

+	AM Biscuits 250	65.16%		96.58%	
+	AM Biscuits 500	66.10%		96.49%	
+	AM Biscuits 750	68.05%		96.85%	
+	AM Butter 100	66.66%		96.59%	
+	AM Butter 250	63.52%		96.36%	
+	AM Butter 500	65.19%		96.46%	
+	AM Curd 100	66.73%		96.62%	
+	AM Curd 250	67.05%		96.72%	
+	AM Curd 50	65.55%		96.62%	
+	AM Ghee 100	65.75%		96.59%	
+	AM Ghee 150	66.72%		96.69%	
+	AM Ghee 250	65.25%		96.53%	
+	AM Milk 100	65.55%		96.54%	
+	AM Milk 250	65.91%		96.61%	
+	AM Milk 500	67.51%		96.71%	
+	AM Tea 100	65.32%		96.59%	
+	AM Tea 250	65.16%		96.52%	
+	AM Tea 500	66.14%		96.52%	
	<b>Total</b>	<b>65.96%</b>		<b>96.59%</b>	


total quantity order an...  
● total quantity order ● Total order shipped



Total order line and NO ...  
● Total order line ● NO order shipped in full qlt



Month Name

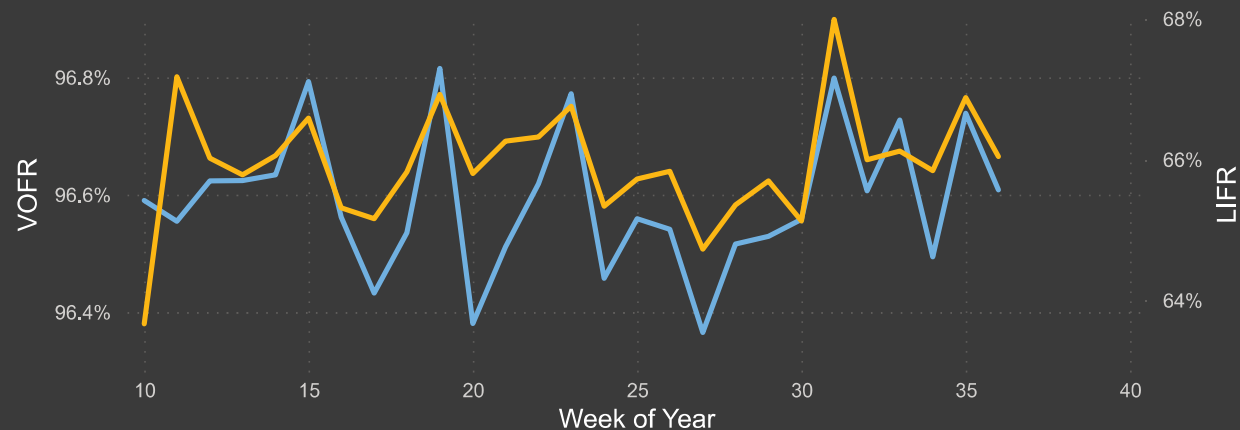


product\_name

- ☐ AM Biscuits 250
- ☐ AM Biscuits 500
- ☐ AM Biscuits 750

VOFR and LIFR by Week of Year

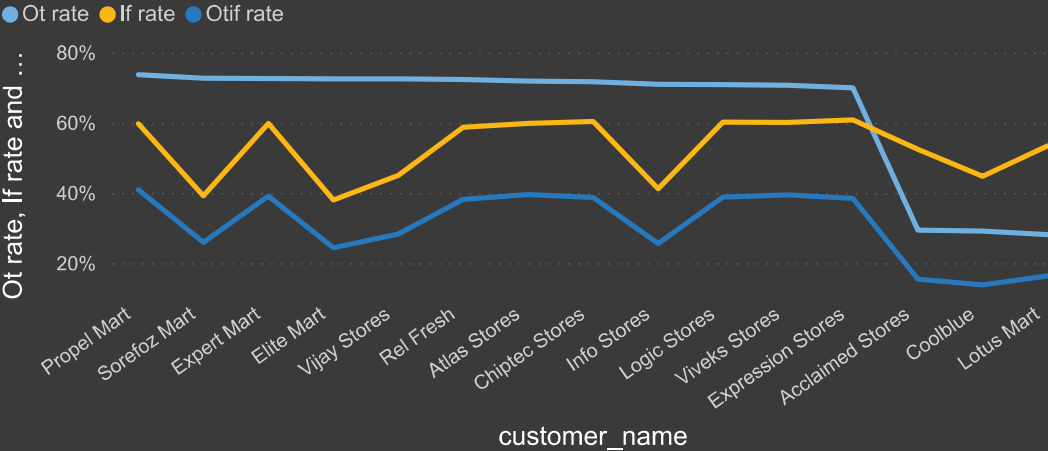
● VOFR ● LIFR



# Customer service

86.09% 76.51% 65.91% 65.96% 96.59%  
Otime target Infull target Otif target LIFR VOFR

Ot rate, If rate, Otif rate, Sum of in\_full, Sum of on\_time and Sum of otif by customer\_name



Total orders by customer\_name

Lotus Mart	Vijay Stores	Coolblue	Logic Stores	Sorefoz Mart	Chipte...	Elite ...
3550	2468	2437	1676	1661		
Acclaimed Stores	Rel Fresh	Propel Mart	Info Stores	Expert Mart	1642	1637
3510	2457	2424	1669	1657		
			Expression Stores	Atlas Stores	Viveks Stores	
			1662	1646	1633	

Customer Name	Total orders	Ot rate	If rate	Otif rate	LIFR	VOFR
Acclaimed Stores	3510	29.43%	52.36%	15.47%	58.93%	95.85%
Atlas Stores	1646	71.81%	59.78%	39.55%	75.48%	97.58%
Chiptec Stores	1642	71.62%	60.35%	38.73%	75.61%	97.58%
Coolblue	2437	29.13%	44.73%	13.75%	51.53%	95.08%
Elite Mart	1637	72.45%	37.94%	24.37%	52.74%	95.29%
Expert Mart	1657	72.54%	59.81%	39.11%	75.48%	97.44%
Expression Stores	1662	69.92%	60.83%	38.39%	75.28%	97.54%
Info Stores	1669	70.94%	41.16%	25.52%	53.05%	95.24%
Logic Stores	1676	70.82%	60.14%	38.78%	74.39%	97.45%
Lotus Mart	3550	28.11%	53.35%	16.34%	60.08%	96.01%
Propel Mart	2424	73.64%	59.74%	40.92%	75.62%	97.70%
Rel Fresh	2457	72.32%	58.69%	38.18%	74.54%	97.43%
Sorefoz Mart	1661	72.67%	39.19%	25.89%	53.40%	95.33%
Vijay Stores	2468	72.45%	44.98%	28.28%	59.23%	95.87%
Viveks Stores	1633	70.61%	60.07%	39.44%	75.06%	97.57%
Total	31729	59.03%	52.78%	29.02%	65.96%	96.59%

Month Name

MarchAprilMayJuneJulyAugust

Quarter

123

Day Name

All

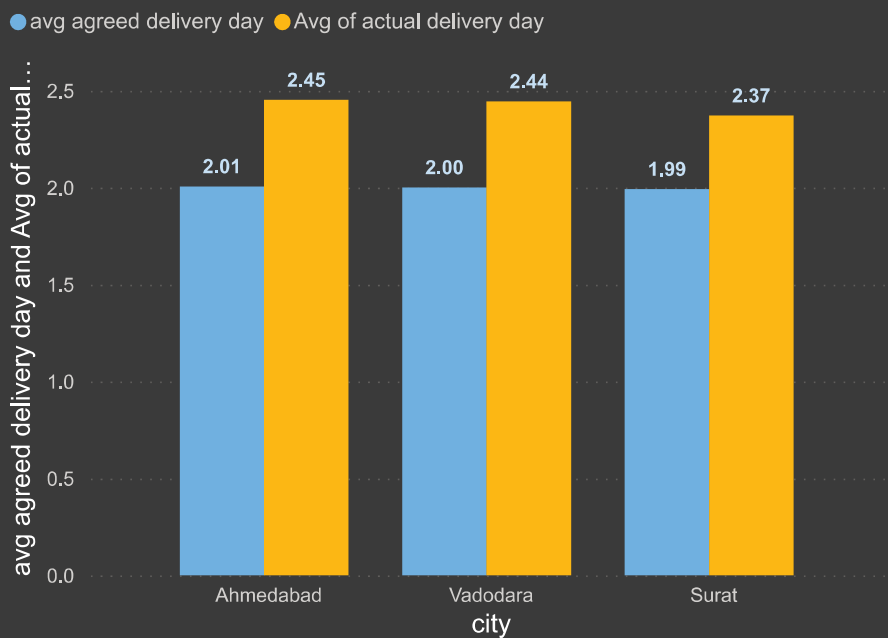
2.001

2.425

0.424

avg agreed delivery dayAvg of actual delivery ...Avg gap Delivery

Avg Agreed delivery day Vs Avg of actual delivery day



customer_name	Avg of actual delivery day	avg agreed delivery day	Avg gap Delivery
Lotus Mart	3.30	2.02	1.28
Coolblue	3.28	2.01	1.27
Acclaimed Stores	3.23	1.98	1.25
Expression Stores	2.23	2.02	0.21
Total	2.42	2.00	0.42

## Delivery days

