



# EMPLOYEE ANALYSIS DASHBOARD

City

Select all

Aaronton

Abbottmouth

Abigailburgh

Job Title by Gender

Male

1030

Other

1003

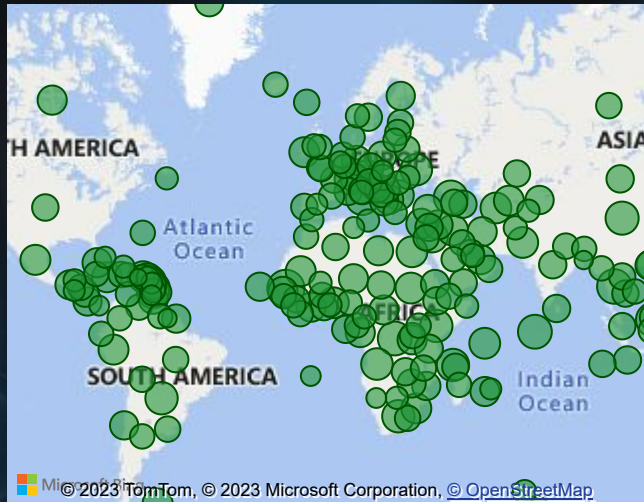
Female

967

Average of Work-Life Balance Score



Count of Employee ID by Country



Job Role

All

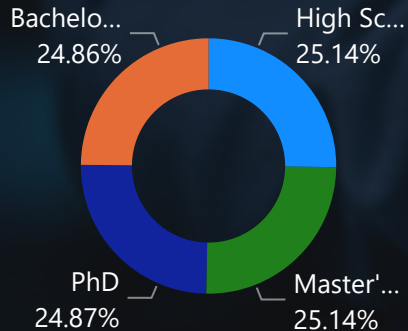
Training Program

All

Education Level

All

Average of Years of Experience by Education Level



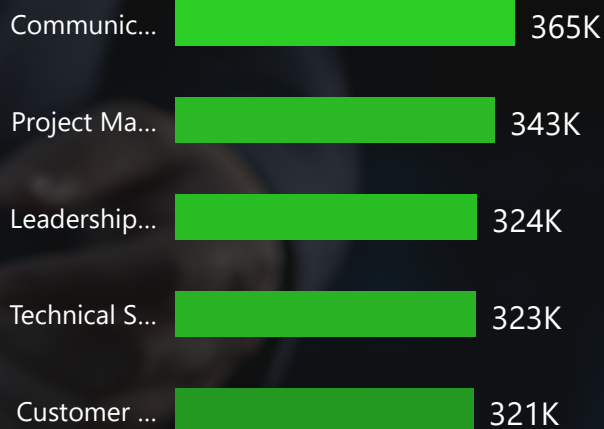
Count of Employee by Status



Count of Status by Month



Sum of Training Cost by Training Program Name



Count of Employee

3000

Avg Years of Exp

10

Avg Engagement Score

2.94

Avg Satisfaction Score

3.02

Avg Desired Salary

65.08K