



# HR ANALYTICS DASHBOARD

Education Field

All

Attrition Count by Gender



Count of Emp

4410

Attrition Count

711

Attrition Rate

16.12%

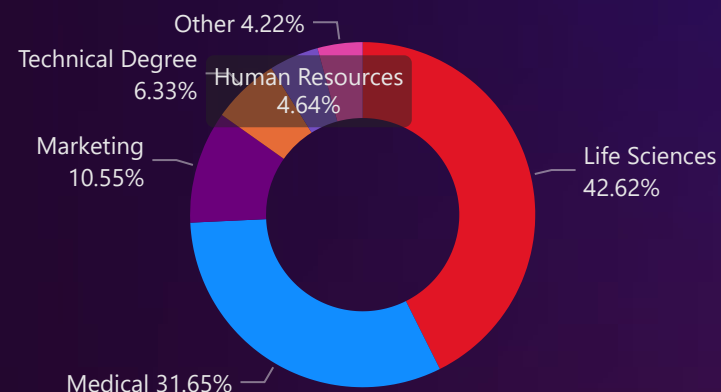
Avg Age

37

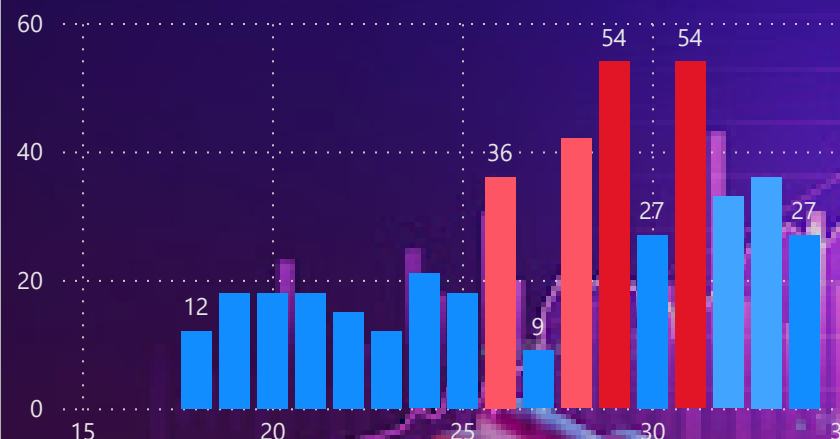
Avg Years at Company

7

Attrition Count by Education Field

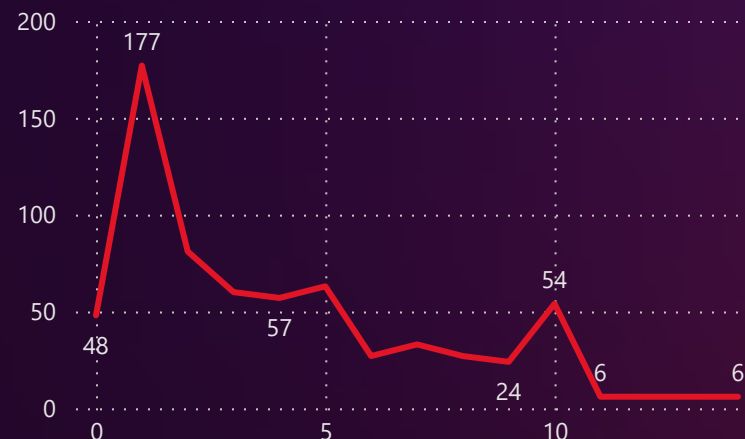


Attrition Count by Age

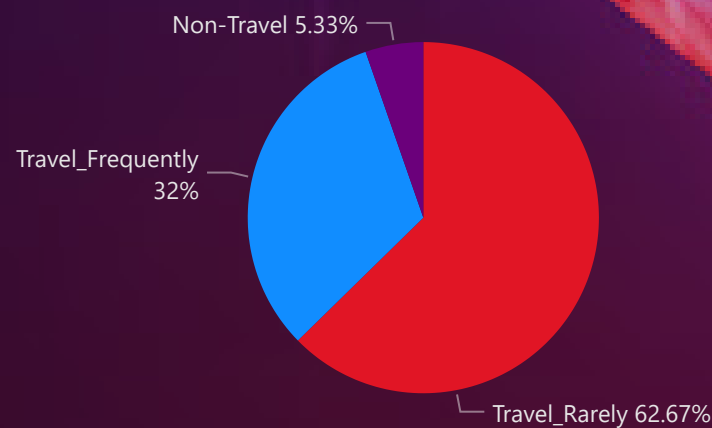


JobRole	1	2	3	4	5	Total
Sales Representative	15	12	3	3	3	36
Sales Executive	66	57	30	6	6	165
Research Scientist	54	72	18	9	6	159
Research Director	27	21	3	3	3	57
Manufacturing Director	15	18	3	12		48
Manager	12	27			3	42
Laboratory Technician	39	48	24	12	3	126
Human Resources	12		3	6		21
Healthcare Representative	12	30	12		3	57
Total	252	285	96	51	27	711

Attrition Count by Years At Company



Attrition Count by Business Travel



Attrition Count by Job Role

