

Patient Report

Age of patient

Age

21

81



No. of people

768

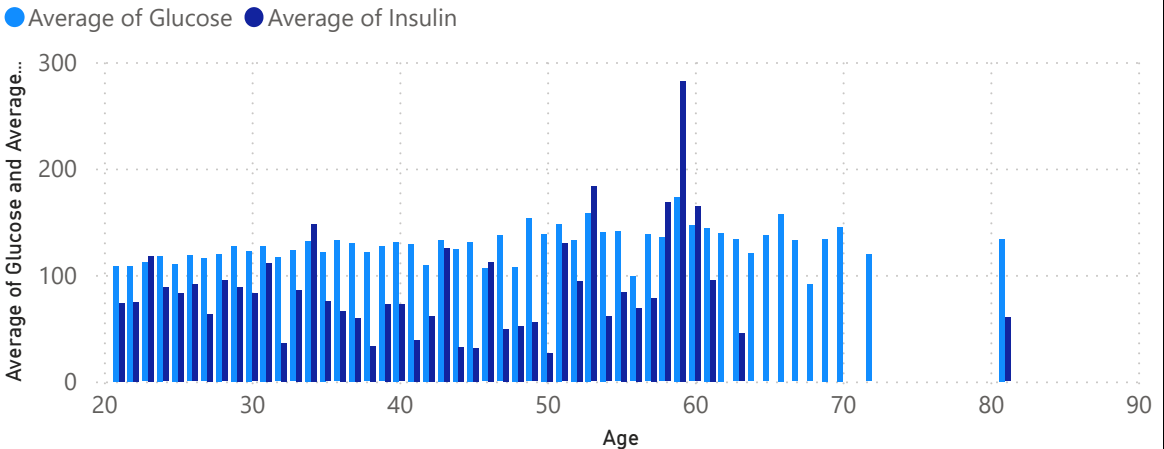
Is diabetic?

Outcome

0

1

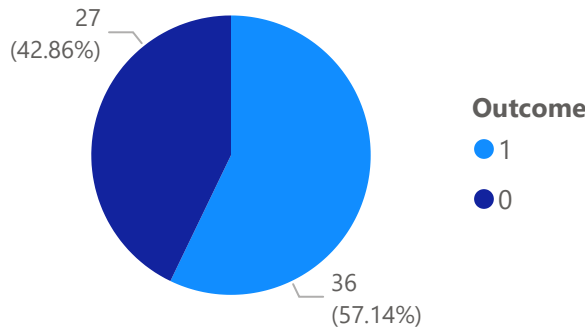
Average of Glucose and Average of Insulin by Age



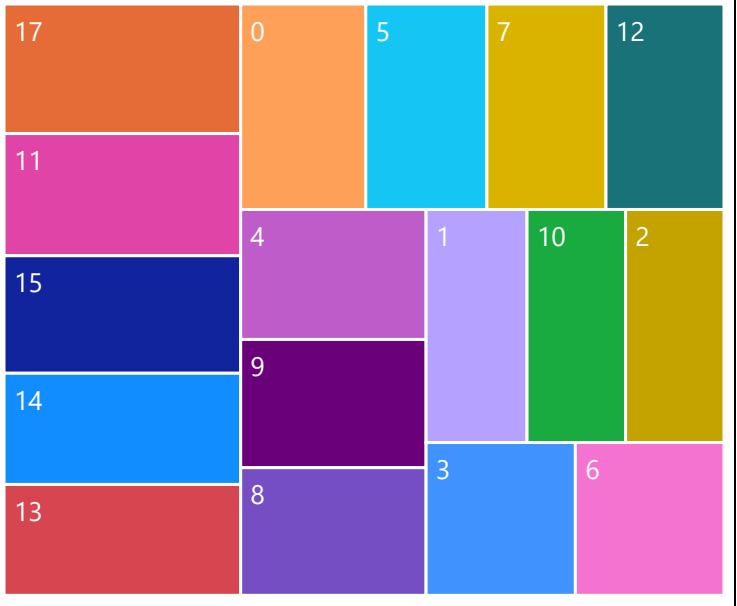
Avg. BP by Insulin

Insulin	Average of BloodPressure
0	67.47
14	78.00
15	62.00
16	58.00
18	65.00
22	78.00
23	70.00
25	24.00
29	90.00
32	78.00

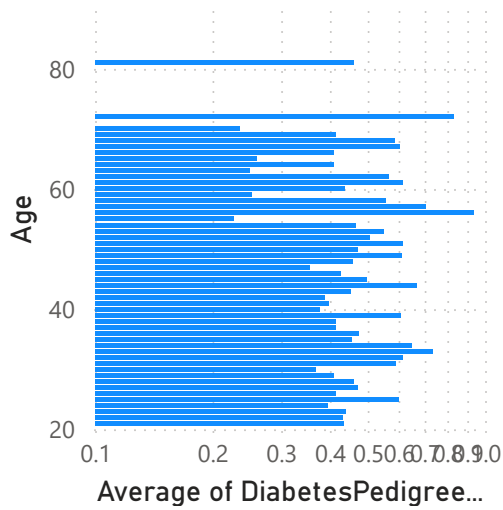
Median of Age by Outcome



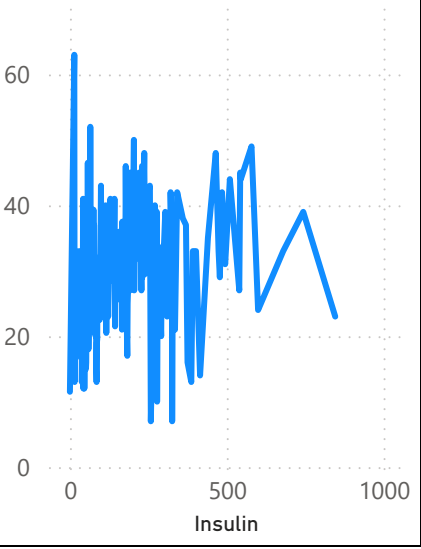
Average of BMI by Pregnancies



Average of DiabetesPedigreeFunction by Age



Average of SkinThickness by Insulin



Prediction Report

No. of people

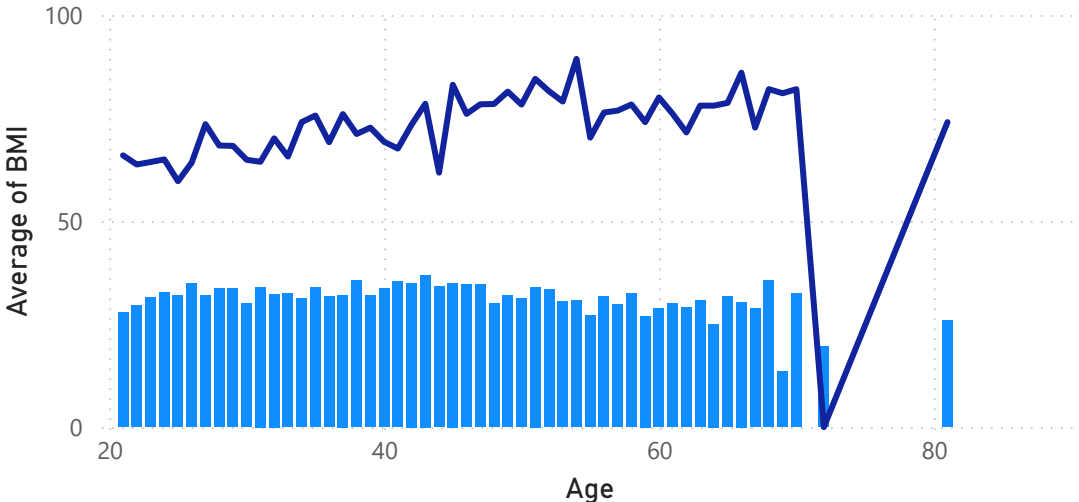
768

0.35

Average of
Outcome

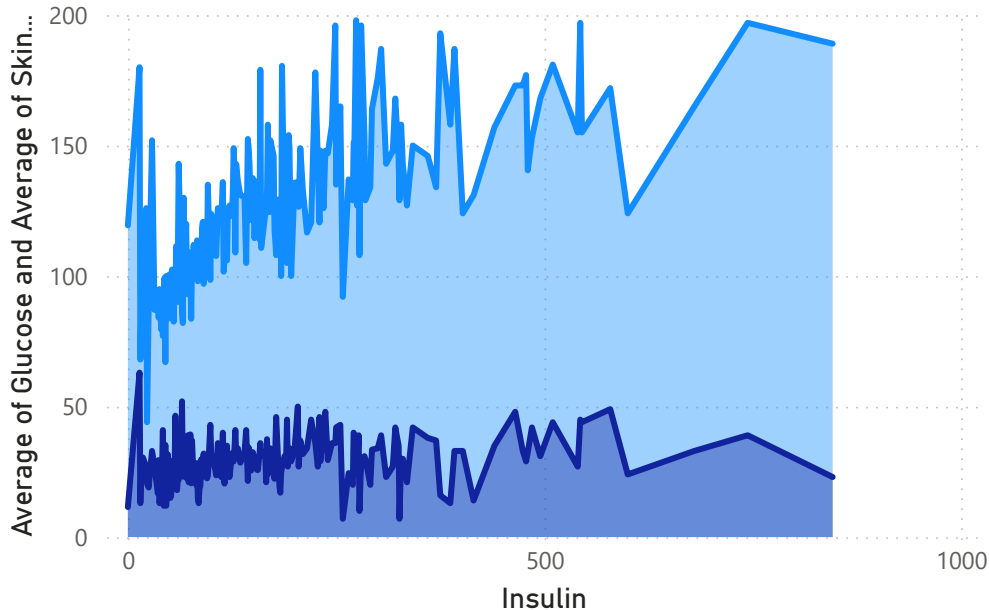
Average of BMI and Average of BloodPressure by Age

● Average of BMI ● Average of BloodPressure



Average of Glucose and Average of SkinThickness by Insulin

● Average of Glucose ● Average of SkinThickness



Glucose Average of DiabetesPedigreeFunction

0	0.38
44	0.59
56	0.33
57	0.42
61	0.24
62	0.39
65	0.60
67	0.19
68	0.24
71	0.44
72	0.28
73	0.33

Insulin Average of DiabetesPedigreeFunction

0	0.42
14	2.42
15	0.26
16	0.77
18	0.37
22	0.44
23	0.32
25	0.56
29	0.73
32	0.10
36	0.35
37	0.33

Average of Outcome and Average of Glucose by Pregnancies

