

Navigation

Action

Home

Details



HR Dashboard

Total Employee

1,470



Male

882

60%



Female

588

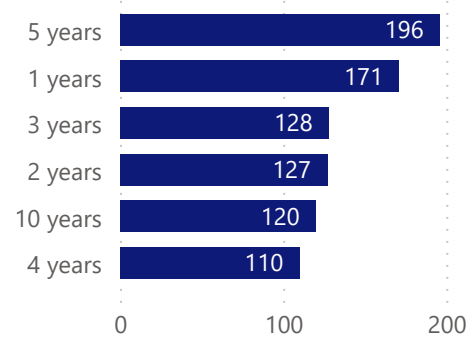
40%

Due for promotion

72

4.9%

Service year



Active Workers

1,353

92%

Female

117

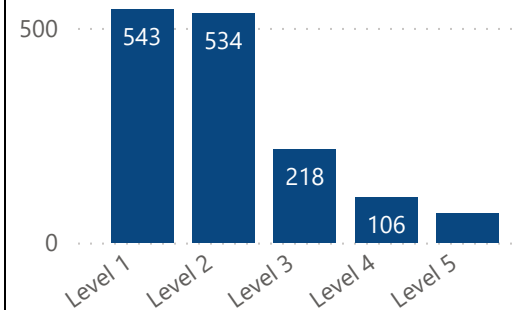
8.0%

Due for promotion

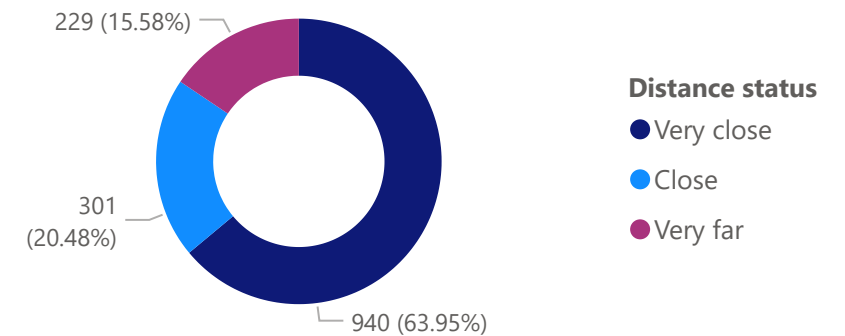
1,398

95.1%

Total Emp by Job level



Total Emp by Distance status



Navigation

HR Dashboard

Total Employee

1,470



Male

882

60%



Female

588

40%

Home

Action

Details

EmployeeNumber will be retrained

23	1
36	1
58	1
80	1
81	1
119	1
131	1
158	1
162	1
165	1
202	1
244	1
253	1
254	1

Total

117

EmployeeNumber Due for promotion

58	1
80	1
83	1
117	1
119	1
145	1
162	1
165	1
244	1
259	1
264	1
302	1
319	1
329	1

Total

72

Those are the set
of employees
that would either
need to be
promoted or
retired

Navigation

Home

Detail

Action

HR Dashboard

Total Employee

1,470



Male

882

60%



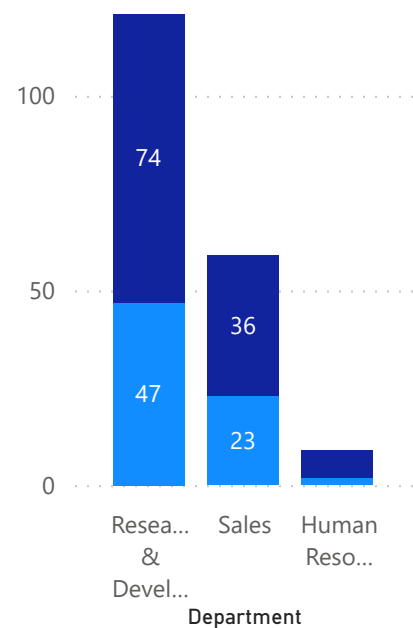
Female

588

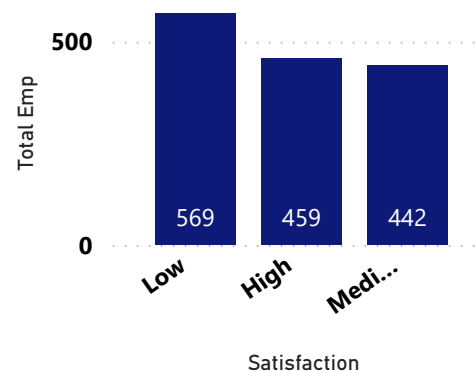
40%

Due for promotion and due for retrained by Department

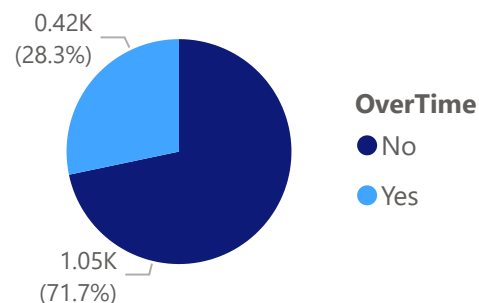
Due for promotion (Blue) will be retrained (Orange)



Total Emp by Satisfaction



Count of EmployeeCount by OverTime



High rating

84.6%

Low rating

15%

JobRole	Total Emp	Due for promotion	will be retrained
Sales Executive	326	16	20
Research Scientist	292	3	5
Laboratory Technician	259	3	5
Manufacturing Director	145	4	9
Healthcare Representative	131	16	13
Total	1,470	72	117