

Credit Card Transaction Report

Revenue

55M

Amount

45M

Total Interest

8M

Count

656K

Q4

Q3

Q2

Q1

Week_Start_Date

All

Silver

Blue

Gold

Platinum

F

M

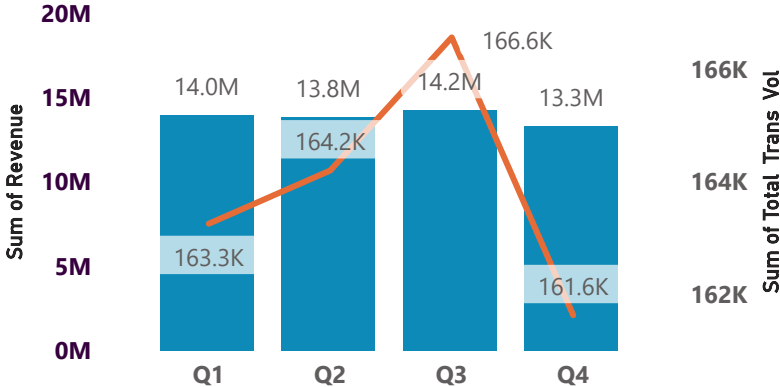
Med

Low

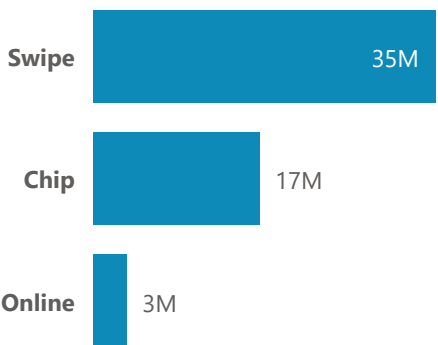
High

QTR Revenue and Total_Trans_Count

● Sum of Revenue ● Sum of Total_Trans_Vol



Revenue by Card_Use



Card_Category	Sum of Revenue	Sum of Total_Trans_Amt	Sum of Interest_Earned
---------------	----------------	------------------------	------------------------

Blue	46139398	36957875	6495888
------	----------	----------	---------

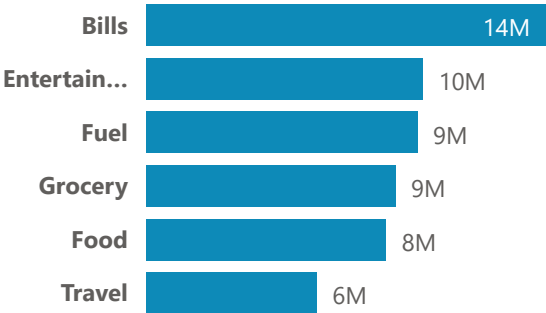
Gold	2454072	2024078	373784
------	---------	---------	--------

Platinum	1135608	953314	161629
----------	---------	--------	--------

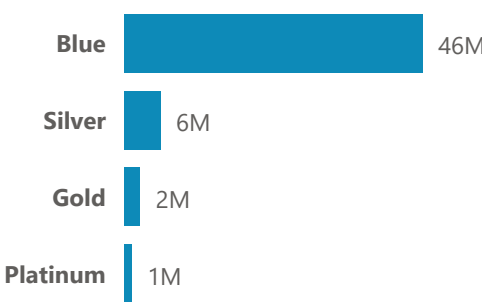
Silver	5586332	4586746	812081
--------	---------	---------	--------

Total	55315410	44522013	7843382
-------	----------	----------	---------

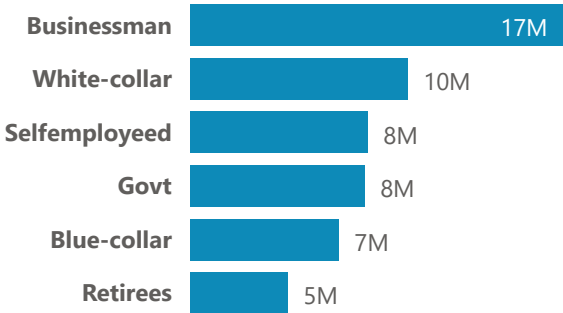
Revenue by Exp Type



Revenue by Card Category



Revenue by Job



Revenue by Education

