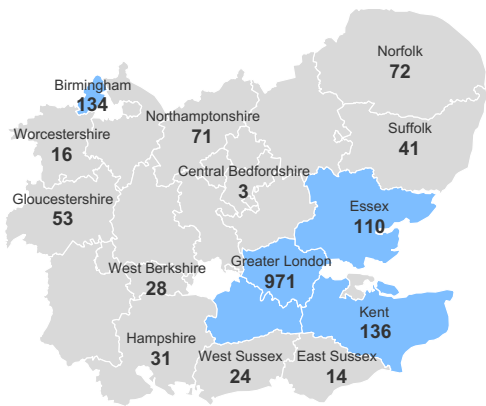


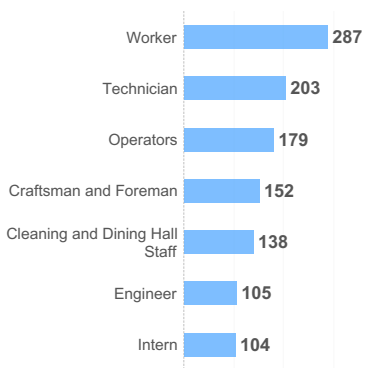
How are the applications coming in from the South of England?

How many applications did we receive from which province?




Greater London received the highest number of applications with 971, while Essex and Kent received 110 and 136 applications respectively. Other regions had lower numbers of applications. This suggests that London and its surrounding areas received a higher proportion of applications.

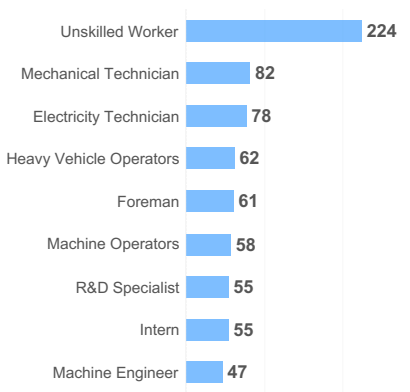
How many applicants for which positions?



Gender Distribution

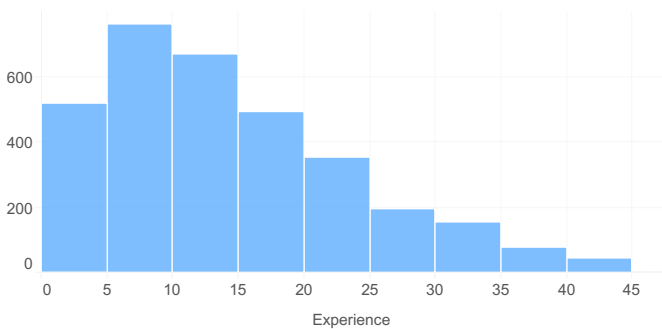


How many applicants for which roles?

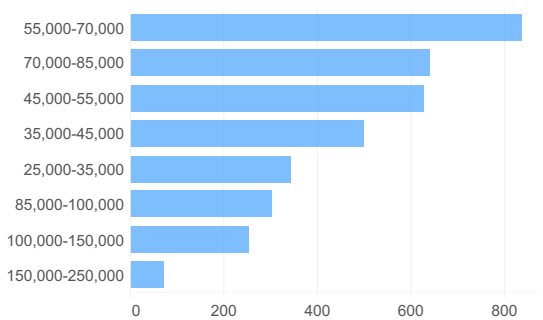


According to recruitment data, a total of 3,270 applications were received, of which 1,719 were male (53%) and 1,551 were female (47%) In terms of positions, the highest number of applicants was for the position of Laborer with 287 applicants, followed by Technician with 203 applicants and Operator with 179 applicants. In terms of specific roles, the highest number of applicants was for the position of Unskilled Laborer with 224 applicants, followed by a total of 160 applicants for technical roles (Mechanical and Electrical Technician) and 61 applicants for the managerial level position of Foreman.

What is the experience distribution of the applicants?



How many people demand how much money?



In the recruitment data, applicants' experience ranges between 0-45 years, with the highest number of applications coming from candidates with 5-10 years of experience. When salary expectations are analyzed, the most demanded range is 55,000-70,000, followed by 70,000-85,000 and 45,000-55,000. In the recruitment data, applicants' experience ranges between 0-45 years, with the highest number of applications coming from candidates with 5-10 years of experience. When salary expectations are analyzed, the most demanded range is 55,000-70,000, followed by 70,000-85,000 and 45,000-55,000.