

# Brazil E-Commerce Dashboard (Olist Dataset)

REVIEW SCORE

4.1

No of Customers

96096

Gross Merchandise Value

\$15,843,553.24

Avg Delivery Days

11.7

No of Orders

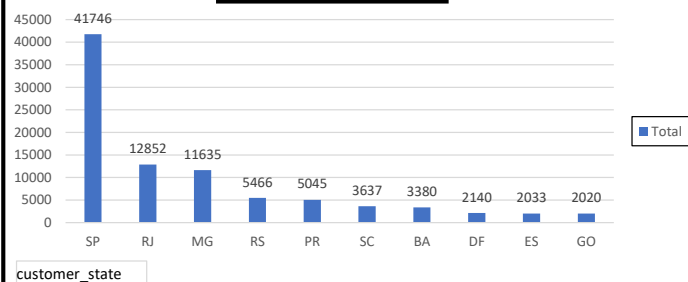
99441

Average Order Value

159.3

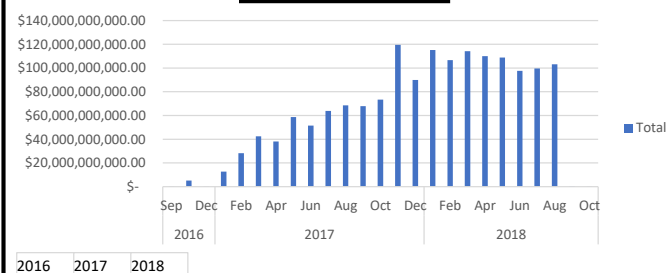
Count of Orders

Top 10 States by Orders



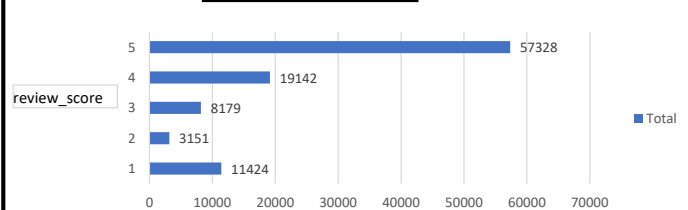
GMV1

Revenue Trend (GMV)



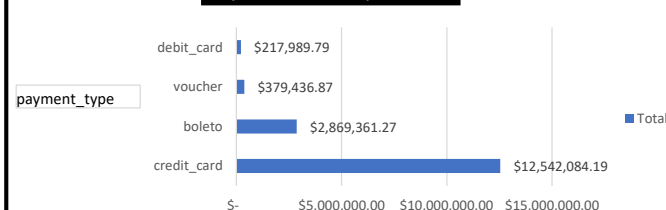
Count of review\_score

Average Review Score



Payment\_value

Payment Value by Method



Count of Orders

Orders Trend Over Time

