

BATCH 2016

TPO REGISTRATION PROCEDURE

I. HOW TO REGISTER?

- Go to <http://tpo.jec-jabalpur.org> and click on “Register Here” Button

The screenshot shows the JEC Jabalpur Training & Placement Office website. The top navigation bar includes links for Home, About Us, Recruiters, Contact, and Help / Register. The main content area is divided into two sections: STUDENT LOG-IN and NOTICE BOARD.

STUDENT LOG-IN

Select Batch: [Dropdown menu]
Roll Number: [Text input]
Password: [Text input]
Log-in: [Green button]

Having trouble logging-in? [Click here for help.](#)

2016 Batch Campus
Register Here: [Blue button]

NOTICE BOARD

Last Updated: 28-Aug-2015

Organization	Event Type	Event Date	Event Time	Event Venue	Batch	Course / Branch	Date
(Login for details)	Campus Drive - 1	13-Sep-2015		Jabalpur Engineering College	2015	All	28-Aug-2015
JEC - TPO	Online Registration Start	26-Jul-2015	10:00AM	Online: here	2015	All	25-Jul-2015
TCS	TCS Codevita Registrations	26-Jul-2015		Login to view details	2015	All	25-Jul-2015
JEC - TPO	Portal Launch	13-May-2015	10:00AM	Online: here	2015	All	14-Apr-2015

[See all notices...](#)

- Fill the registration form properly and click on “Register” button.

The screenshot shows the JEC Jabalpur Training & Placement Office Registration form. The top navigation bar includes links for Home, About Us, Recruiters, Contact, and Help / Register. The main content area is divided into two sections: Registration and INSTRUCTIONS & GUIDELINES.

Registration

IP Address : 117.222.27.134 - this form is being monitored for false registration

Batch: [Dropdown menu: 2016]
First Name: [Text input: Mayank]
Last Name: [Text input: Kumar]
Roll Number: [Text input: 0201CS121047]
E-mail: [Text input: mayanktg@gmail.com]
Security Question: [Dropdown menu: What is your mother's maiden name?]
Security Answer: [Text input: geeta]
Register: [Green button] Reset: [Blue button]
by registering you agree to share your details with us

INSTRUCTIONS & GUIDELINES

USE MOZILLA FIREFOX OR GOOGLE CHROME ONLY

DO NOT USE INTERNET EXPLORER

FOLLOW THE INSTRUCTIONS PROVIDED ALONG WITH THE FORM

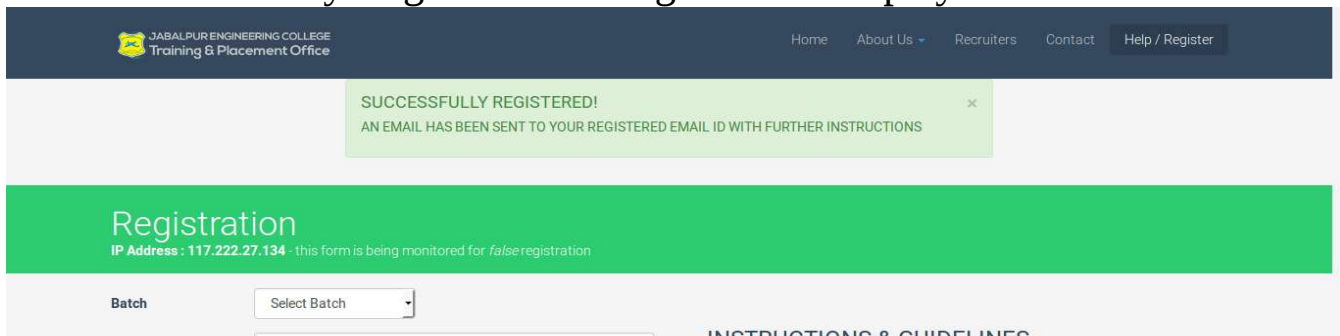
SAMPLE INPUT

Batch : 2015
First Name : ASHOK KUMAR
Last Name : PANDEY
Roll Number : 0201IT0000XX
E-mail : yourself@domain.com
Security Question : Your dream company is?
Security Answer : BHEL

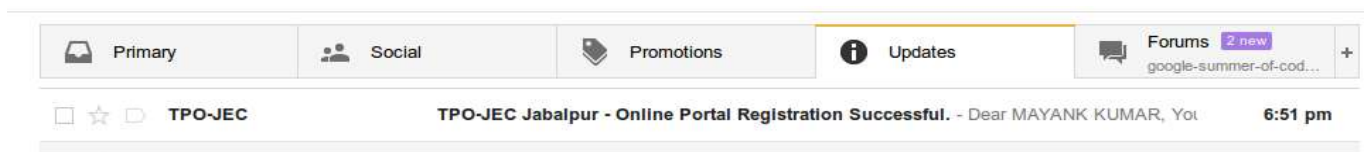
USE FOLLOWING LINKS FOR HELP & SUPPORT

E-mail : tpohelp@jec-jabalpur.org
Get in touch with : [Student Coordinators](#)
Get Reference by reading : [Registration Help Instructions \(pdf\)](#)

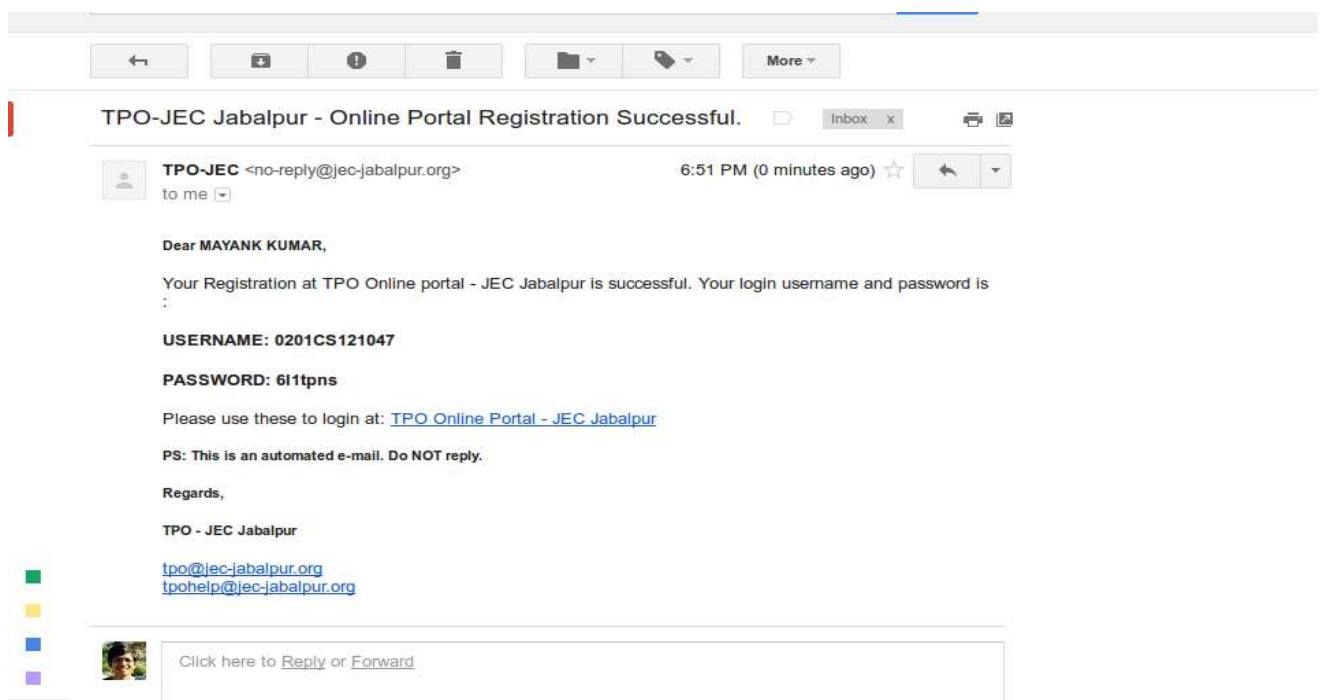
- Successfully Registered message will be displayed.




- You will receive an email at your registered email address.



- Note your username and password and then click on “TPO Online Portal – JEC Jabalpur”



- Your account is still inactive. Send an activation mail to your registered email account.


JABALPUR ENGINEERING COLLEGE
 Training & Placement Office

[Home](#)
[About Us](#)
[Recruiters](#)
[Contact](#)
[Help / Register](#)

STUDENT LOGIN HELP

Get Help regarding various login problems.

Batch


Username(Roll Number)

Problem?

☐ Forgot Password (2 step process)
 ☐ Wrong Recovery Email Entered
 ☒ Forgot Security Question/Answer (login required)
 ☐ Send Account Activation Email

2016 Batch Registration

- Email Sent Succesffuly message is diplayed.


JABALPUR ENGINEERING COLLEGE
 Training & Placement Office

[Home](#)
[About Us](#)
[Recruiters](#)
[Contact](#)
[Help / Register](#)

EMAIL SENT SUCCESSFULLY!
 AN EMAIL HAS BEEN SENT TO YOUR REGISTERED EMAIL ID WITH FURTHER INSTRUCTIONS


STUDENT LOGIN HELP

Get Help regarding various login problems.

Batch

- Now again go to your email account and click on the activation link appeared in new email

TPO LOGIN HELP - INSTRUCTIONS - ACCOUNT ACTIVATION


TPO Helpdesk - JEC Jabalpur
6:57 PM (0 minutes ago)

to me

Dear MAYANK KUMAR,

Please follow the link :

<http://tpo.jec-jabalpur.org/v3/login/activate.php?key=d0ca3904ccab7fba7016bd0076c5b910&batch=2016&username=0201CS121047>


to activate your account on JEC TPO Online Portal.

PS: This is an automated E-mail. DO NOT REPLY.


Regards

TPO Helpdesk

tpohelp@jec-jabalpur.org



- Account Activated message is displayed. Now login to your account using the username and password sent earlier.


[Home](#)
[About Us](#)
[Recruiters](#)
[Contact](#)
[Help / Register](#)

ACCOUNT ACTIVATED!

login to your account

STUDENT LOG-IN

Batch

2016

Username(Roll Number)

0201CS121047

Password


Log-in

Having trouble logging-in? [Click here for help.](#)

2016 Batch Registration

Register

- You have been successfully logged in! Now you have to fill your TPO FORM.



Dashboard

Assessment Test

Details

Account

Dashboard

See all the latest notice here.

USER INFORMATION

Roll Number

0201CS121047

First Name

MAYANK

Last Name

KUMAR

Batch

2016

E-mail

mayanktg@gmail.com

IP Address

117.222.27.134

QUICK LINKS

Code of Conduct

Fill Details

Print Details

Upload Photo

Logout

NOTICE BOARD

Last Updated: 13-Feb-2015 | Notices for 2016 batch

Company / Organisation	Event Type	Event Date	Event Time	Event Venue	Batch	Branch	Date
JEC - TPO	TPO PORTAL REGISTRATION - BATCH 2016	16-Feb-2015	12:00 AM	Online	2016	BE, ME, MCA	13-Feb-2015
Details of notice above.	All the students of Batch 2016 are hereby informed that they must register themselves at the TPO Portal. The lines will be open from Feb 16, 2015 (12:00 AM) to Feb 22, 2015 (11:59 PM).						

see all notices

II. TPO FORM FILLING PROCEDURE

- Login to your account if you have logged out and go to “Fill Deatails” page.

The screenshot shows the TPO Dashboard. At the top, there is a dark blue header with the JABALPUR ENGINEERING COLLEGE Training & Placement Office logo on the left and navigation links: Dashboard, Assessment Test, Details, and Account. Below the header is a green banner with the text "Dashboard" and "See all the latest notice here." The main content area is divided into two columns. The left column is titled "USER INFORMATION" and contains a table with the following data: Roll Number (0201CS121047), First Name (MAYANK), Last Name (KUMAR), Batch (2016), E-mail (mayank@jec-jabalpur.org), and IP Address (127.0.0.1). Below this is a "QUICK LINKS" section with buttons for Code of Conduct, Fill Details (highlighted in red), Print Details, Upload Photo, and Logout. The right column is titled "NOTICE BOARD" and shows a message: "Last Updated: not updated yet | Notices for 2016 batch". Below this is a table with columns: Company / Organisation, Event Type, Event Date, Event Time, Event Venue, Batch, Branch, and Date. The table currently shows "No Notices Found". A link "see all notices" is located below the table.

Company / Organisation	Event Type	Event Date	Event Time	Event Venue	Batch	Branch	Date
No Notices Found							

[see all notices](#)

- If you agree to the terms, click on “Fill Details Form -->” button

The screenshot shows the TPO Fill Details page. At the top, there is a dark blue header with the JABALPUR ENGINEERING COLLEGE Training & Placement Office logo on the left and navigation links: Dashboard, Assessment Test, Details, and Account. Below the header is a green banner with the text "FILL DETAILS" and "Read Instructions carefully for filling the form." The main content area is a light blue box titled "INSTRUCTIONS FOR FILLING DETAILS FORM". It contains the following instructions: "Read the instructions carefully before filling the form:", "Fields marked with asterisk (*) are mandatory.", "Use 'NA' where ever applicable.", "More instructions are provided in REMARK sections for help.", "Do NOT use small devices (mobile, tablet etc) for filling this form.", "Do NOT fill characters in places where numbers are required (e.g. Eye Power)", "Details of a page are saved when NEXT is clicked.", and "Details can be edited/modified any number of times before submitting the form." Below the instructions is a button labeled "Fill Details Form -->".

- Keep on filling details. There will be multiple pages. I guess you're smart enough to fill that on your own.

Please note that in ME Specialization if you are a BE / MCA student please fill “NA”

TPO - DETAILS FORM - PAGE 1

Personal Details

as per marksheets

ROLL NUMBER	0201CS121047	BATCH	2016
FULL NAME	MAYANK	Middle Name	KUMAR
FATHER'S NAME	NIRAJ KUMAR S	MOTHER'S NAME	GEETA SHARMA
FATHER'S OCCUPATION	MINING ENGINEE	MOTHER'S OCCUPATION	HOMEMAKER
FAMILY'S ANNUAL INCOME	Above 5 LAKH	COMPANY PREFERENCE	Select Company Type
		You will be allowed only to sit in company you have preferred.	
DATE OF BIRTH	1992-08-19	GENDER	Male
	format: yyyy-mm-dd		

Current Academic Details

Current Degree Details

COURSE	BE	BRANCH	Computer Science & E
	current degree		
ENTRY LEVEL	Level 0	<ul style="list-style-type: none"> Level 0: JEE-Mains/PET/NRI/State Quota/College Level BE-BTech Counselling Level 1: Lateral Entry/Diploma Entry Level 2: GATE/College Level ME-MTech Counselling/MCA Counselling/MSc Counselling 	
	exam cleared / quota used		
ADMISSION YEAR	2012	PASSING YEAR	2016
	for current degree		tentative
UNIVERSITY	RGPV Bhopal	CURRENT SEMESTER	7
DROP YEARS	1	MASTER'S SPECIALIZATION	NA
	number of years dropped before current degree		enter full name or use NA otherwise

Reset Save & Next

PAGE 1 - VALUES SAVED!

- Values entered in page 1 have been saved successfully.
- Continue filling page 2. You may close this message by clicking the 'close' (x) on the right side.

TPO - DETAILS FORM - PAGE 2

Semester-wise SGPA-Credit Details			
Current Marks Details			
fill page 1 to enable further pages	SGPA	CREDITS	(for office use)
SEMESTER I fill 0 (zero) for lateral entry	<input type="text" value="8.20"/>	<input type="text" value="32"/>	
SEMESTER II fill 0 (zero) for lateral entry	<input type="text" value="8.18"/>	<input type="text" value="32"/>	
SEMESTER III fill 0 (zero) for PG Course	<input type="text" value="8.38"/>	<input type="text" value="32"/>	
SEMESTER IV fill 0 (zero) for PG Course	<input type="text" value="8.13"/>	<input type="text" value="32"/>	
SEMESTER V fill 0 (zero) for PG Course	<input type="text" value="8.20"/>	<input type="text" value="32"/>	
SEMESTER VI fill 0 (zero) for PG Course	<input type="text" value="8.38"/>	<input type="text" value="32"/>	
SEMESTER VII fill 0 (zero) for PG course	<input type="text" value="0.00"/>	<input type="text" value="32"/>	
SEMESTER VIII fill 0 (zero) for PG course	<input type="text" value="0.00"/>	<input type="text" value="32"/>	
CGPA Will be automatically calculated, click save and next	<input type="text" value="5.87"/>	EQUIVALENT PERCENTAGE Will be automatically calculated, click save and next	<input type="text" value="58.70"/>
TOTAL BACKLOGS till now	<input type="text" value="0"/>	BACKLOGS CLEARED cleared till now	<input type="text" value="0"/>
FAIL YEARS number of years failed in current degree	<input type="text" value="0"/>	CURRENT BACKLOGS not cleared till now	<input type="text" value="0"/>
MINOR TRAINING Minor Training Company, Topic	<input type="text" value="sadasdsadas"/>		
MAJOR TRAINING Major Training Company, Topic	<input type="text" value="asdsadsadsadsda"/>		
MINOR PROJECT Minor Project Topic	<input type="text" value="sadsadsadas"/>		
<input type="button" value="Reset"/> <input type="button" value="Save & Next"/>			

PAGE 2 - VALUES SAVED!

- Values entered in page 2 have been saved successfully.
- Continue filling page 3. You may close this message by clicking the 'close' (x) on the right side.

TPO - DETAILS FORM - PAGE 3

Graduation Details	
Fill only if you have completed your graduation.	
Tick <input checked="" type="checkbox"/> - If this section is NOT applicable.	
GRADUATION DEGREE	<div>Select Degree ▾</div>
GRADUATION COURSE	<div>Select Course ▾</div>
UNIVERSITY	<div>University *</div>
PASSING YEAR	<div>0</div>
AGGREGATE PERCENTAGE	<div>0.00</div>
TOTAL MARKS	<div>0</div>
MARKS OBTAINED	<div>0</div>
AVERAGE PERCENTAGE	<div>0.00</div>
<div>Instructions & Sample Input</div> <ul style="list-style-type: none">• UNIVERSITY: RDVV, Jabalpur/ RGPV, Bhopal (use similar format)• PASSING YEAR: 2012• AGGREGATE PERCENTAGE: Enter over all percentage as per degree• TOTAL MARKS: Total marks of all the semesters/years as per degree• MARKS OBTAINED: Marks obtained out of total marks as per degree• AVERAGE PERCENTAGE: This is calculated automatically <p>Note 1: For CGPA systems enter equivalent percentage.</p> <p>Note 2: For CGPA systems enter equivalent percentage in marks obtained and "100" in total marks.</p> <p>Note 3: Aggregate and Average percentage may or may not be equal.</p>	
Diploma Details	
Tick <input checked="" type="checkbox"/> - If this section is NOT applicable.	
DIPLOMA COURSE	<div>Select Course ▾</div>
UNIVERSITY	<div>University *</div>
PASSING YEAR	<div>0</div>
AGGREGATE PERCENTAGE	<div>0.00</div>
TOTAL MARKS	<div>0</div>
MARKS OBTAINED	<div>0</div>
AVERAGE PERCENTAGE	<div>0.00</div>
<div>Instructions & Sample Input</div> <ul style="list-style-type: none">• UNIVERSITY: RDVV, Jabalpur/ RGPV, Bhopal (use similar format)• PASSING YEAR: 2012• AGGREGATE PERCENTAGE: Enter over all percentage as per diploma• TOTAL MARKS: Total marks of all the semesters/years in diploma• MARKS OBTAINED: Marks obtained out of total marks in diploma• AVERAGE PERCENTAGE: This is calculated automatically <p>Note 1: For CGPA systems enter equivalent percentage.</p> <p>Note 2: For CGPA systems enter equivalent percentage in marks obtained and "100" in total marks.</p> <p>Note 3: Aggregate and Average percentage may or may not be equal.</p>	
<div>Reset</div> <div>Save & Next</div>	

PAGE 3 - VALUES SAVED!

- Values entered in page 3 have been saved successfully.
- Continue filling page 4. You may close this message by clicking the 'close' (x) on the right side.

TPO - DETAILS FORM - PAGE 4

Higher Secondary School (XII) Details	
Tick <input type="checkbox"/> - if this section is NOT applicable.	
BOARD	CBSE
PASSING YEAR	2011
AGGREGATE PERCENTAGE	82.80
TOTAL MARKS	500
MARKS OBTAINED	414
AVERAGE PERCENTAGE	82.80
Instructions & Sample Input <ul style="list-style-type: none"> • BOARD: CBSE/MP BOARD (use similar format) • PASSING YEAR: 2009 • AGGREGATE PERCENTAGE: Enter percentage as per result • TOTAL MARKS: Total maximum marks of all the subjects in marksheet. • MARKS OBTAINED: Marks obtained out of total marks in marksheet. • AVERAGE PERCENTAGE: This is calculated automatically <p>Note 1: For CGPA systems enter equivalent percentage.</p> <p>Note 2: For CGPA systems enter equivalent percentage in marks obtained and "100" in total marks.</p> <p>Note 3: Aggregate and Average percentage may or may not be equal.</p>	
High School (X) Details	
BOARD	CBSE
PASSING YEAR	2009
AGGREGATE PERCENTAGE	83.80
TOTAL MARKS	500
MARKS OBTAINED	419
AVERAGE PERCENTAGE	83.80
Instructions & Sample Input <ul style="list-style-type: none"> • BOARD: CBSE/MP BOARD (use similar format) • PASSING YEAR: 2009 • AGGREGATE PERCENTAGE: Enter percentage as per result • TOTAL MARKS: Total maximum marks of all the subjects in marksheet. • MARKS OBTAINED: Marks obtained out of total marks in marksheet. • AVERAGE PERCENTAGE: This is calculated automatically <p>Note 1: For CGPA systems enter equivalent percentage.</p> <p>Note 2: For CGPA systems enter equivalent percentage in marks obtained and "100" in total marks.</p> <p>Note 3: Aggregate and Average percentage may or may not be equal.</p>	
<div>Reset Save & Next</div>	

PAGE 4 - VALUES SAVED!

- Values entered in page 4 have been saved successfully.
- Continue filling page 5. You may close this message by clicking the 'close' (x) on the right side.

TPO - DETAILS FORM - PAGE 5

Contact Details			
PERMANENT ADDRESS		C-73, SECTOR - 3, JAYANT PROJECT (NCL)	
CITY	SINGRAULI	STATE	MADHYA PRADESH
		use full name	
PINCODE	486890		
CURRENT ADDRESS			
Tick <input type="checkbox"/> - If Current Address is same as Permanent Address.			
C-29, VIJAY NAGAR EXTENSION, RANJHI			
CITY	JABALPUR	STATE	MADHYA PRADESH
		use full name	
PINCODE	482005		
MOBILE NUMBER	9424611674	ALTERNATE NUMBER	8602057181
10 digit only		mobile or landline use STD code with landline e.g. 076126***** use NA otherwise	
E-MAIL	mayank@jec-jabalpur.o	ALTERNATE E-MAIL	MAYANKTG@GMAIL.CO
		use NA otherwise	
Physical Health Details			
HEIGHT	176	WEIGHT	55
in Centimeter		in Kilograms	
LEFT EYE POWER	0	RIGHT EYE POWER	0
use '-' (minus) for negative power		use '-' (minus) for negative power	
BLOOD GROUP	B+	HANDICAPPED	No
HANDICAP DETAILS			
Percent & description (max 100 words)		NA	
<div>ResetSave & Next</div>			

PAGE 5 - VALUES SAVED!

- Values entered in page 5 have been saved successfully.
- Continue filling page 6. You may close this message by clicking the 'close' (x) on the right side.

TPO - DETAILS FORM - PAGE 6

Student Undertaking

1. I shall abide by the rules of TPO - JEC JABALPUR.
2. In all cases decision of TPO will be final.
3. I will not involve in activities that harm the prestige of JEC JABALPUR and/or ANY TPO ASSOCIATED ORGANISATION.
4. I understand that, Training & Placement Information provided to students is confidential and should not be published anywhere without prior consent of TPO.
5. I understand that if I have filled willingness for any organization; NOT appearing in written/interview of the organization, without prior application to TPO, will lead to strict disciplinary action against me.

☒ I agree to all the points mentioned above.

Declaration

☒ I declare that information filled in this form is true to best of my knowledge. I agree that if any of this information is found to be false or misleading, I will be debarred from Training and Placement activities along with disciplinary action against me.

Reset

Submit & Lock

Once locked, you will not be able to edit the form

← Page 5

- **NOTE: After submitting the form. Now you should upload your photo. Go to the Details --> Upload Photo and upload your photo.**

JABALPUR ENGINEERING COLLEGE
Training & Placement Office

DashboardAssessment TestDetails▼Account▼

FORM LOCKED!
Take print out of the details form & get it verified from TPO.

TPO - DETAILS FORM - SUBMISSION PROCEDURE

- Take printout of the filled & locked Details form.
- Take original & one set of photocopy of all the marksheets till now (X, XII, Diploma, Graduation, Current Degree)
- Take one passport size photo as uploaded.
- Take original & one photocopy of your college ID card.
- For more information, contact TPO Helpdesk : tpohelp@jec-jabalpur.org

← Review FormPrint →

JABALPUR ENGINEERING COLLEGE
Training & Placement Office

DashboardAssessment TestDetails▼Account▼

UPLOAD PHOTO

Select Photo:

Browse...148120_4474024841111

Upload359_n.jpg

Your Photo will be shown here

Instructions

1. Upload your recent passport size photo
2. Upload **ONLY .JPG/.JPEG** format photo
3. Size of photo must be less than 500 kB
4. Upload a Digital copy, NOT a Scanned copy

JABALPUR ENGINEERING COLLEGE
Training & Placement Office

DashboardAssessment TestDetails▼Account▼


PHOTO UPLOADED

UPLOAD PHOTO

Select Photo:

Browse...No file selected.


Upload



Instructions

1. Upload your recent passport size photo
2. Upload **ONLY .JPG/.JPEG** format photo
3. Size of photo must be less than 500 kB
4. Upload a Digital copy, NOT a Scanned copy

- After submitting the photo, you should upload your latest resume only in “.pdf” format.

 JABALPUR ENGINEERING COLLEGE
Training & Placement Office

DashboardAssessment TestDetailsAccount


UPLOAD CV

Select CV: Mayank_Kumar_resume

Download your CV here

Instructions

1. Upload your recent CV
2. Upload **ONLY .PDF** format
3. Size of CV must be less than 1 MB
4. Upload a Digital copy, NOT a Scanned copy

 JABALPUR ENGINEERING COLLEGE
Training & Placement Office

DashboardAssessment TestDetailsAccount

UPLOAD CV

Select CV: No file selected.

Download your CV here

Instructions

1. Upload your recent CV
2. Upload **ONLY .PDF** format
3. Size of CV must be less than 1 MB
4. Upload a Digital copy, NOT a Scanned copy

Fill Details

Print Details

Willingness Form


Code of Conduct

Eligibility Criteria

Upload Photo


Upload CV

- Now you should click on “Print Details” to take the printout of the form by clicking on “Print” button.


Jabalpur Professional College
Training & Placement Office

Dashboard
Assessment Top
Details
Account

Personal Details

FULL NAME	NARANK		KUMAR
ROLL NUMBER	ED01C0121647		
BATCH	2014		
FATHER'S NAME	NIRAJ KUMAR SHARMA	MOTHER'S NAME	GEETA SHARMA
FATHER'S OCCUPATION	Mining Engineer	MOTHER'S OCCUPATION	Homemaker
FAMILY'S ANNUAL INCOME	Above 5 LAKHS	COMPANY PREFERENCE	Not Specified
DATE OF BIRTH	1992-08-19	GENDER	MALE

Current Academic Details

Current Degree Details

COURSE	BE	BRANCH	CSE
ENTRY LEVEL	EL0		
ADMISSION YEAR	2012	PASSING YEAR	2016

UNIVERSITY	RUPY	CURRENT SEMESTER	7
DROP YEARS	1	MASTER'S SPECIALIZATION	NA

Semester-wise SGPA-Credit Details

Current Marks Details

	SGPA	CREDITS	(for official use)
SEMESTER I	8.20	32	
SEMESTER II	8.18	32	
SEMESTER III	8.38	32	
SEMESTER IV	8.13	32	
SEMESTER V	8.20	32	
SEMESTER VI	8.38	0	
SEMESTER VII	0.00	32	
SEMESTER VIII	0.00	32	
CGPA	8.87	EQUIVALENT PERCENTAGE	98.78
ST now		ST now	
TOTAL BACKLOGS	0	BACKLOGS CLEARED	0
ST now		ST now	
FAL YEARS	0	CURRENT BACKLOGS	0
Number of years failed in current degree			
MINOR TRAINING	no/na/yes/no/na/yes		
MAJOR TRAINING	no/na/yes/no/na/yes		
MINOR PROJECT	no/na/yes/no/na/yes		

Graduation Details

Task 11 - If this section is NOT applicable.

GRADUATION DEGREE		
GRADUATION COURSE		
UNIVERSITY		
PASSING YEAR	0	
AGGR PERCENTAGE	0.00	
TOTAL MARKS	0	
MARKS OBTAINED	0	
AVG PERCENTAGE	0.00	

Options Details

Task 12 - If this section is NOT applicable.

DIPLOMA COURSE		
UNIVERSITY		
PASSING YEAR	0	
AGGR PERCENTAGE	0.00	
TOTAL MARKS	0	
MARKS OBTAINED	0	
AVG PERCENTAGE	0.00	

Higher Secondary School (XII) Details

Task 13 - If this section is NOT applicable.

BOARD		CBSSE
PASSING YEAR	2011	
AGGREGATE PERCENTAGE	83.80	
TOTAL MARKS	500	
MARKS OBTAINED	414	
AVERAGE PERCENTAGE	82.80	

High School (X0) Details

BOARD		CBSSE
PASSING YEAR	2009	
AGGREGATE PERCENTAGE	83.80	
TOTAL MARKS	500	
MARKS OBTAINED	419	
AVERAGE PERCENTAGE	83.80	

Contact Details

PERMANENT ADDRESS	C-75, SECTOR - 3, JAWAHR PROJECT (NCL)		
CITY	SHIBRAOLI	STATE	MADHYA PRADESH
PINCODE	486890		
CURRENT ADDRESS	C-26, VIJAY NAGAR EXTENSION, BANJH		
CITY	JABALPUR	STATE	MADHYA PRADESH
PINCODE	482005		
MOBILE NUMBER	9424811474	ALTERNATE NUMBER	8022037181
10 digit only			
E-MAIL		ALTERNATE E-MAIL	MMHAKTSJG@GMAIL.COM

Physical Health Details

HEIGHT	176	WEIGHT	55
in Centimeter		in Kilograms	
LEFT EYE POWER	0	RIGHT EYE POWER	0
(without the original power)		(without the original power)	
BLOOD GROUP	B+	HANDICAPPED	NO
HANDICAP DETAILS	NA		

Student Undertaking

1. I shall abide by the rules of TPQ, JEC, JABALPUR.
2. I will accept decision of TPQ without hesitation.
3. I will not involve in activities that harm the prestige of JEC, JABALPUR and/or ANY TPQ ASSOCIATED ORGANIZATION.
4. I understand that, Training & Placement information provided to students is confidential and should not be disclosed anywhere without prior consent of TPQ.
5. I understand that if I have filed will/aggres for any organization NOT appearing in written interview of the organization, without prior application to TPQ will lead to strict disciplinary action against me.

☒ I, NARANK KUMAR, agree to the above mentioned terms

Declaration

☒ I, NARANK KUMAR, declare that information filled in this form is true to best of my knowledge. I agree that if any of the information is found to be false or misleading, I will be taken from Training and Placement activities along with disciplinary action against me.

TPQ - DETAILS FORM - SUBMISSION AND VERIFICATION PROCEDURE

- Take printout of the filled & locked Details form.
- Take original & one set of photocopy of all the marksheets 18 row (X, XI, Diploma, Graduation, Current Degree) for verification.
- Take original Gap Certificate, if you are having an education gap.
- Take one passport size photo as attached.
- Take original & one photocopy of your college ID card.
- Bring these documents **IN PERSON** during the specified verification date.
- For more information, contact TPQ Helpdesk: tpqhelpdesk_tpq@jabalpur.org

Use Pincode to take the printout: 3202, AS, MADHVI, Dabadi, ORIENTATION, Portnaut

[Print the page](#)

- **Take out the print out and get it verified on the due date. Please bring the necessary original and photocopies of the documents as mentioned in the page.**