



SR/A INTERIOR DESIGN
7020 WISCONSIN AVENUE
CHEVY CHASE MD 20815
301 560 3700
www.srainteriordesign.com

OWNER
MIDATLANTIC REALTY PARTNERS, LLC
3050 K St NW, Suite 125
Washington, DC 20007
202 719 9000

DESIGN ARCHITECT
SK 4 ARCHITECTURAL DESIGN GROUP, LLC
4600 E West Hwy, Suite 700
Bethesda, MD 20814
301 654 9300

CIVIL ENGINEER
BOHLER DC
1331 Pennsylvania Ave NW,
Suite 1250 North
Washington, DC 20009
202 524 5700

STRUCTURAL ENGINEER
CARDNO
1881 Campus Commons Dr,
Suite 103
Reston, VA 20191
703 391 0024

MEP
POWER DESIGN, INC
11600 Ninth St N
Saint Petersburg, FL 33716
727 210 0492

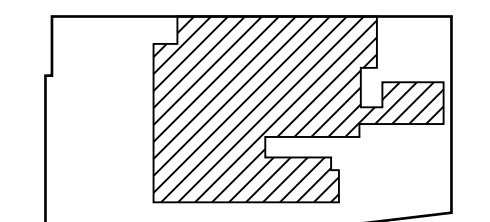
LANDSCAPE ARCHITECT
OCULUS
1611 Connecticut Ave NW
Washington, DC 20009
202 586 5454

WASHINGTON GATEWAY III
202 Florida Ave NE
Washington, DC 20002

© 2022 SR/A INTERIOR DESIGN
SR/A INTERIOR DESIGN EXPRESSLY RESERVES ITS
COMMON LAW COPYRIGHT AND OTHER
PROPERTY RIGHTS IN THESE DOCUMENTS.
THESE DOCUMENTS ARE NOT TO BE
REPRODUCED, CHANGED, OR COPIED IN ANY
FORM OR MANNER WHATSOEVER, NOR ARE THEY
TO BE ASSIGNED TO ANY THIRD PARTY WITHOUT
FIRST OBTAINING WRITTEN PERMISSION AND
CONSENT OF SR/A INTERIOR DESIGN.

SUBMISSION	DATE
PROGRESS SET	12.24.19
95% CD SET	01.24.20
IFC SET	04.25.22

PROFESSIONAL SEAL

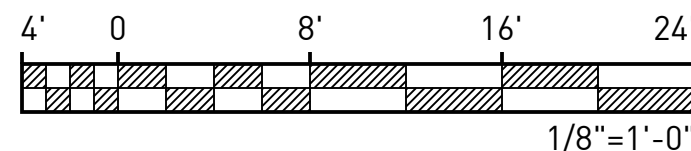
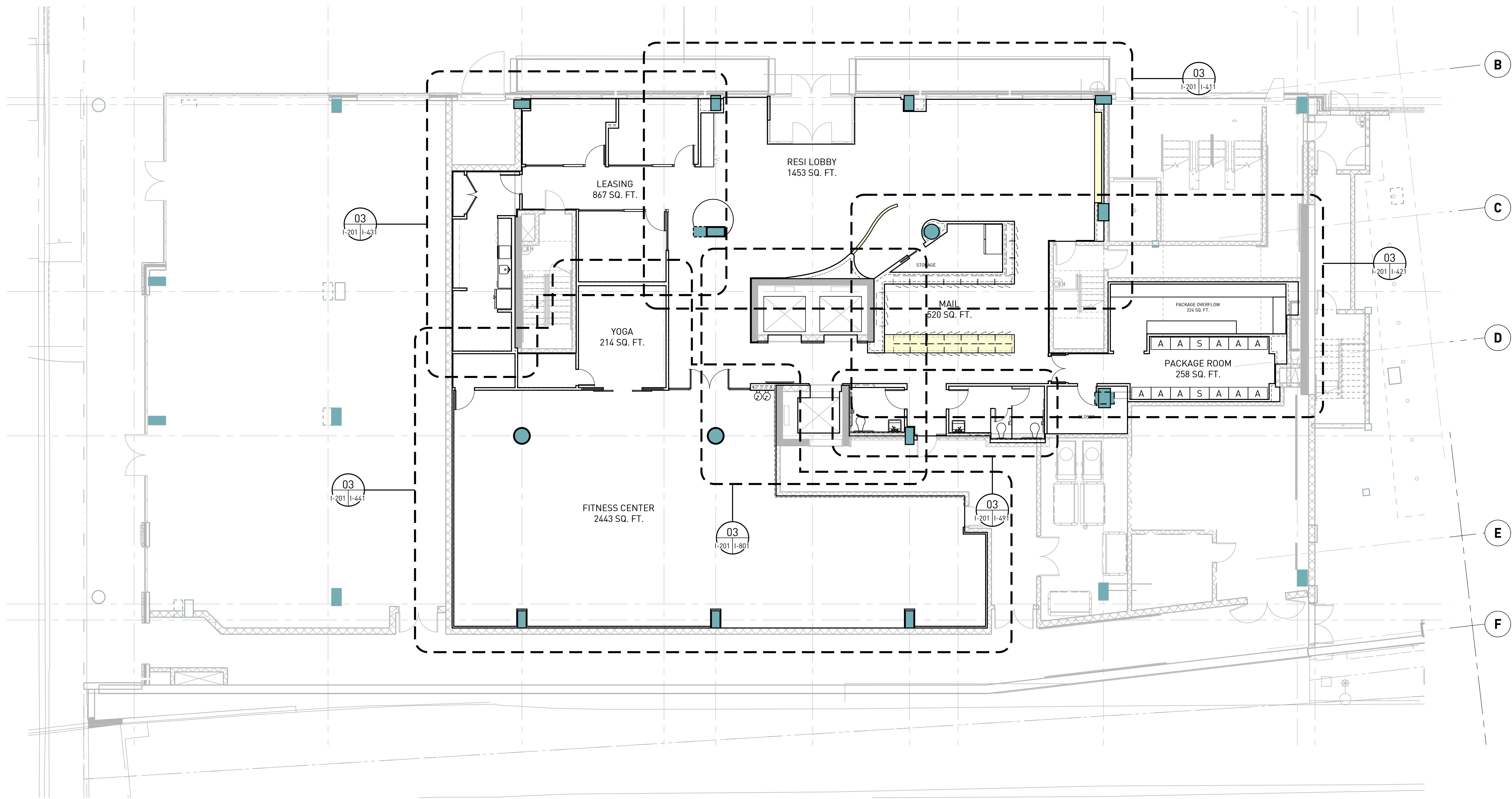


KEY
AREA OF WORK
© 2020 SR/A PROJECT NO. 2019.300.00

FLOOR PLAN -
LEVEL 1

CONSTRUCTION DOCUMENTATION

I-201



FLOOR PLAN - LEVEL 1

01



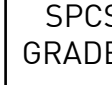
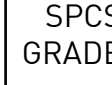


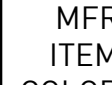
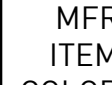
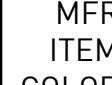
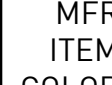
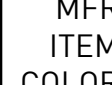
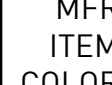
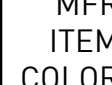
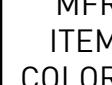
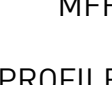
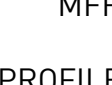
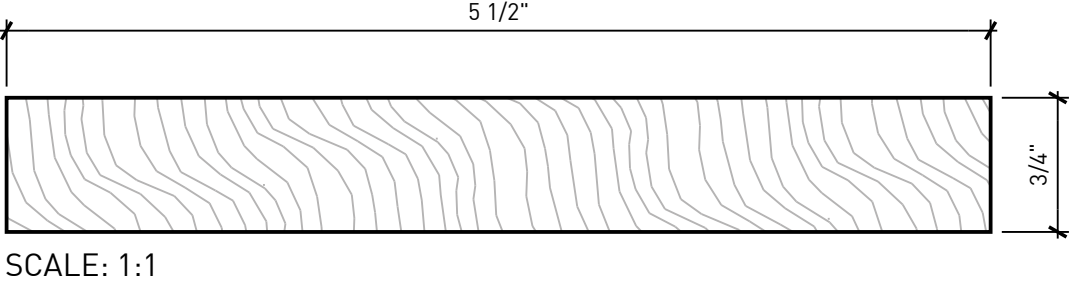

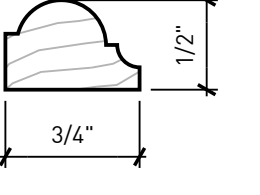
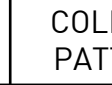
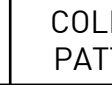
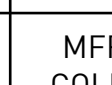
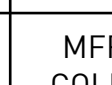




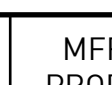
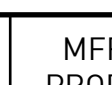








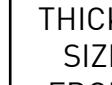
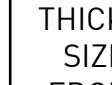
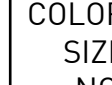
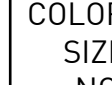
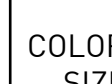
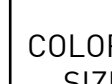




WASHINGTON, DC





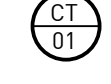
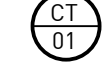
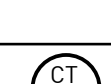
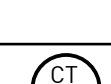






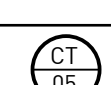
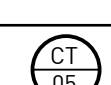






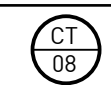
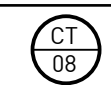






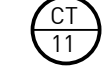
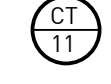






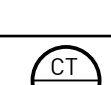
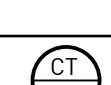


WASHINGTON GATEWAY III





















































SR/A INTERIOR DESIGN

SR/A

PLOTTED BY: PAUL GORDON/REV. PLOT DATE: 10/20/21/2A
 DRAWING FILE NAME: S:\308 WISCONSIN DOCUMENTATION\DC\01401.DWG

FINISH SCHEDULE NOTE(S):		
1. CONTRACTOR IS TO SUBMIT AT LEAST (3) SAMPLES OF EACH PRODUCT FOR APPROVAL. SRA WILL KEEP (1) RECORD COPY AND RETURN THE REMAINING SAMPLES TO THE CONTRACTOR. 2. ALL SUBSTITUTIONS IN MATERIAL MUST BE SUBMITTED FOR APPROVAL TO SRA. 3. CARPETING AND CUSHIONING - THE CARPET SHALL BE INSTALLED OVER ONE OF THE FOLLOWING SUITABLE UNDERLAYMENTS: (A) A PLYWOOD SUBFLOOR. THE TOP PLY OF PLYWOOD SHALL BE AT LEAST "C PLUGGED" GRADE, (B) A PLYWOOD, HARDBOARD OR PARTICLEBOARD UNDERLAYMENT OVER A PLYWOOD SUBFLOOR OR (C) ANY OTHER MATERIALS WHICH PROVIDE A SMOOTH, HARD, DURABLE SURFACE. 4. ON ALL "CUSTOM" WALL COVERINGS, SRA IS TO PROCURE THE WALL COVERING AND HAVE IT SENT DIRECTLY TO THE CONTRACTOR. THE CONTRACTOR IS RESPONSIBLE TO NOTIFY SRA AT LEAST 8 WEEKS PRIOR TO INSTALLATION OF YARDAGE REQUIREMENTS FOR ALL LOCATIONS. 5. IN AREAS OF HIGH HUMIDITY, SUCH AS ROOMS WITH BATH TUBS AND SHOWERS, ADD AN APPROVED FUNGICIDE TO PAINTS. 6. CONTRACTOR IS TO VERIFY LEAD TIMES AND ORDER PRODUCTS WITH THE LONGEST LEAD TIME FIRST, SUBSTITUTION OF PRODUCTS DUE TO TIMING WILL NOT BE ACCEPTED UNLESS SUBMITTED FOR APPROVAL.		
04 21 13 BRICK MASONRY		
<div> <div>  </div> <div> MFR: GLEN-GERY PROD: THIN BRICK STYLE: GLENOLDEN FINISH: DIEKIN SMOOTH </div> </div>	<div> <div>  </div> <div> LOC: CONFERENCE ROOM 2 - ACCENT WALL NOTE: TO BE PAINTED PT-10S </div> </div>	
06 20 00 FINISH CARPENTRY		
<div> <div>  </div> <div> SPCS: - GRADE: STAIN </div> </div>	<div> <div>  </div> <div> LOC: MILLWORK THROUGHOUT, UNLESS NOTED OTHERWISE </div> </div>	
06 41 16 PLASTIC - LAMINATE - CLAD ARCH CABINETS		
<div> <div>  </div> <div> MFR: LAB DESIGNS ITEM: ABS/TRACT PE035 TX COLOR: INDIGO SILK FINISH: TEXTURE </div> </div>	<div> <div>  </div> <div> LOC: LEASING SUPPORT ROOM - COUNTERTOP </div> </div>	
<div> <div>  </div> <div> MFR: LAB DESIGNS ITEM: ECLIPSE SW220 DN COLOR: WHITE CROSS WEAVE FINISH: DENIM </div> </div>	<div> <div>  </div> <div> LOC: LEASING SUPPORT ROOM - UPPER CABINETS </div> </div>	
<div> <div>  </div> <div> MFR: LAB DESIGNS ITEM: ULTRA MATTE SC424 NFP COLOR: NAVY BLUE FINISH: NO FINGERPRINT </div> </div>	<div> <div>  </div> <div> LOC: LEASING SUPPORT ROOM - LOWER CABINETS </div> </div>	
<div> <div>  </div> <div> MFR: WILSONART ITEM: 1595 STANDARD HPL COLOR: BLACK FINISH: 60 MATTE </div> </div>	<div> <div>  </div> <div> LOC: RESTROOMS THROUGHOUT - ADA PANEL </div> </div>	
<div> <div>  </div> <div> MFR: LAMIN-ART ITEM: BRUSHED STAINLESS COLOR: 622 CLASSIC FINISH: BRUSHED </div> </div>	<div> <div>  </div> <div> LOC: SPORTS LOUNGE - BEVERAGE STATION COUNTERTOP </div> </div>	
06 46 00 WOOD TRIM		
<div> <div>  </div> <div> MFR: SMOOT LUMBER COMPANY PROFILE: S4S BOARDS SIZE: 1x6 (NOM) GRADE: PAINT </div> </div>	<div> <div>  </div> <div> LOC: LEASING OFFICES - WALL BASE RESIDENTIAL CORRIDORS - WALL BASE </div> </div>	<div>  <p>SCALE: 1:1</p> </div>
<div> <div>  </div> <div> MOULDING PROFILE (MD-02) MFR: SMOOT LUMBER COMPANY PROFILE: SM-51 SIZE: 3/4" x 1/2" GRADE: PAINT LOC: COWORKING </div> </div>		<div>  <p>SCALE: 1:1</p> </div>
06 61 19 QUARTZ SURFACE FABRICATION		
<div> <div>  </div> <div> MFR: CAMBRIA COLL: SIGNATURE SERIES PATT: ROSEDALE </div> </div>	<div> <div>  </div> <div> LOC: LOBBY - CONCIERGE COUNTERTOP LOBBY - HOSPITALITY BAR COUNTERTOP </div> </div>	
<div> <div>  </div> <div> MFR: CAMBRIA COLL: DESERT PATT: FIELDSTONE </div> </div>	<div> <div>  </div> <div> LOC: LEVEL 1 RESTROOMS - COUNTERTOP </div> </div>	
<div> <div>  </div> <div> MFR: CAMBRIA COLL: LUXURY SERIES PATT: ANNICCA </div> </div>	<div> <div>  </div> <div> LOC: ROOF BAR - COUNTERTOP </div> </div>	
<div> <div>  </div> <div> MFR: CAMBRIA COLL: QUARRY PATT: FERDALE </div> </div>	<div> <div>  </div> <div> LOC: ROOF RESTROOMS - COUNTERTOP </div> </div>	
06 65 00 PLASTIC TRIM		
<div> <div>  </div> <div> MFR: ORAC DECOR COLOR: SW7757 STYLE: C353 </div> </div>	<div> <div>  </div> <div> LOC: YOGA STUDIO - CEILING PERIMETER </div> </div>	
08 81 13 DECORATIVE GLASS GLAZING		
<div> <div>  </div> <div> MFR: 3FORM PROD: FUSE GOLD SKU: </div> </div>	<div> <div>  </div> <div> LOC: FITNESS - SIDE LIGHTS & TRANSOM </div> </div>	
<div> <div>  </div> <div> MFR: BENDHEIM PROD: HOUDINI LAMINATED COLOR: BRONZE MIRROR SKU: SRAMD - 867 </div> </div>	<div> <div>  </div> <div> LOC: ROOF BAR - ISLAND FRONT </div> </div>	
<div> <div>  </div> <div> MFR: BENDHEIM PROD: MAG-MAGNETIC MARKER BOARD COLOR: BRILLIANT WHITE SKU: SRAMD - 800 </div> </div>	<div> <div>  </div> <div> LOC: COWORKING - WORK PODS </div> </div>	
08 83 00 MIRRORS		
<div> <div>  </div> <div> MFR: MIRROR IMAGE COLOR: ROSE GOLD SIZE: REFER TO FP/EL EDGE: CLEAR CUT </div> </div>	<div> <div>  </div> <div> LOC: YOGA - ACCENT WALL </div> </div>	
<div> <div>  </div> <div> MFR: - COLOR: NONE THICK: 1/4IN SIZE: REFER TO FP/EL EDGE: CLEAR CUT </div> </div>	<div> <div>  </div> <div> LOC: FITNESS </div> </div>	
<div> <div>  </div> <div> MFR: UTTERMOST PROD: ULALIA COLOR: DARK RUSTIC BRONZE SIZE: 31"W x 36"H x 2"D NO: 9526 </div> </div>	<div> <div>  </div> <div> LOC: LEVEL 1 RESTROOMS </div> </div>	
<div> <div>  </div> <div> MFR: MIRROR IMAGE HOME PROD: CUSTOM BACKLIT MIRROR - LEFT FACING COLOR: WHITE SIZE: 27x1.75x44"H </div> </div>	<div> <div>  </div> <div> LOC: ROOF RESTROOMS </div> </div>	
<div> <div>  </div> <div> MFR: MIRROR IMAGE HOME PROD: CUSTOM BACKLIT MIRROR - RIGHT FACING COLOR: WHITE SIZE: 27x1.75x44"H </div> </div>	<div> <div>  </div> <div> LOC: ROOF RESTROOMS </div> </div>	
08 87 33 DECORATIVE FILMS		
<div> <div>  </div> <div> MFR: SOLYX PATT: SXJ-0553, 031122-7 COLOR: CUSTOM, SW-9166 </div> </div>	<div> <div>  </div> <div> LOC: LEASING OFFICES - GLASS FILM </div> </div>	

<div> <div>  </div> <div> MFR: APCORP PATT: CUSTOM COLOR: RAL 5019 </div> </div>	<div> <div>  </div> <div> LOC: CONFERENCE ROOM 1 - GLASS FILM NOTE: TBD UNTIL MARKETING FINALIZED </div> </div>	
<div> <div>  </div> <div> MFR: SOLYX PATT: SX-1409 COLOR: WHITE SAND MATTE </div> </div>	<div> <div>  </div> <div> LOC: ROOF RESTROOMS - STALL DOOR FILM </div> </div>	
09 30 00 CERAMIC TILING		
<div> <div>  </div> <div> MFR: STONE SOURCE COLL: PIETRE41 PATT: OUTLINE COLOR: HIPSTER GRAY SIZE: 8" X 8" GROUT: CUSTOM 165 DELOREAN GRAY </div> </div>	<div> <div>  </div> <div> LOC: LOBBY - VESTIBULE FLOORING & ELEVATOR FOYER LEVEL 2 AMENITY CORRIDOR ELEVATOR CABS </div> </div>	
<div> <div>  </div> <div> MFR: STONE SOURCE COLL: PIETRE41 PATT: CHEVRON COLOR: SCRAMBLED GREIGE SIZE: 8" X 32" GROUT: CUSTOM 165 DELOREAN GRAY </div> </div>	<div> <div>  </div> <div> LOC: LEVEL 1 - GENERAL FLOORING THROUGHOUT U.N.O. </div> </div>	
<div> <div>  </div> <div> MFR: TILEBAR PATT: EXAGONI DIMENSION COLOR: GRAFITO FINISH: MATTE SIZE: 6" X 7" GROUT: CUSTOM 165 DELOREAN GRAY </div> </div>	<div> <div>  </div> <div> LOC: LOBBY - HOSPITALITY WALL TILE </div> </div>	
<div> <div>  </div> <div> MFR: TILEBAR PATT: EXAGONI DIMENSION COLOR: PERLA FINISH: MATTE SIZE: 6" X 7" GROUT: CUSTOM 165 DELOREAN GRAY </div> </div>	<div> <div>  </div> <div> LOC: LOBBY - HOSPITALITY WALL TILE </div> </div>	
<div> <div>  </div> <div> MFR: DATILE COLL: DELEGATE COLOR: BL28 FINISH: MATTE SIZE: 12" X24", 5/16" GROUT: CUSTOM 546 CAPE GRAY </div> </div>	<div> <div>  </div> <div> LOC: LEVEL 1 RESTROOMS - FLOORING & WALL BASE LEVEL 1 RESTROOMS - WET WALL LOWER TILE (REFER TO EL) </div> </div>	
<div> <div>  </div> <div> MFR: TILE BAR COLL: WALLFLOWER (MOSAIC) COLOR: BLACKHORIZON,POLISHED SIZE: 14.13x12.4, 9.5mm GROUT: CUSTOM 546 CAPE GRAY </div> </div>	<div> <div>  </div> <div> LOC: LEVEL 1 RESTROOMS - WET WALL TRANSITION TILE (REFER TO EL) </div> </div>	
<div> <div>  </div> <div> MFR: DATILE COLL: DELEGATE FINISH: MATTE COLOR: BL28 SIZE: 6"X12" GROUT: CUSTOM 546 CAPE GRAY </div> </div>	<div> <div>  </div> <div> LOC: LEVEL 1 RESTROOMS - COVE BASE WET WALL UPPER TILE (REFER TO EL) </div> </div>	
<div> <div>  </div> <div> MFR: ARCHITECTURAL CERAMICS COLL: SPIRIT COLOR: ELEGANT OAK FINISH: MATTE FIELD TILE SIZE: 8" X 40" GROUT: CUSTOM 135 MUSHROOM </div> </div>	<div> <div>  </div> <div> LOC: PET SPA - GENERAL FLOORING & WALL BASE ROOF RESTROOMS - GENERAL FLOORING & WALL BASE </div> </div>	
<div> <div>  </div> <div> MFR: STONE SOURCE COLL: PUZZLE PATT: ANGLESEY FINISH: MATTE SIZE: 10"X10", 14MM THICK GROUT: CUSTOM 60 CHARCOAL </div> </div>	<div> <div>  </div> <div> LOC: PET SPA - EXTERIOR OF TUB & SHOWER WALLS MIDDLE TILE (REFER TO EL) </div> </div>	
<div> <div>  </div> <div> MFR: STONE SOURCE COLL: PUZZLE COLOR: SMOKE FINISH: MATTE SIZE: 10"X10", 14MM THICK GROUT: CUSTOM 60 CHARCOAL </div> </div>	<div> <div>  </div> <div> LOC: PET SPA - EXTERIOR OF TUB & SHOWER WALLS LOWER TILE (REFER TO EL) </div> </div>	
<div> <div>  </div> <div> MFR: STONE SOURCE COLL: PUZZLE COLOR: POWDER FINISH: MATTE SIZE: 10"X10", 14MM THICK GROUT: CUSTOM 60 CHARCOAL </div> </div>	<div> <div>  </div> <div> LOC: PET SPA - TUB & SHOWER WALLS UPPER TILE (REFER TO EL) </div> </div>	
<div> <div>  </div> <div> MFR: STONE SOURCE COLL: RAW EDGES PATT: TEX COLOR: WHITE FINISH: MATTE SIZE: 4"x8", 10MM GROUT: CUSTOM 60 CHARCOAL </div> </div>	<div> <div>  </div> <div> LOC: PET SPA - INTERIOR OF WASH BASINS </div> </div>	
<div> <div>  </div> <div> MFR: STONE SOURCE COLL: LEA CERAMICHE PATT: CONCERTO COLOR: MEDIUM FINISH: NATURAL SIZE: 24" X 48" GROUT: CUSTOM 335 WINTER GRAY </div> </div>	<div> <div>  </div> <div> LOC: ROOF LEVEL - GENERAL FLOORING THROUGHOUT U.N.O. </div> </div>	
<div> <div>  </div> <div> MFR: DAL TILE COLL: KEYSTONES PATT: 1 HEX PINWHEEL COLOR: UPTOWN TAUPE D132 FINISH: MATTE SIZE: 1" X 2" GROUT: CUSTOM 183 CHATEAU </div> </div>	<div> <div>  </div> <div> LOC: ROOF - WATER FOUNTAIN WALL </div> </div>	
<div> <div>  </div> <div> MFR: DAL TILE COLL: KEYSTONES PATT: 1 HEX PINWHEEL COLOR: CYPRESS D452 FINISH: MATTE SIZE: 1" X 2" GROUT: CUSTOM 183 CHATEAU </div> </div>	<div> <div>  </div> <div> LOC: ROOF - WATER FOUNTAIN WALL </div> </div>	
<div> <div>  </div> <div> MFR: TREND COLL: VITREO COLL: HEXAGONAL MOSAIC COLOR: 160 FINISH: MATTE SIZE: 1" X 1" GROUT: CUSTOM 183 CHATEAU FILE: U1914SRA01 </div> </div>	<div> <div>  </div> <div> LOC: ROOF RESTROOMS - NICHE ENTRY WALL NOTE: CUSTOM PATTERN PROVIDED BY MANUFACTURER </div> </div>	
<div> <div>  </div> <div> MFR: TREND COLL: VITREO COLL: HEXAGONAL MOSAIC COLOR: 208 FINISH: MATTE SIZE: 1" X 1" GROUT: CUSTOM 183 CHATEAU FILE: U1914SRA01 </div> </div>	<div> <div>  </div> <div> LOC: ROOF RESTROOMS - NICHE ENTRY WALL NOTE: CUSTOM PATTERN PROVIDED BY MANUFACTURER </div> </div>	
<div> <div>  </div> <div> MFR: TREND COLL: VITREO COLL: HEXAGONAL MOSAIC COLOR: 152 FINISH: MATTE SIZE: 1" X 1" GROUT: CUSTOM 183 CHATEAU FILE: U1914SRA01 </div> </div>	<div> <div>  </div> <div> LOC: ROOF RESTROOMS - NICHE ENTRY WALL NOTE: CUSTOM PATTERN PROVIDED BY MANUFACTURER </div> </div>	
<div> <div>  </div> <div> MFR: LIVING CERAMICS COLL: CAVA PATT: 2.7B COLOR: DARK GREEN SIZE: 3" x 12" GROUT: CUSTOM GROUT SOLUTIONS, 50 NUTMEG </div> </div>	<div> <div>  </div> <div> LOC: ROOF RESTROOMS - WET WALLS </div> </div>	

09 51 00 ACOUSTICAL CEILINGS		
<div><div></div><div>MFR: ARKTURA PROD: VAPOR PATT: CUMULA COLOR: WHITE SIZE: 16"7" X 51'6"</div></div>	<div><div></div><div>LOC: LOBBY - CEILING DROP HEIGHT TO BOTTOM: 11'-0" AFF</div></div>	
<div><div></div><div>MFR: KIREI PROD: ECHOSTAR COLOR: #444 SIZE: 36" X 31" X 5.5"H</div></div>	<div><div></div><div>LOC: MAILROOM - CEILING DROP HEIGHT TO BOTTOM: 9'-0" AFF</div></div>	
<div><div></div><div>MFR: LAMVIN PROD: SWATCH MATCH RECTANGLE SHAPE: CUSTOM-SW7035 COLOR: 5'0"W x 10'0"L x 2"D SIZE: D</div></div>	<div><div></div><div>LOC: ROOF LOUNGE - CEILING DROP HEIGHT TO BOTTOM: 8'-0" AFF</div></div>	
<div><div></div><div>MFR: ARMSTRONG PROD: TECTUM SHAPE CIRLCE COLOR: SW6751, SW6752, SW6757 2" DIA, 3'10", DIA, 1'6" DIA x 2"H SIZE: D</div></div>	<div><div></div><div>LOC: FITNESS - CEILING DROP HEIGHT TO BOTTOM: ? AFF</div></div>	
<div><div></div><div>MFR: LAMVIN PROD: SWATCH MATCH SQUARE COLOR: CUSTOM-SW7016 SIZE: D</div></div>	<div><div></div><div>LOC: CONFERENCE ROOM 1 - OVERALL CEILING</div></div>	
<div><div></div><div>MFR: ARMSTRONG PROD: LYRA 2 (PLANT BASED) GRID: 9/16" TEGULAR SIZE: 24" x 48" COLOR: BLACK</div></div>	<div><div></div><div>LOC: PET SPA - CEILING THROUGHOUT</div></div>	
<div><div></div><div>MFR: LAMVIN PROD: SWATCH MATCH GRID: RECTANGLE SIZE: 2'6"W x 10'0"L x 2"D COLOR: CUSTOM-SW7035</div></div>	<div><div></div><div>LOC: PET SPA - CEILING THROUGHOUT</div></div>	
09 65 00 RESILIENT FLOORING		
<div><div></div><div>MFR: SHAW COLL: NATURAL CHOREOGRAPHY STYLE: SHEAR 0945V COLOR: MYSTIC 45469</div></div>	<div><div></div><div>LOC: PACKAGE OVERFLOW LEASING SUPPORT ROOM</div></div>	
<div><div></div><div>MFR: CAPRI CORK COLL: FITNESS & REC COLOR: CUSTOM - RTC5207</div></div>	<div><div></div><div>LOC: FITNESS</div></div>	
<div><div></div><div>MFR: KAINOLD COLL: HOMELAND PATT: VALENCIA OAK 37663</div></div>	<div><div></div><div>LOC: YOGA</div></div>	
<div><div></div><div>MFR: ARMSTRONG COLL: PREMIUM EXCELON STONETEX STYLE: 52122 COLOR: PEBBLE GRAY</div></div>	<div><div></div><div>LOC: MECHANICAL CLOSETS THROUGHOUT</div></div>	
09 65 13 RESILIENT BASE AND ACCESSORIES		
<div><div></div><div>MFR: TARKETT SERIES: MANDALAY COLOR: W624 GREY HAZE SIZE: 6" MW-XX-H6</div></div>	<div><div></div><div>LOC: LEVEL 1 THROUGHOUT U.N.O.</div></div>	
<div><div></div><div>MFR: ALLSTATE FLOORING SERIES: STRAIGHT RUBBER WALL BASE COLOR: #A09 SIZE: 6"</div></div>	<div><div></div><div>LOC: FITNESS</div></div>	
<div><div></div><div>MFR: ALLSTATE FLOORING SERIES: STRAIGHT RUBBER WALL BASE COLOR: #A18 SIZE: 6"</div></div>	<div><div></div><div>LOC: YOGA</div></div>	
<div><div></div><div>MFR: TARKETT SERIES: MANDALAY COLOR: 00 (UNFINISHED AND READY TO PAINT) SIZE: 6" MW-XX-H6</div></div>	<div><div></div><div>LOC: ROOF - THROUGHOUT, U.N.O. NOTE: PAINT TO MATCH WALLS</div></div>	
09 68 00 CARPETING		
<div><div></div><div>MFR: INTERFACE COLL: HUMAN NATURE (HN820) COLOR: 104234 SHALE TILE: 10" X 39" LAYOUT: HERRINGBONE, ALTERNATING</div></div>	<div><div></div><div>LOC: LEASING OFFICES - GENERAL FLOORING</div></div>	
<div><div></div><div>MFR: INTERFACE COLOR: HUMAN NATURE (HN840) COLOR: 104226 SHALE TILE: 10" X 39" LAYOUT: HERRINGBONE, ALTERNATING</div></div>	<div><div></div><div>LOC: LEASING OFFICES - ACCENT FLOORING</div></div>	
<div><div></div><div>MFR: SHAW STYLE: JONAH COLOR: SMOKE 68500 BROADLOOM TYPE: 12"</div></div>	<div><div></div><div>LOC: ROOF - COWORKING FLOORING, CONFERENCE ROOMS, PHONE BOOTHs</div></div>	
<div><div></div><div>MFR: SHAW STYLE: EMBRACE COLOR: MARRAKECH 01580 TYPE: BROADLOOM 12"</div></div>	<div><div></div><div>LOC: CORRIDORS - GENERAL FLOORING</div></div>	
09 72 00 WALL COVERINGS		
<div><div></div><div>MFR: GLAMORA COLOR: GLX1451A/B PATT: MANIFESTO SCALE: 177 x 118 ITEM: GLX1451A/B</div></div>	<div><div></div><div>LOC: LOBBY - BEHIND CONCIERGE SLATS + ELEVATOR DOOR WALL</div></div>	
<div><div></div><div>MFR: KOROSEAL COLOR: REFLECTION 09 PATT: LE MUSE LEM1 SCALE: 52"W</div></div>	<div><div></div><div>LOC: LOBBY - ACCENT WALL BEYOND COLUMN MAILROOM - NICHE</div></div>	
<div><div></div><div>MFR: GRAND IMAGE COLOR: 1010898 PATT: GODERWIS SCALE: CUSTOM, MEASURE TO FIT</div></div>	<div><div></div><div>LOC: MAILROOM - ACROSS FROM MAILBOXES; STAIR WALL</div></div>	
<div><div></div><div>MFR: DELETED COLOR: PATT: SCALE:</div></div>	<div><div></div><div>LOC:</div></div>	
<div><div></div><div>MFR: DROP IT MODERN COLOR: BLACK + WHITE PATT: FEMME MURAL SUB: PREMIUM MATTE SCALE: 52"W X 10'L</div></div>	<div><div></div><div>LOC: LEVEL 1 RESTROOMS - CEILING & ROOF RESTROOMS</div></div>	
<div><div></div><div>MFR: WOLF GORDON COLOR: CLI 4266 CHALKY PATT: CO-LINEAR SCALE: 52" W ITEM: GOH31717595</div></div>	<div><div></div><div>LOC: FITNESS - WALLS THROUGHOUT, U.N.O.</div></div>	
<div><div></div><div>MFR: GRAND IMAGE COLOR: TBD PATT: TBD SCALE: CUSTOM, MEASURE TO FIT</div></div>	<div><div></div><div>LOC: FITNESS - ACCENT WALL NOTE: TBD UNTIL MARKETING FINALIZED</div></div>	