

NAME: MOMIN ATRUBA MUJEEB

ROLL NO: 18CO07

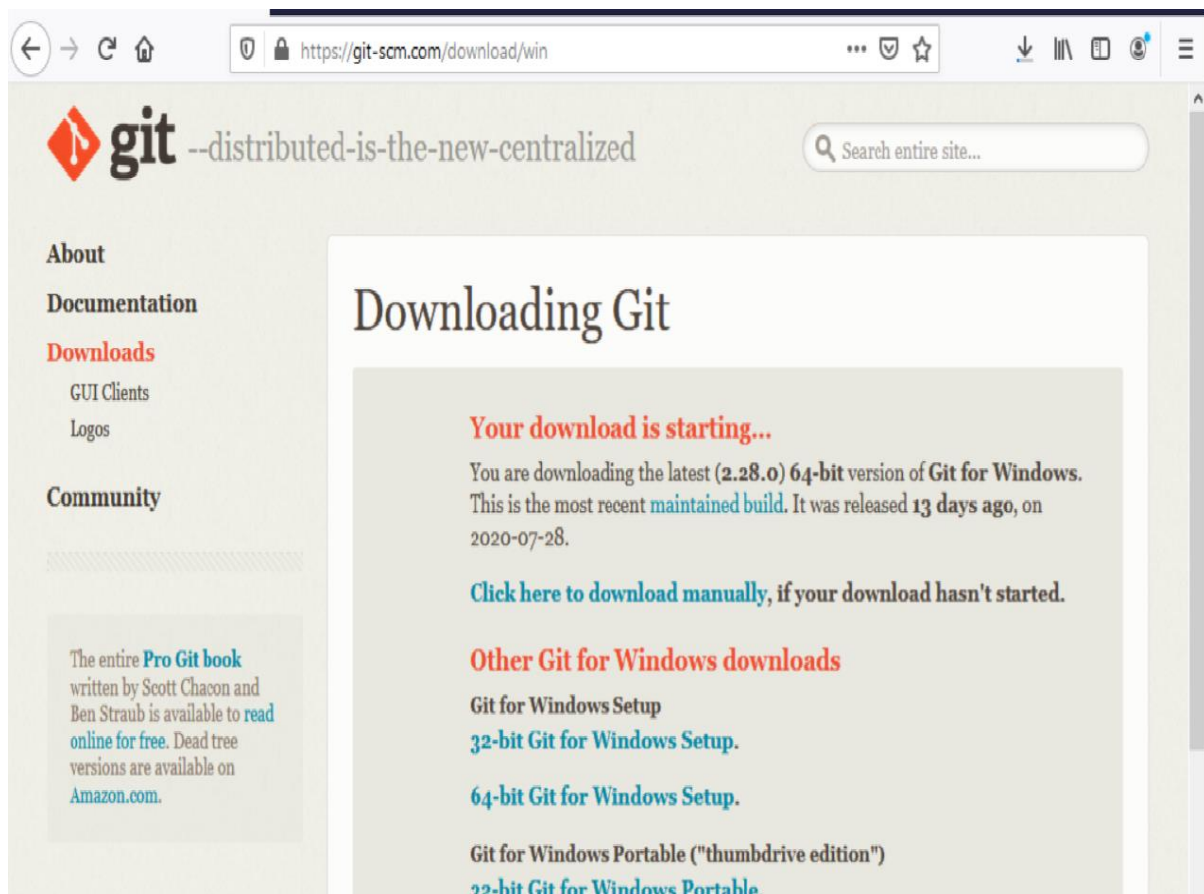
EXP NO: 01

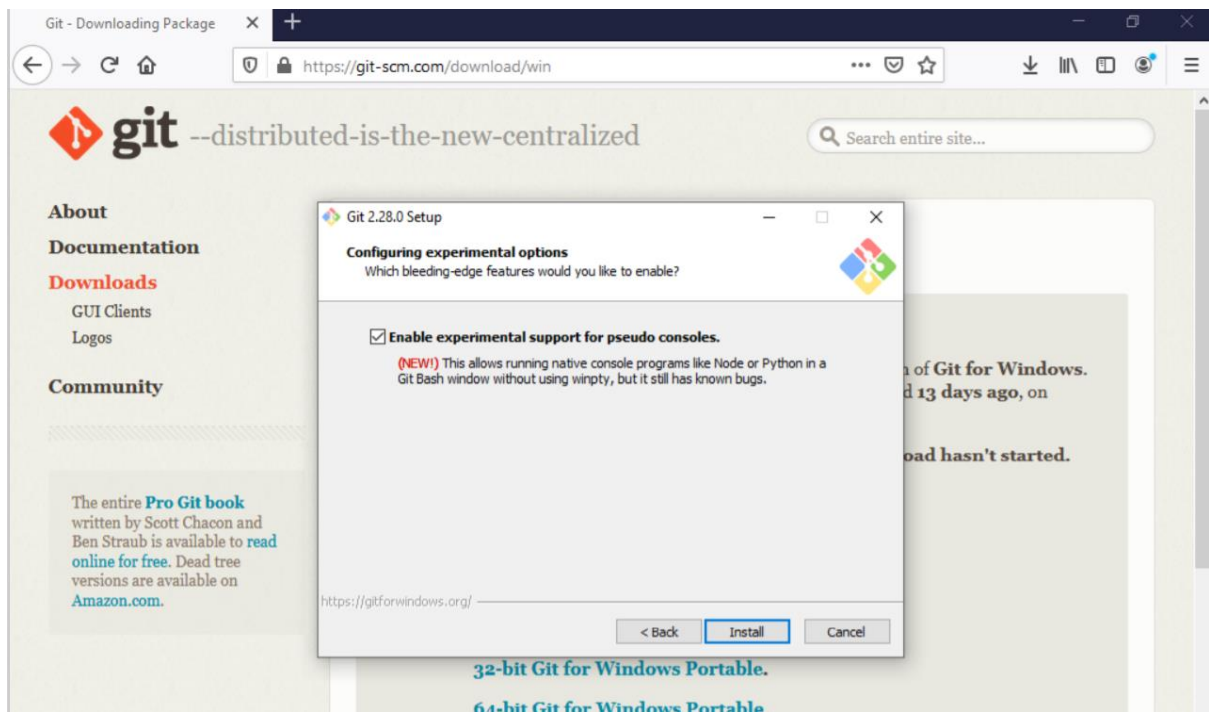
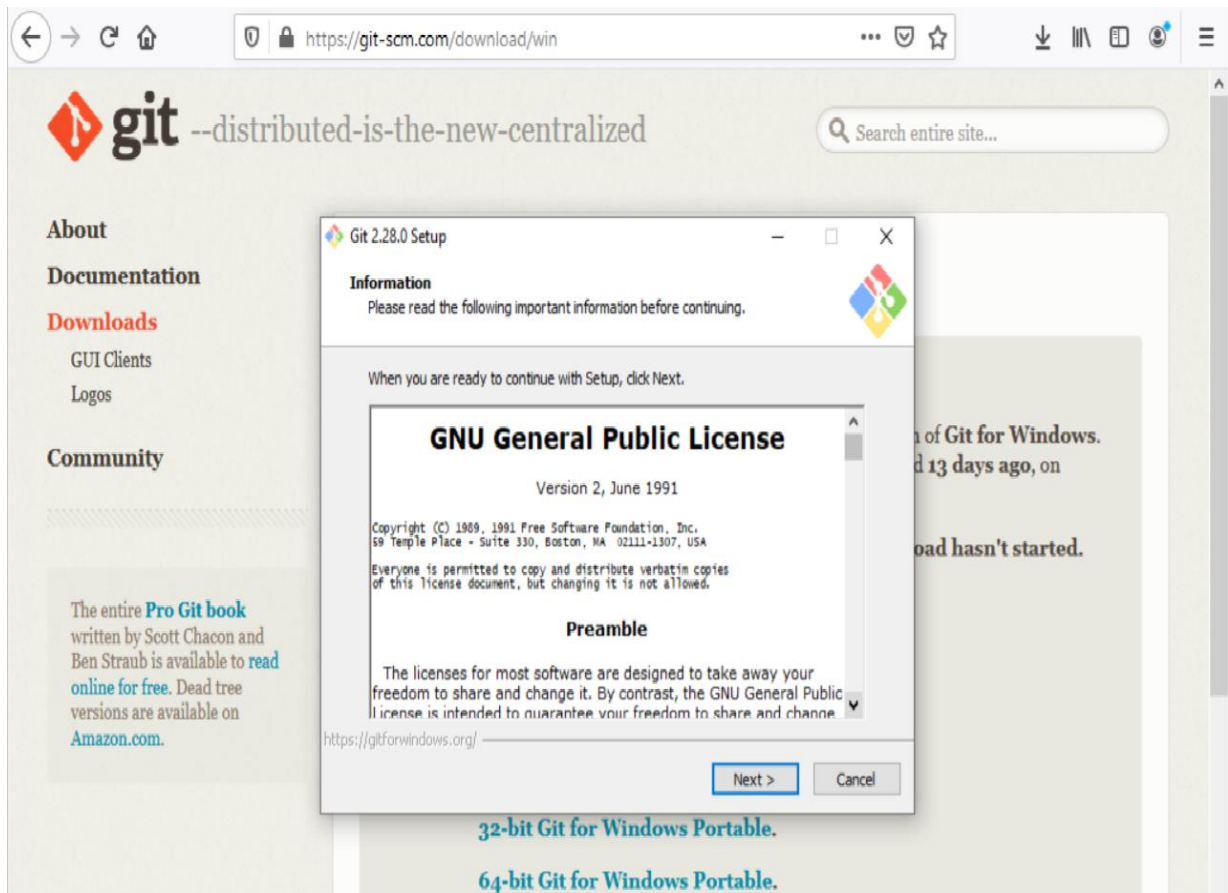
AIM: INSTALLATION & SETTING OF
LAMP/XAMPP/WAMP

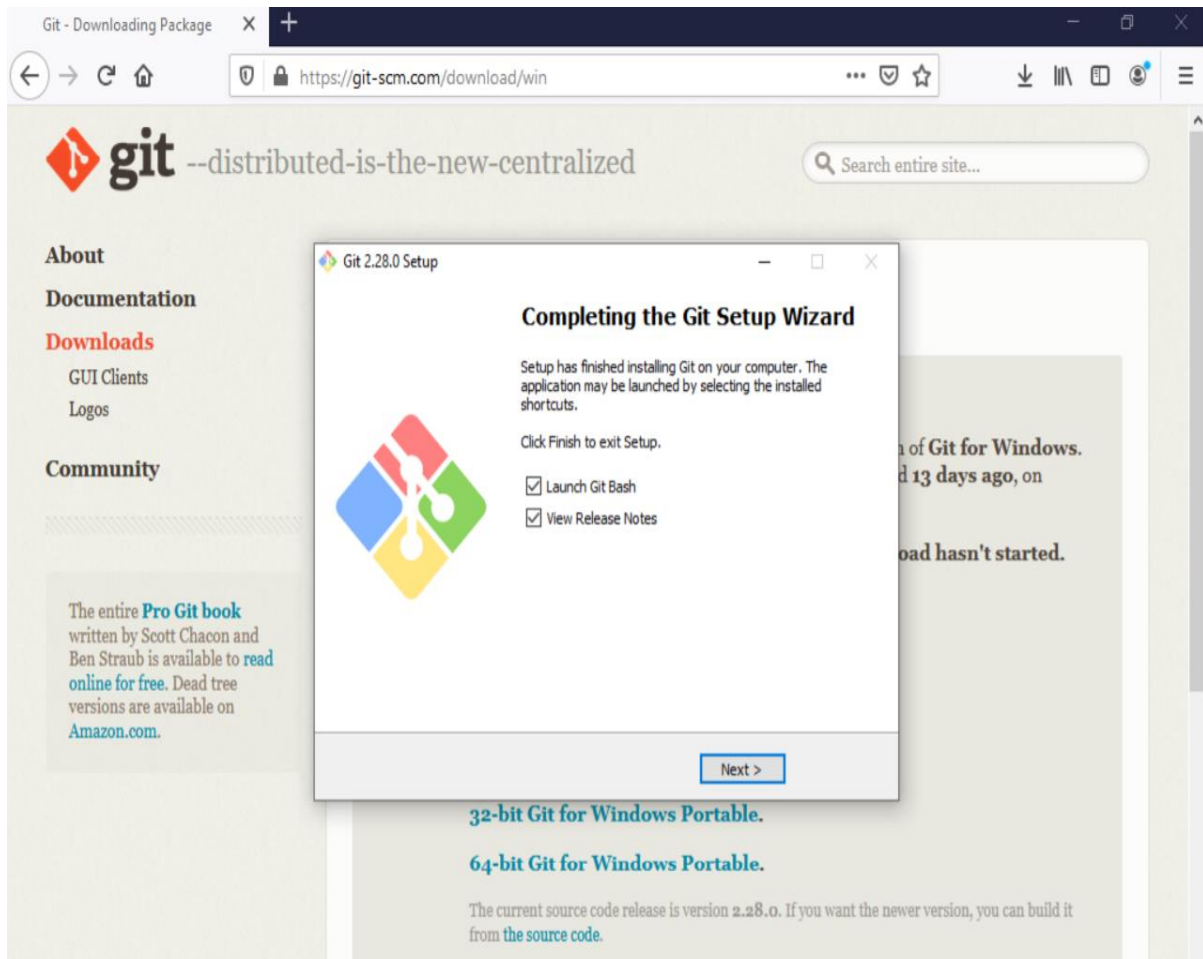
INSTALLATION

STEP 1:

INSTALLATION OF GIT

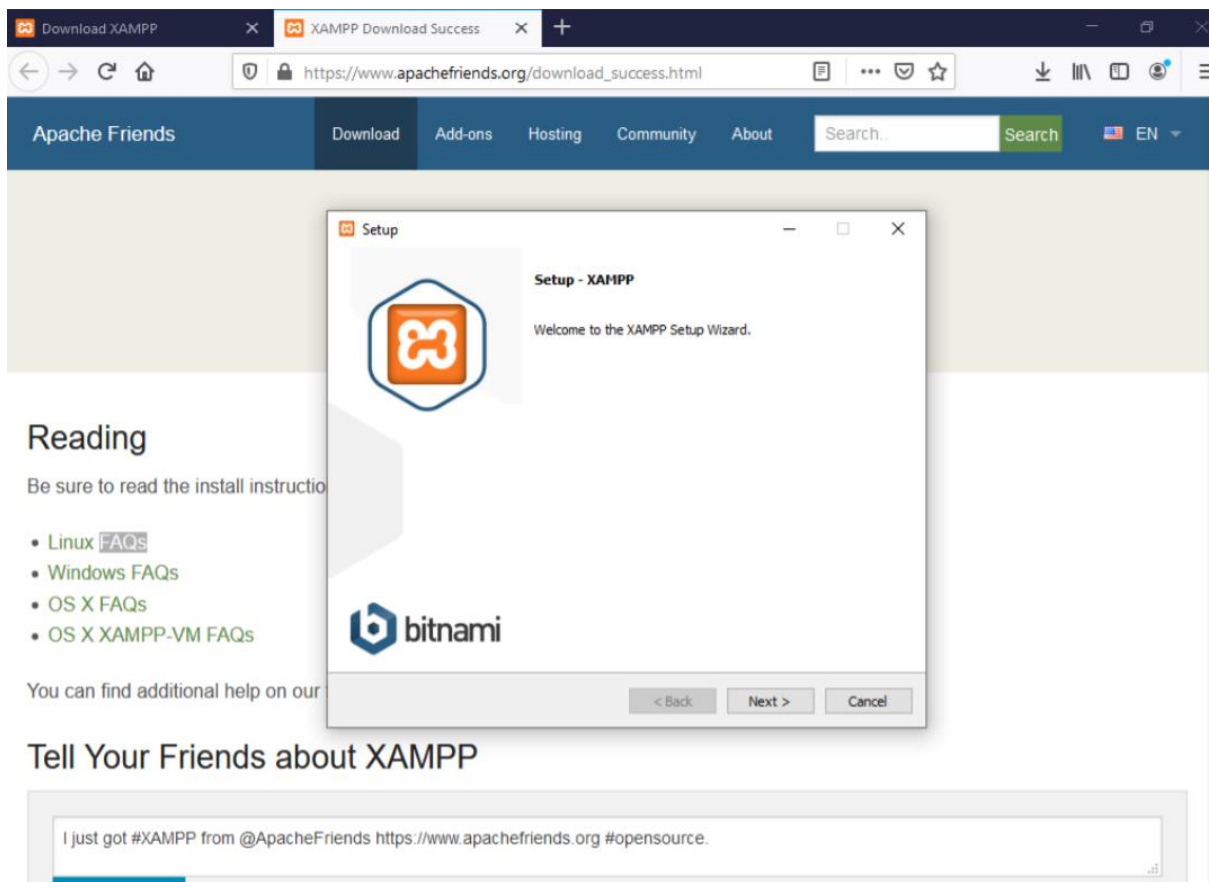






STEP 2:

INSTALLING XAMPP



Download XAMPP

https://www.apachefriends.org/download.html

XAMPP is an easy to install Apache distribution containing MariaDB, PHP, and Perl. Just download and start the installer. It's that easy.

XAMPP for Windows 7.2.32, 7.3.20 & 7.4.8

Version	Checksum	Size
7.2.32 / PHP 7.2.32	What's Included? md5 sha1	Download (64 bit) 154 Mb
7.3.20 / PHP 7.3.20	What's Included? md5 sha1	Download (64 bit) 154 Mb
7.4.8 / PHP 7.4.8	What's Included? md5 sha1	Download (64 bit) 155 Mb

[Requirements](#) [Add-ons](#) [More Downloads »](#)

Windows XP or 2003 are not supported. You can download a compatible version of XAMPP for these platforms [here](#).

XAMPP for Linux 7.2.32, 7.3.20 & 7.4.8

Version	Checksum	Size
7.2.32 / PHP 7.2.32	What's Included? md5 sha1	Download (64 bit) 149 Mb

Download XAMPP

XAMPP Download Success

https://www.apachefriends.org/download_success.html

Apache Friends

Download Add-ons Hosting Community About

Search

EN

Welcome to XAMPP!

XAMPP is an easy to install Apache distribution containing MySQL, PHP and Perl

Installing

Unpacking files

XAMPP Installer

< Back Next > Cancel

Tell Your Friends about XAMPP

I just got #XAMPP from @ApacheFriends https://www.apachefriends.org #opensource.

Download XAMPP

XAMPP Download Success

+

← → ↺ 🏠

🔒 https://www.apachefriends.org/download_success.html

📄 ⋮ 📌 ☆ 📶 📶 📶 📶

Apache Friends

Download Add-ons Hosting Community About

Search.. Search

🇺🇸 EN

XAMPP Control Panel v3.2.4 [Compiled: Jun 5th 2019]

XAMPP Control Panel v3.2.4

Modules

Service	Module	PID(s)	Port(s)	Actions
<input type="checkbox"/>	Apache			Start Admin Config Logs
<input type="checkbox"/>	MySQL			Start Admin Config Logs
<input type="checkbox"/>	FileZilla			Start Admin Config Logs
<input type="checkbox"/>	Mercury			Start Admin Config Logs
<input type="checkbox"/>	Tomcat			Start Admin Config Logs

Config

Netstat

Shell

Explorer

Services

Help

Quit

10:11:04 AM [main] there will be a security dialogue or things will break! So think about running this application with administrator rights!

10:11:04 AM [main] XAMPP Installation Directory: "d:\xampp"

10:11:04 AM [main] Checking for prerequisites

10:11:09 AM [main] All prerequisites found

10:11:09 AM [main] Initializing Modules

10:11:09 AM [main] Starting Check-Timer

10:11:09 AM [main] Control Panel Ready

Readin

Be sure to r

- Linux FA
- Windows
- OS X FA
- OS X XA

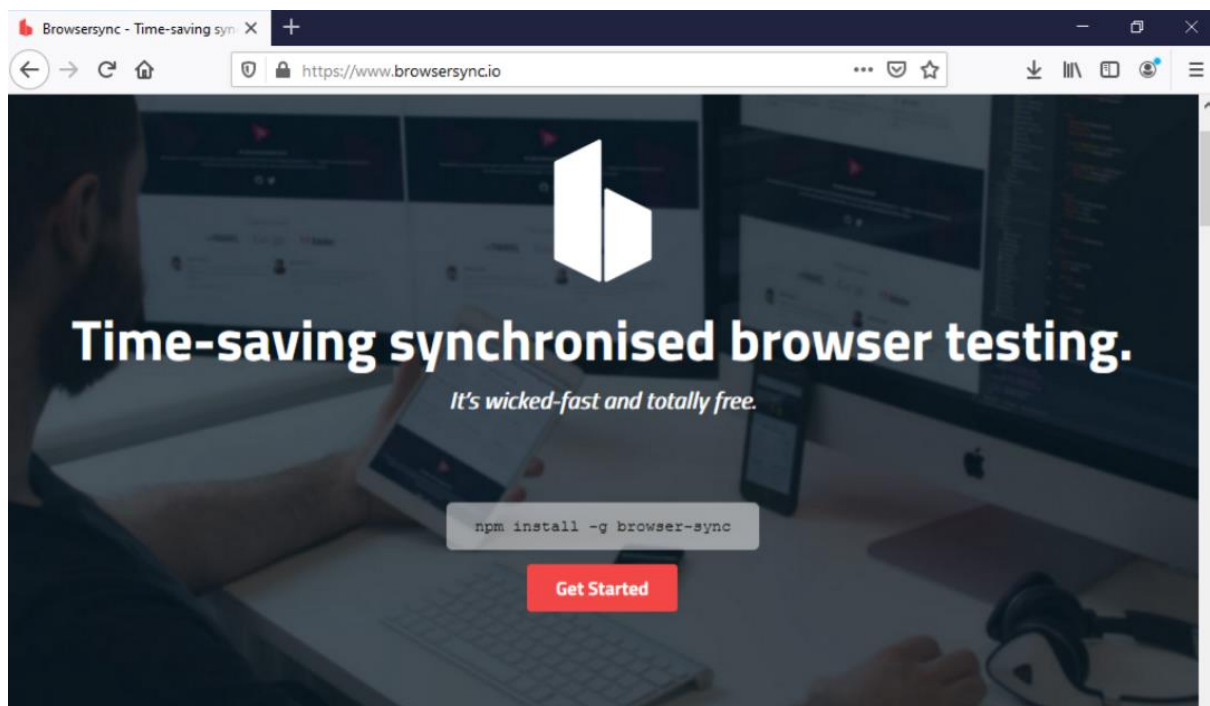
You can find additional help on our [forums](#) or [Stack Overflow](#).

Tell Your Friends about XAMPP

I just got #XAMPP from @ApacheFriends <https://www.apachefriends.org> #opensource.

STEP 3:

BROWSER SYNC




```
MINGW64:/c/xampp/htdocs/MiniProj2020/sites
Atruba@DESKTOP-E501OHR MINGW64 /c/xampp/htdocs/MiniProj2020 (gh-pages)
$ ls
_config.yml index.md sites/
Atruba@DESKTOP-E501OHR MINGW64 /c/xampp/htdocs/MiniProj2020 (gh-pages)
$ cd sites
Atruba@DESKTOP-E501OHR MINGW64 /c/xampp/htdocs/MiniProj2020/sites (gh-pages)
$ ls
Atruba@DESKTOP-E501OHR MINGW64 /c/xampp/htdocs/MiniProj2020/sites (gh-pages)
$ git status
On branch gh-pages
Your branch is up to date with 'origin/gh-pages'.
nothing to commit, working tree clean
Atruba@DESKTOP-E501OHR MINGW64 /c/xampp/htdocs/MiniProj2020/sites (gh-pages)
$ git add .
Atruba@DESKTOP-E501OHR MINGW64 /c/xampp/htdocs/MiniProj2020/sites (gh-pages)
$ ls
Atruba@DESKTOP-E501OHR MINGW64 /c/xampp/htdocs/MiniProj2020/sites (gh-pages)
$ git add.
git: 'add.' is not a git command. See 'git --help'.
The most similar command is
    add
```

```
MINGW64:/c/xampp/htdocs/MiniProj2020/sites
Atruba@DESKTOP-E501OHR MINGW64 /c/xampp/htdocs/MiniProj2020/sites (gh-pages)
$ git add .
Atruba@DESKTOP-E501OHR MINGW64 /c/xampp/htdocs/MiniProj2020/sites (gh-pages)
$ ls
'Exp2(1st_pg).html'
Atruba@DESKTOP-E501OHR MINGW64 /c/xampp/htdocs/MiniProj2020/sites (gh-pages)
$ git status
On branch gh-pages
Your branch is up to date with 'origin/gh-pages'.
Changes to be committed:
  (use "git restore --staged <file>..." to unstage)
    new file:   Exp2(1st_pg).html
Atruba@DESKTOP-E501OHR MINGW64 /c/xampp/htdocs/MiniProj2020/sites (gh-pages)
$ git checkout gh-pages
Already on 'gh-pages'
A   sites/Exp2(1st_pg).html
Your branch is up to date with 'origin/gh-pages'.
Atruba@DESKTOP-E501OHR MINGW64 /c/xampp/htdocs/MiniProj2020/sites (gh-pages)
$ git commit -m"web page with no css"
[gh-pages 34bbcfdf] Web page with no css
1 file changed, 29 insertions(+)
create mode 100644 sites/Exp2(1st_pg).html
```

```
MINGW64:/c:/xampp/htdocs/MiniProj2020/sites
Your branch is up to date with 'origin/gh-pages'.
nothing to commit, working tree clean

Atruba@DESKTOP-E501OHR MINGW64 /c:/xampp/htdocs/MiniProj2020/sites (gh-pages)
$ npm install -g browser-sync
C:\Users\Atruba\AppData\Roaming\npm\browser-sync -> C:\Users\Atruba\AppData\Roaming\npm\node_modules\browser-sync\dist\bin.js
npm WARN optional SKIPPING OPTIONAL DEPENDENCY: fsevents@~2.1.2 (node_modules\browser-sync\node_modules\chokidar\node_modules\fsevents):
npm WARN notsup SKIPPING OPTIONAL DEPENDENCY: Unsupported platform for fsevents@2.1.3: wanted {"os":"darwin","arch":"any"} (current: {"os":"win32","arch":"x64"})

+ browser-sync@2.26.12
updated 1 package in 9.523s

Atruba@DESKTOP-E501OHR MINGW64 /c:/xampp/htdocs/MiniProj2020/sites (gh-pages)
$ browser-sync start --server --directory --files "*"
[Browsersync] Access URLs:
    Local: http://localhost:3000
  External: http://192.168.56.1:3000
    UI: http://localhost:3001
  UI External: http://localhost:3001
[Browsersync] Serving files from: ./
[Browsersync] Watching files...
```

