

HR Analytics Dashboard

2016

2017

2018

2019

Gender Diversity



Strength By Employee Type



Strength By Marital Status



1349

Head Count

36.96

Average Age

9M

Total Salary

6.71K

Average of Salary

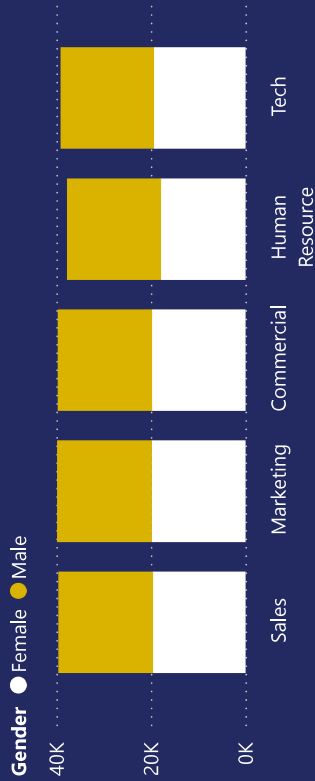
20K

Max salary

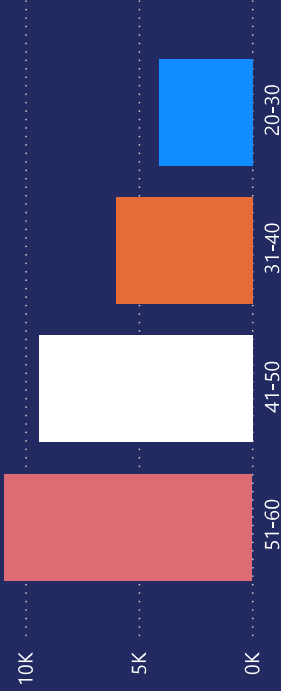
6

Avg Experience

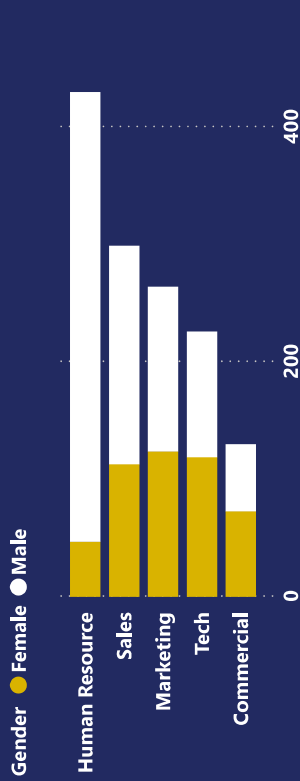
Salary By Department And Gender



Average Salary by Age Group



Head Count by Department and Gender



Head Count by Age Group

