

Credit Card Transaction Report

Revenue

55M

Total Interest

7.84M

Amount

45M

Count

656K

Week_Start_Date

All

Q4

Q3

Q2

Q1

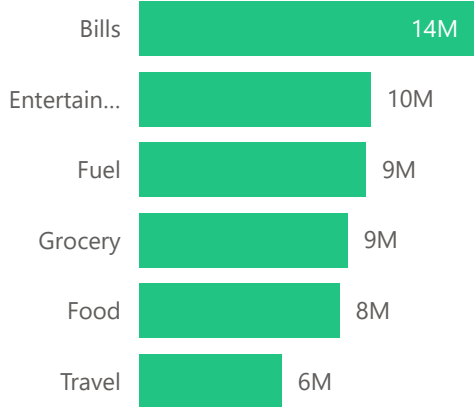
Silver

Blue

Gold

Plati...

Revenue by Expenditure_Type



F

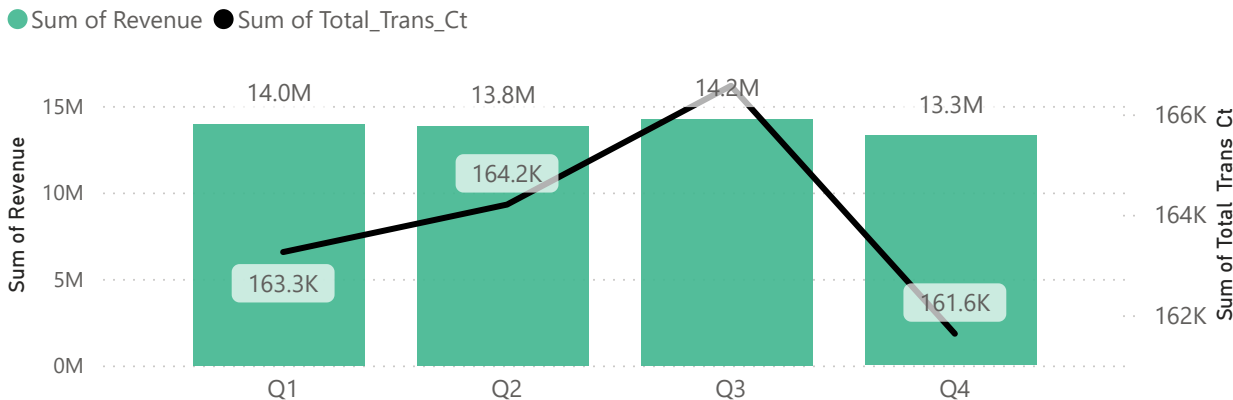
M

Med

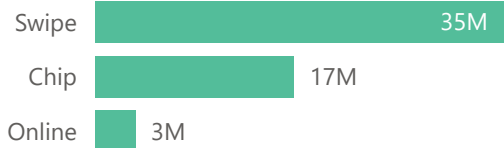
Low

High


QTR Revenue and Sum of Total_Trans_Ct



Revenue by Mode



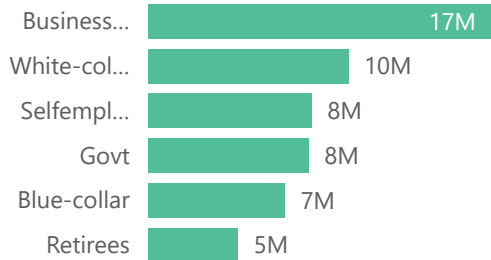
Revenue by Cards Category



Card_Category	Revenue	Total_Trans_Amt	Interest_Earned	Total Income
---------------	---------	-----------------	-----------------	--------------

Blue	46139398	36957875	64,95,887.74	478817411
Gold	2454072	2024078	3,73,784.16	26457162
Platinum	1135608	953314	1,61,629.05	12669620
Silver	5586332	4586746	8,12,081.28	57970246
Total	55315410	44522013	78,43,382.23	575914439

Revenue by Occupation



Revenue by Education

