

# Credit Card Transaction Report

Week\_Start\_Date

All

Silver

Blue

Gold

Platinum

Q4

Q3

Q2

Q1

F

M

Revenue

55.3M

Amount

44.5M

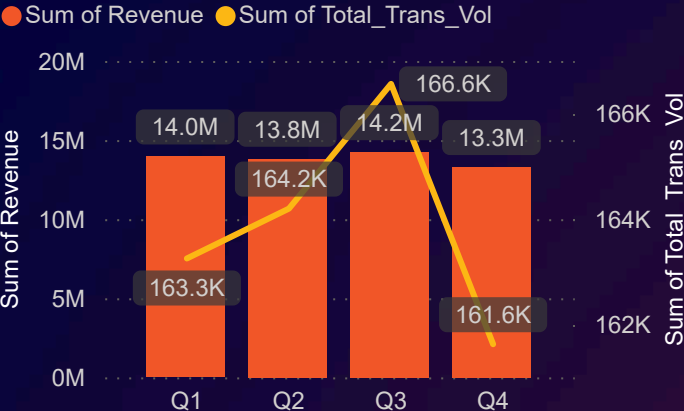
Total Interest

7.8M

Count

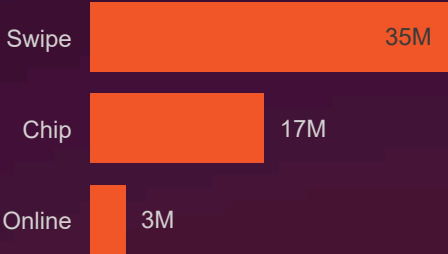
655.7K

Sum of Revenue and Sum of Total\_Trans\_Vol by Qtr



Card_Category	Sum of Revenue	Sum of Total_Trans_Amt	Sum of Interest_Earned
Blue	46139398	36957875	6,495,887.74
Gold	2454072	2024078	373,784.16
Platinum	1135608	953314	161,629.05
Silver	5586332	4586746	812,081.28
Total	55315410	44522013	7,843,382.23

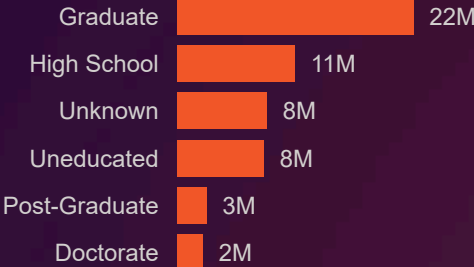
Sum of Revenue by Use Chip



Sum of Revenue by Exp Type



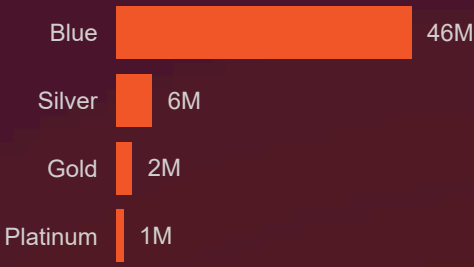
Sum of Revenue by Education\_Level



Sum of Revenue by Customer\_Job



Sum of Revenue by Card\_Category



# Credit Card customer Report

Week\_Start\_Date

All

Silver

Blue

Gold

Platinum

Q4

Q3

Q2

Q1

F

M

Revenue

55M

Income

576M

Total Interest

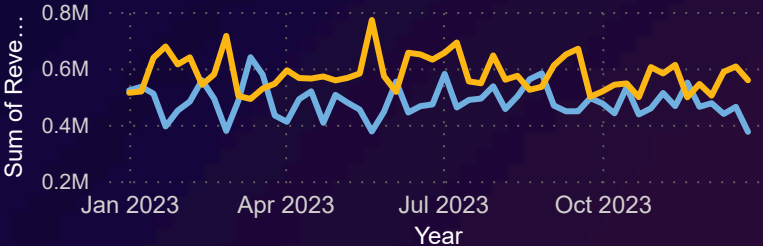
8M

CSS

3.19

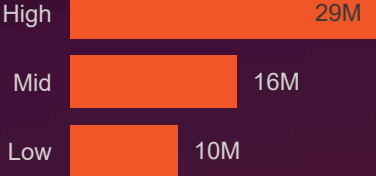
Sum of Revenue by Year, Month, Day and Gender

Gender ● F ● M

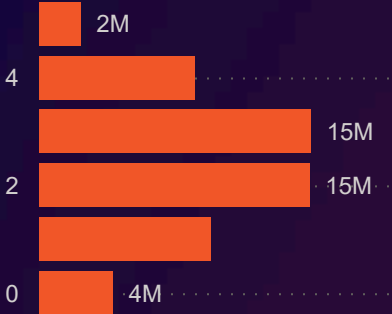


Customer_Job	Sum of Revenue	Sum of Total_Trans_Amt	Sum of Interest_Earned
Blue-collar	6904279	5488838	952,800.57
Businessman	17387832	14285412	2,539,390.31
Govt	8111701	6507875	1,160,016.37
Retirees	4535184	3623120	630,359.24
Total	55315410	44522013	7,843,382.23

Sum of Revenue by IncomeGroup



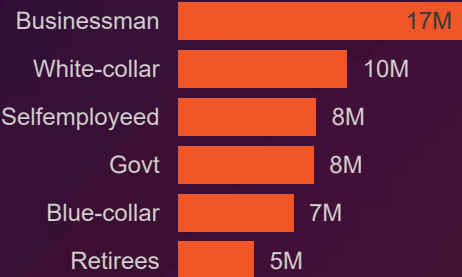
Sum of Revenue by Dependent\_Count



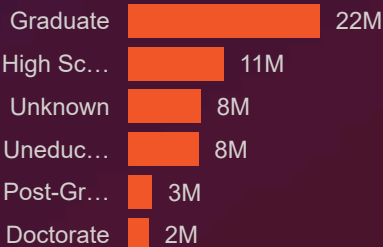
Sum of Revenue by state\_cd



Sum of Revenue by Customer\_Job



Sum of Revenue by Education\_Level



Revenue by Age & Gender

Ge... ● F ● M

