

Ecommerce sales Analysis dashboard

Sales

\$22.97.200.86

YOY

↑ 20.62%

Profit

\$2.86.397.02

YOY

⇒ 14.41%

Quantity

37873

YOY

↑ 27.45%

No of order

9994

YOY

↑ 28.64%

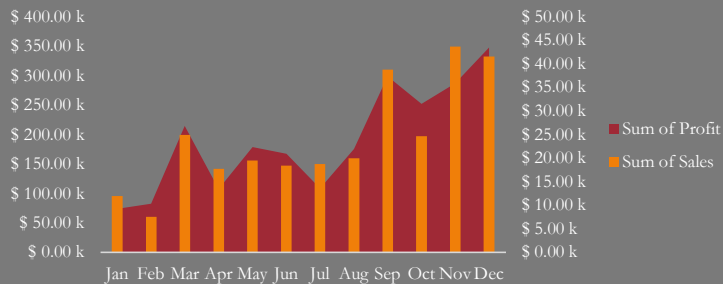
Profit margine

12%

YOY

↓ -5.15%

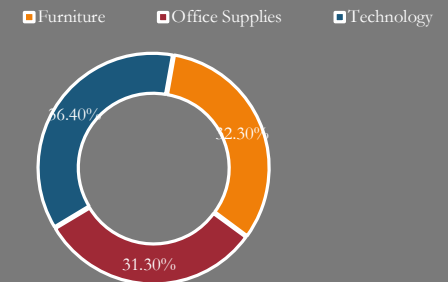
SALES AND PROFIT ANALYSIS



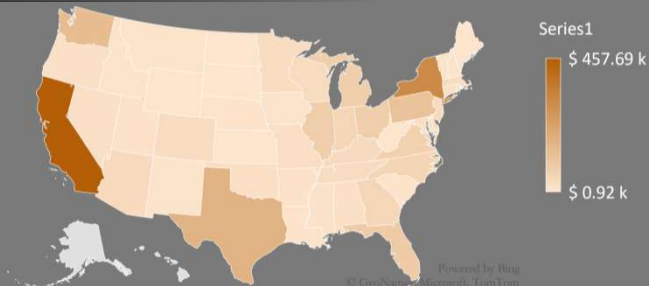
CATEGORY WISE PROFIT



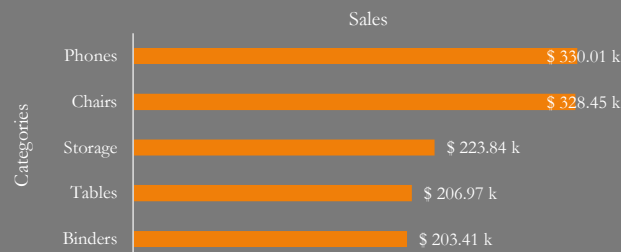
CATEGORY WISE SALES SHARE %



SALES BY STATE



TOP 5 SUBCATEGORIES BY SALES



Filters

Year	Regi...	Seg...
2011	Central	Consumer
2012	East	Corporate
2013	South	Home Off...
2014	West	