

Credit Card Transaction Report

Revenue

55M

Amount

45M

Total Intrest

7.84M

Count

656K

Average of client_num by qtr



week_start_date

All

Average of client_num by gender

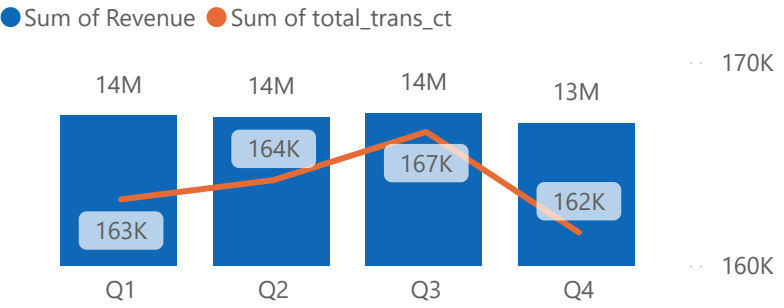


Average of client_num by card_category

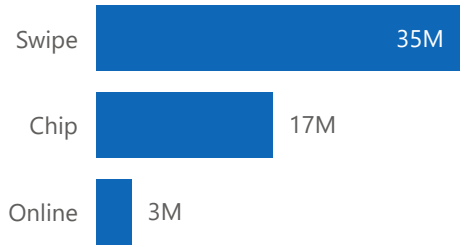


card_category	Sum of Revenue	Sum of total_trans_amt	Sum of interest_earned
Blue	46139398	36957875	6,495,887.74
Silver	5586332	4586746	812,081.28
Gold	2454072	2024078	373,784.16
Platinum	1135608	953314	161,629.05
Total	55315410	44522013	7,843,382.23

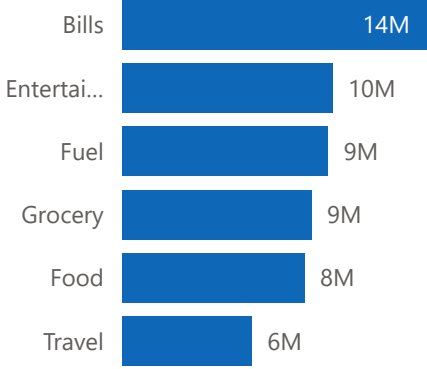
QTR Revenue and total trans count



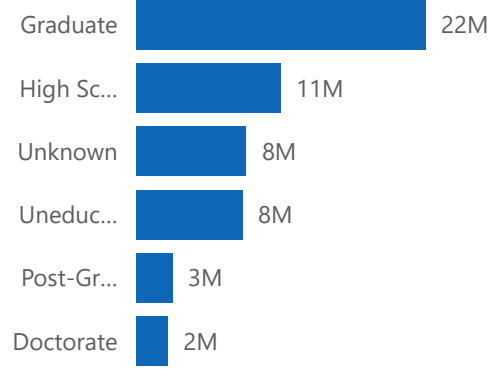
Revenue by Expenditure type



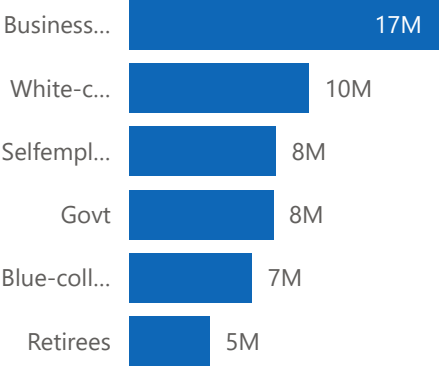
Revenue by Expenditure type



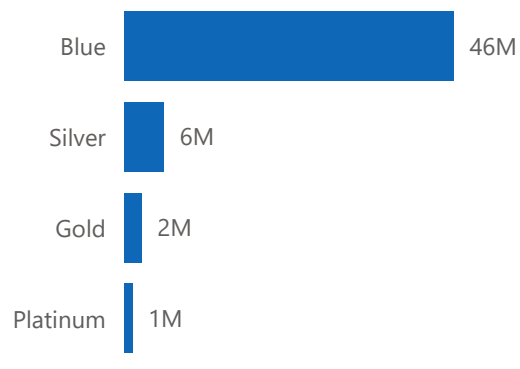
Revenue by Expenditure type



Revenue by Expenditure type



Revenue by Expenditure type



Credit Card Transaction Report

week_start_date

All

M

F

30M

25M

Revenue

55M

Income

576M

Intrest

7.84M

Customer
Satisfaction

3.19

Average of client_num by card_category

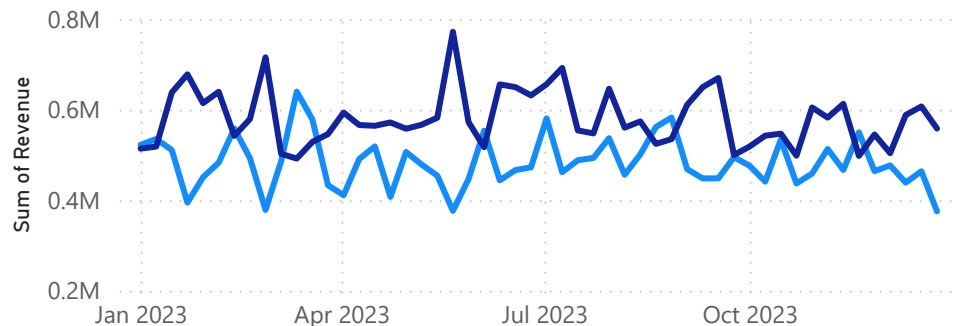
Silver

Blue

Gold

Platinum

Sum of Revenue by Year, Month, Day and gender



customer_job	Sum of Revenue	Sum of income	Sum of interest_earned
Blue-collar	6904279	72262158	952,800.57
Businessman	17387832	186959919	2,539,390.31
Govt	8111701	88773989	1,160,016.37
Retirees	4535184	48675030	630,359.24
Selfemployeed	8261758	75313288	1,119,741.81
White-collar	10114656	103930055	1,441,073.93
Total	55315410	575914439	7,843,382.23

Income Group

Unknown

29M

Med

16M

Low

10M

Age Group

20-30

30-40

40-50

50-60

60+

4M

5M

11M

14M

9M

10M

Eduaction Level

Graduate

22M

High Sc...

11M

Unknown

8M

Uneduca...

8M

Post-Gra...

3M

Doctorate

2M

Dependent Count

2.3M

4

8.7M

2

15.3M

0

9.6M

4.1M